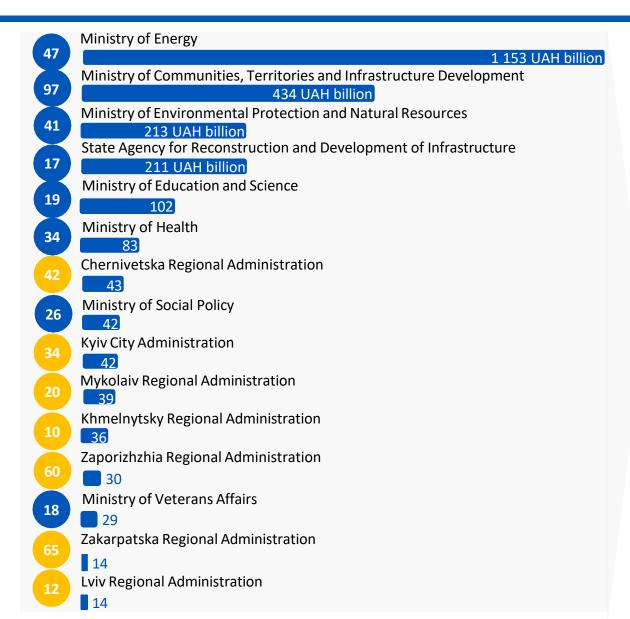
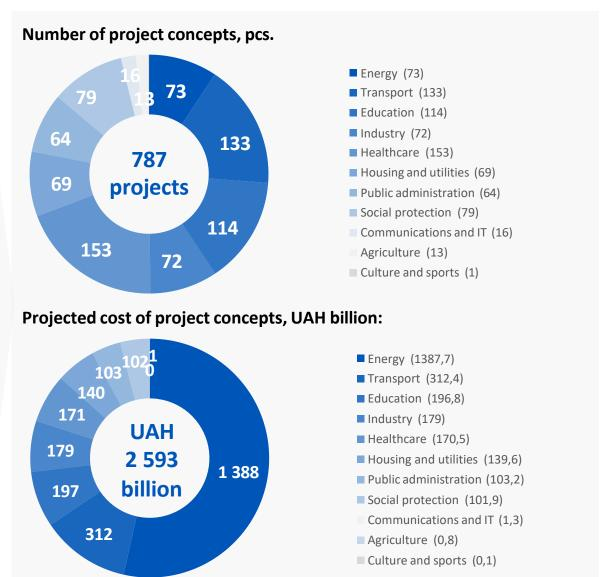


## Single Project Pipeline for Public Investment (SPP)

#### 787 project concepts from 44 applicants were evaluated







#### General characteristics of the Single Project Pipeline



44 applicants

**787** project concepts

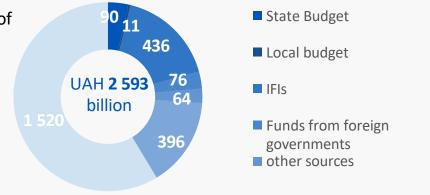
UAH 2 593 billion total cost

**UAH** billion

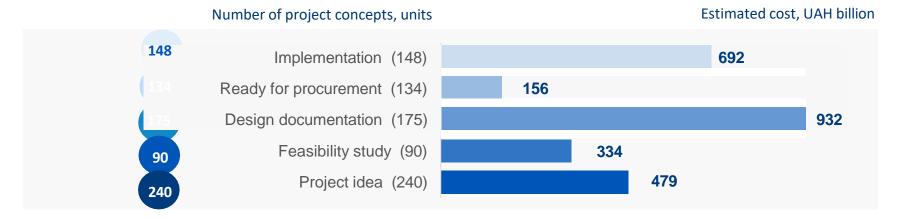
#### In terms of funding sources proposed by the key spending units::

53 projects require funding from the State Budget of Ukraine

- **44** from local budgets
- **53** IFI funding
- **16** foreign government funding
- **97** through co-financing mechanisms and others
- for **524** the source of funding for the projects has not been determined



#### By stage of implementation:





#### Portfolio breakdown by sector



млрд грн

|    | Sphere                | Number of concepts | Total cost* | Actually<br>funded* | Declared need<br>for 2025* |
|----|-----------------------|--------------------|-------------|---------------------|----------------------------|
| 1  | Energy                | 73                 | 1 387,6     | 88,8                | 306,5                      |
| 2  | Transport             | 133                | 312,3       | 9,1                 | 86,8                       |
| 3  | Education             | 114                | 196,7       | 7,1                 | 93,1                       |
| 4  | Industry              | 72                 | 179,0       | 19,6                | 58,8                       |
| 5  | Healthcare            | 153                | 170,5       | 16,7                | 93,9                       |
| 6  | Housing and utilities | 69                 | 139,5       | 6,5                 | 61,6                       |
| 7  | Public administration | 64                 | 103,2       | 23,8                | 34,3                       |
| 8  | Social protection     | 79                 | 101,8       | 5,4                 | 58,9                       |
| 9  | Communications and IT | 16                 | 1,3         | 0,0                 | 1,1                        |
| 10 | Agriculture           | 13                 | 0,8         | 0,0                 | 0,8                        |
| 11 | Culture and sports    | 1                  | 0,0         | 0,0                 | 0,0                        |
|    | Total                 | 787                | 2 592,7     | 177,0               | 795,8                      |

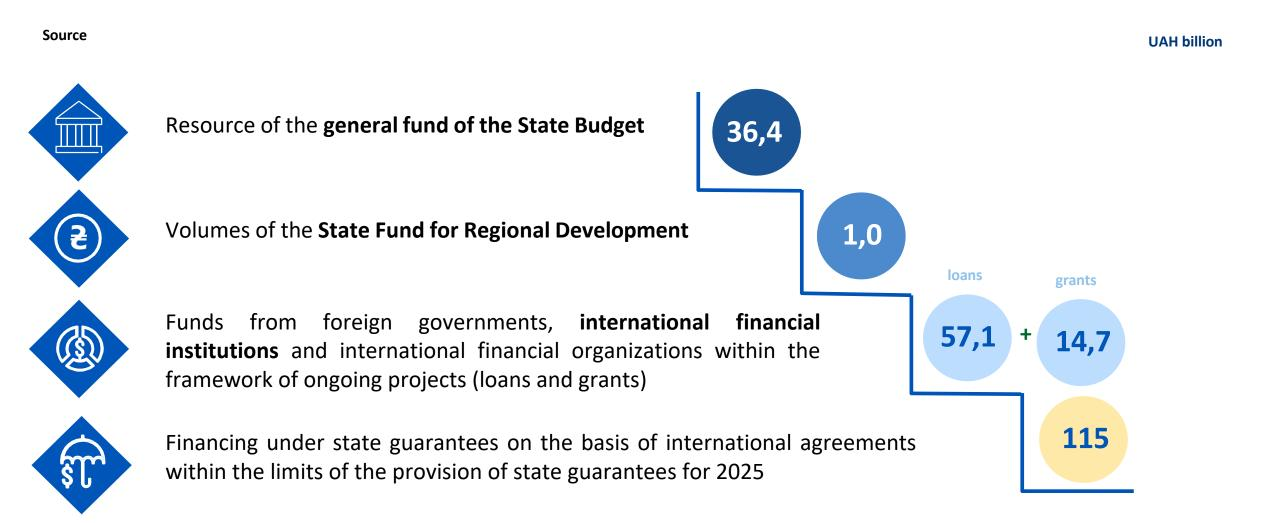
• according to the information that was reflected in the concepts



# Allocation of the State Budget resources for 2025 within the framework of public investment projects PIM

### The total resource of the State Budget for financing public investment projects in 2025 – **109,2 + 115 billion UAH**







#### Selection of projects for 2025 budget





For 2025, in **586** concepts, the source of funding was not determined or was determined as the State Budget of Ukraine for a total amount of **UAH 688 billion** 



The selection of concepts for financing from the State Budget of Ukraine for 2025 was carried out based on the results of the project screening, taking into account:

- strategic expediency and compliance with the Government's priorities
- maturity of the project and the need to complete already started projects
- safety factor regarding the implementation of projects
- availability of a suitable source of financing



Based on the results of the screening and prioritization, 92 concepts were selected and proposed for financing, including:

79 from the general fund of the State Budget

13 concepts for the provision of state guarantees on the basis of international agreements, which are provided for the entire term of the agreement



## Proposals for the allocation of the total resource of the State Budget for 2025



The need for financing from the State Budget of Ukraine:

**79** projects

UAH 175,4 billion
The declared need for 2025

UAH 108,3 billion

2025 funding proposal

**62%** % of needs in

% of needs in 2025

The need for provision of state guarantees based on international agreements:

13 projects

UAH 115 billion The declared need

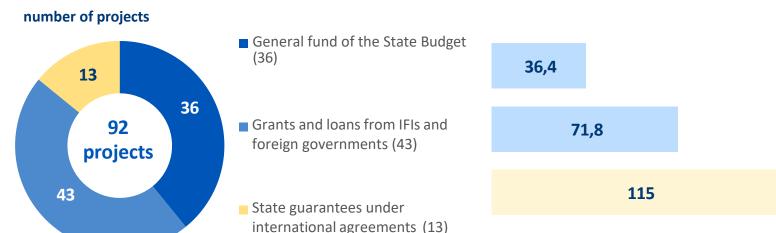
UAH 115 billion

Proposal for the provision of state guarantees

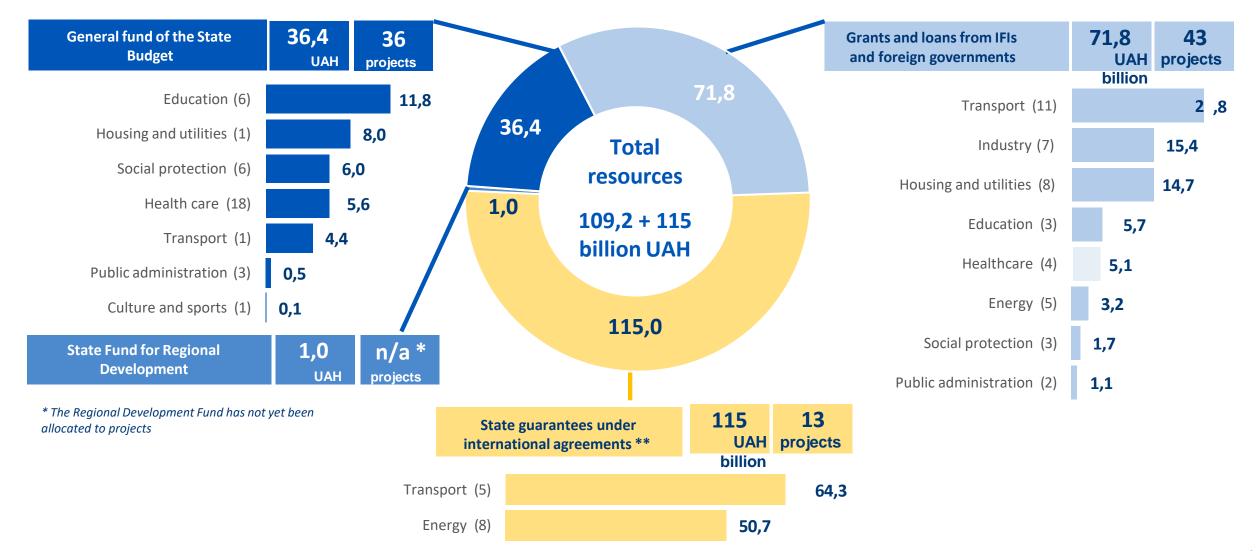
100% % of need

#### **Proposals for the distribution of funding:**

**UAH** billion



## Proposals for the allocation of the total resource of the State Budget in terms of sources and areas for 2025



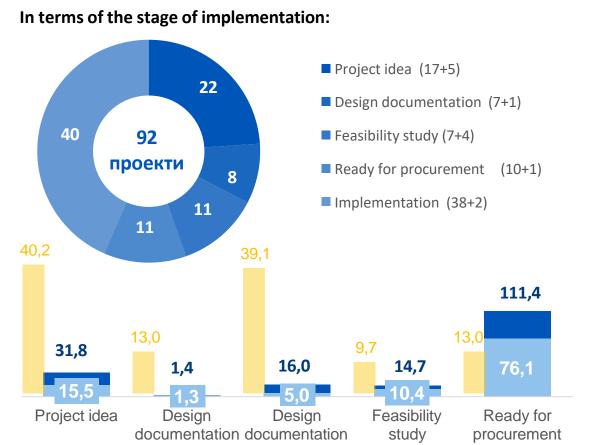
<sup>\*\*</sup> The volume of the resource considers the specifics of the use of state guarantees

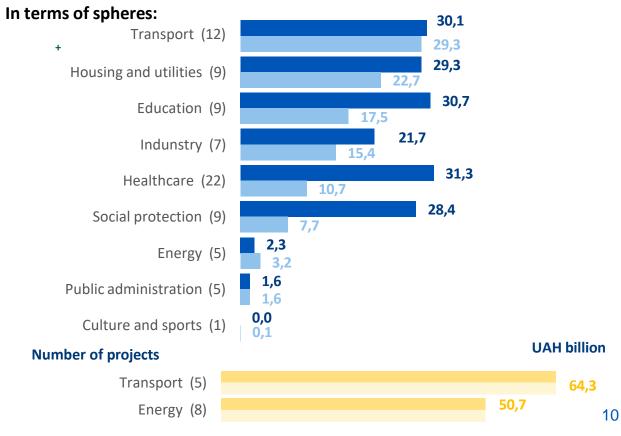
## Proposals for financing projects from State Budget and under state guarantees for 2025













## Proposals for financing from the State Budget and under state guarantees for 2025



#### **Proposals regarding the distribution of funding from the state budget:**

**UAH billion** 

|   | Sphere                | Number of concepts | Total cost*   | Actually<br>funded* | Declared need for 2025* | Proposal for the allocation of funding |
|---|-----------------------|--------------------|---------------|---------------------|-------------------------|--|
| 1 | Transport             | 12                 | 94,4          | 4,9                 | 30,1                    | 29,3                                   |
| 2 | Housing and utilities | 9                  | 52,0          | 5,8                 | 29,3                    | 22,7                                   |
| 3 | Education             | 9                  | 90,0          | 6,2                 | 30,7                    | 17,5                                   |
| 4 | Industry              | 7                  | 75,0          | 19,1                | 21,7                    | 15,4                                   |
| 5 | Healthcare            | 22                 | 76,8          | 14,4                | 31,3                    | 10,7                                   |
| 6 | Social protection     | 9                  | 57 <i>,</i> 6 | 4,8                 | 28,4                    | 7,7                                    |
| 7 | Energy                | 5                  | 27,3          | 10,8                | 2,3                     | 3,2                                    |
| 8 | Public administration | 5                  | 7,7           | 0,3                 | 1,6                     | 1,6                                    |
| 9 | Culture and sports    | 1                  | 0,0           | 0,0                 |                         | 0,1                                    |
|   | Разом                 | 79                 | 480,8         | 66,3                | 175,4                   | 108,3                                  |

#### Proposals for the provision of state guarantees based on international agreements:

**UAH billion** 

|   | Sphere    | Number of concepts | Total cost* | Actually funded* | Declared need for 2025 | Proposed guarantee** |
|---|-----------|--------------------|-------------|------------------|------------------------|----------------------|
| 1 | Transport | 5                  | 69,9        | 0,0              | 12,9                   | 64,3                 |
| 2 | Energy    | 8                  | 60,8        | 0,2              | 25,5                   | 50,7                 |
|   | Total     | 13                 | 130,8       | 0,2              | 38,4                   | 115,0                |

<sup>•</sup> according to the information that was reflected in the concepts

<sup>\*\*</sup> the decision on the provision of state guarantees is made for the entire period and for the total amount of the agreement



Thank you for your attention!

