PRIVATIZATION - 100% SALE OF UMCC AT THE AUCTION
#1 IN EUROPE AND TOP-10 GLOBAL MINERS OF TITANIUM AND ZIRCONIUM ORES

UNITED MINING AND CHEMICAL COMPANY





Disclaimer

This document is prepared for information purposes only.

The information contained in this document is not guaranteed as being accurate and does not purport to be a complete statement or summary of the available data.

In particular, the Advisor and UMCC (the Company) assume no responsibility or liability of any kind, as to the accuracy or completeness of any information and opinions, or as to the achievement or reasonableness of any future projections, forecasts, estimates or statements as to prospects or future performance contained in the document.

This document does not contain or purport to contain all required information that might be needed for a prospective purchaser to evaluate or valuate the Company in respect of the Project. You should rely solely on your own evaluation or valuation of the Company based on your own independent clarification, verification or investigation of the information needed to make an investment decision in respect of the Project.

Under no circumstances should any director, officer, or employee of the Company, or any affiliates of the Company be contacted regarding the Project or this document. Please contact the advisor at the details outlined in this document.

By receiving this document, recipients agree to be bound by the terms of conditions set out above.

The Advisor - BDO Corporate Finance (Ukraine) is appointed by the Cabinet of Ministers of Ukraine as the Advisor of the State Property Fund of Ukraine (SPFU) on preparation for privatization and sale of 100% share capital of the Company.

BDO Corporate Finance (Ukraine) team is ready to answer any questions and discuss the Project's details.

Sincerely,

Vitaliy Strukov

Managing Partner

M.: +38 (050) 410-50-04 E-mail: vstrukov@bdo.ua **Alexander Nesteruk**

Director

M.: +38 (067) 408-38-42 E-mail: <u>anesteruk@bdo.ua</u>



Preparation and Auction Indicative Timetable

| # | Date | Preparation for the Auction and indicative key dates and deadlines |
|---|---------------------|---|
| 1 | Currently | The preparation process for privatization is in progress - pre-final stage can be completed in March 2024. |
| 2 | March-April 2024 | It is expected that the auction commission headed by the SPFU approves the terms of UMCC privatization and the sale of 100% of UMCC at the auction. The terms will include the starting price for the auction and the date of the auction, and finally to be approved by Cabinet of Ministers of Ukraine. It is expected that the action date to be approved as 60-90 days from the date of the announcement. |
| 3 | April 2024 | After approvals of the terms the SPFU is obliged to publish the announcement of the auction date and terms. It is expected that the action date to be approved as 60 or 90 days from the date of the announcement. |
| 4 | July 2024 | The auction can be conducted. It is expected that SPFU will arrange the auction of selling Demurinsky MPP on the same day with the sale of UMCC. Demurinsky MPP mines Vovchanske ilmenite-rutile-zircon deposit, that can assure UMCC with additional resources. |



Global Advantages

Ukraine is the largest miner of ilmenite and the only miner of rutile and zircon in Europe. Ukraine has significant logistical advantages - delivery to European consumers up to 3 days, compared to up to 30 days from Asia, Australia, Africa or North America.

UMCC share of global market in 2020*:

Ilmenite - 2.3% Rutile - 6.2% Zircon - 1.4%

UMCC is #1 in Europe and TOP-10 global miners of titanium and zirconium ores

Main global consumers of titanium ores:

Europe INEOS

Venator

Evonik Industries

Precheza

Grupa Azoty

North America

Chemours

Kronos

Tronox

Asia

Lomon Billions

Tayca Corporation

Toho Titanium

Osaka Titanium

Ishihara Sangyo Kaisha





Key Figures

UMCC is the largest miner of ilmenite rutile and zircon in Europe. 2021: Net Revenue \$168m, EBITDA adj \$36m (21.4% margin) and Net Income adj \$21m (margin 12.5%). 2023: Net Revenue \$53.2m, EBITDA -\$2.5m (-5%).

The Company:

United Mining and Chemical Company (UMCC) is the largest miner of titanium and zirconium ores in Europe.

The operations are divided between two subsidiaries: Vilnohirsk Mining and Metallurgical Plant (VMMP) and Irshansk Mining and Processing Plant (IMPP).

Main products. Concentrates:

■ Ilmenite. TiO₂ content: sulfate: 54-58%, chloride: 63%

Rutile. TiO₂ content: 94-96%
Zircon. ZrO₂ content: 65-66%

Special mining permits:

IMPP: expires on 11.02.2035VMMP: expires on 20.02.2043

Reserves as of 01.01.2024:

Ilmenite 3,857k t

Rutile 194k t

Zircon 96k t

Annual sales of concentrates in pre-war periods:

Ilmenite 300+k t

Rutile ~40k t

Zircon ~20k t

Export is about 90% of Net Revenue

Personnel as of 01.01.2024:

5.7k stuff employees

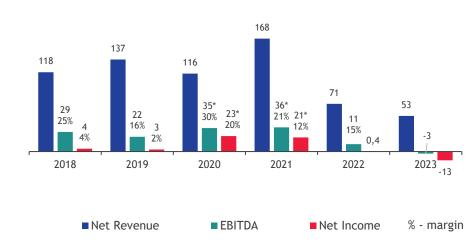
4.3k actual employees

| Financials | 2021 | 2022 | 2023 | |
|---------------|---------|--------|--------|--|
| Net Revenue | \$168 m | \$71 m | \$53 m | |
| EBITDA | \$36 m* | \$11 m | -\$3 m | |
| EBITDA margin | 21% | 15% | -5% | |

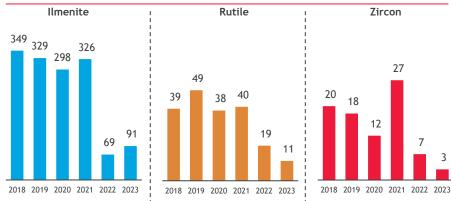
Source: UMCC

Note: *Adjusted EBITDA, adjusted Net Income

Key financials, \$ m



Sales of concentrates, k t

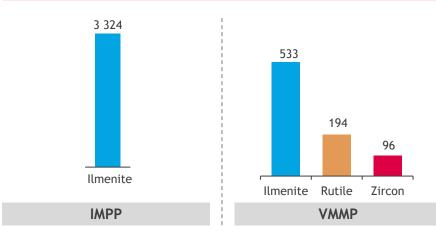




Reserves and key operational indicators

Reserves: ilmenite 3,857k t, rutile 194k t, zircon 96k t

Reserves, 01.01.2024, k t

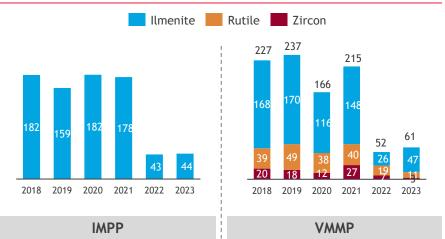


Reserves, k t

Resources, k t

| Product | IMPP | VMPP | Total | Product | IMPP | VMPP | Total |
|----------|-------|------|-------|----------|-------|-------|-------|
| Ilmenite | 3,324 | 533 | 3,857 | Ilmenite | 5,841 | 4,008 | 9,849 |
| Rutile | - | 194 | 194 | Rutile | - | 1,326 | 1,326 |
| Zircon | - | 96 | 96 | Zircon | - | 540 | 540 |

Sales of concentrates, k t



Increase of resources

- In August 2021 UMCC obtained a special permit for the geological exploration of Selishchansky site with estimated reserves of 2.3m t of ilmenite. The reserves are expected to additionally ensure the operation of IMPP for 15 years.
- Possible increase of resources at VMMP subsidiary at the expense of obtaining new special mining permits - link
- To increase resources of UMCC, the SPFU plans to sell at the auction Demurinsky Mining and Processing Plant, which extracts ore from the Vovchanske deposit.
- The resources of Demurinsky Mining and Processing Plant are estimated at 1,885kt of ilmenite, 628kt of rutile, 126kt of zircon.



Investment Highlights

UMCC produces over 350k t of the highest quality titanium ore concentrates and exports its products to 35 countries

HIGH QUALITY AND SIGNIFICANT ORE RESERVES

EXPORT-ORIENTED COMPANY

2

MODERN AND TRANSPARENT COMPANY

3

EUROPEAN MARKET LEADER

4

ADVANTAGEOUS GEOGRAPHYCAL LOCATION

5

- Ilmenite concentrate:
 - Ilmenite content 95%
 - TiO2 content:
 - sulfate: 54-58%
 - chloride: 63-66%
- Rutile concentrate:
 - Rutile content 92-97%
 - TiO2 content: 94-96%
- Zirconium concentrate:
 - Zircon content 98-99%
 - ZrO2 content: 65-66%
- Reserves amounts to:
 - Ilmenite: 3,857k t
 - Rutile: 194k t
 - Zircon: 96k t
- Resources amounts to:
 - Ilmenite: 9,849k t
 - Rutile: 1,326k t
 - Zircon: 540k t
- For detailed information on mineral reserves, please write to privatization@spfu.gov.ua. The link to enter the virtual data room with the document repository will be sent to your email

The company exports 88% of its products to 35 countries

- Consumers include:
 - Chemours International
 - Venator Materials
 - **ESAB**
 - Zaporozhye Titanium & Magnesium Combine
 - Lincoln Electric

⇔ PRECHEZA











Each year, the Company is audited in accordance with IFRS standards: KPMG (2016), Kreston (2020), Baker Tilly (2017-2019, 2021-2022)

- Sales amount to over 350k tones of industrial mineral concentrates per year
- The equipment of the TOP world companies is used in production:

WARMAN®









SHANTUI WEIR

- The Company's production facilities operate 24 hours a day
- The Company has 4.3k employees

- Absolute leader on Ukrainian market
- Largest miner of titanium and zirconium ores in Europe
- Market Share (2020):
 - Ilmenite: 38% (Ukraine) 2.3% (World)
 - Rutile: 90% (Ukraine) 6.2% (World)
 - Zircon: 95% (Ukraine) 1.4% (World)

- The geographical location makes it possible to deliver products to European consumers faster than competitors:
 - Delivery by trucks to European countries takes ~3 days
 - For example delivery by competitors from Australia to Europe takes approximately 30 days
- All European electrode manufacturing plants use UMCC products due to the ability to deliver products in small shipments



Production facilities

Production facilities include leading combines for the production and processing of titanium ores. The location allows fast delivery of products to the EU and CIS countries.

The Company

UMCC is a leading company in the production of ilmenite, rutile and zirconium concentrates in Ukraine and Europe

Production facilities:

- 1. VMMP:
- Specializes in the mining and processing of titanium ores. Main products: ilmenite (chloride), rutile and zirconium concentrates
- Special mining permit expires on 20.02.2043
- Production facilities: one ore-processing plant Capacity: 5.5m m³ per annum
- Personnel: 3.9k stuff employees; 2.9k actual employees
- Machinery (units):
 - Mining: 50+
 - Cargo-carrying: 150+
 - Railway: 6 locomotives









IMPP:

- Specializes in the mining, and processing of ilmenite ores. Main products: ilmenite concentrate (sulphate)
- Special mining permit expires on 11.02.2035
- Production facilities: three ore-processing plants Total capacity: 2.3m m³ per annum
- Personnel: 1.7k stuff employees; 1.3k actual employees
- Machinery (units):
 - Mining: 50+
 - Cargo-carrying: 70+
 - Railway: 3 locomotives



Location of production facilities



Production facilities













Key financial indicators

2021: Net Revenue \$168m, EBITDA adj \$36m (21.4% margin) and Net Income adj \$21m (margin 12.5%) 2023: Net Revenue \$53.2m, EBITDA -\$2.5m (-5%). Export - 86% of Net Revenue.

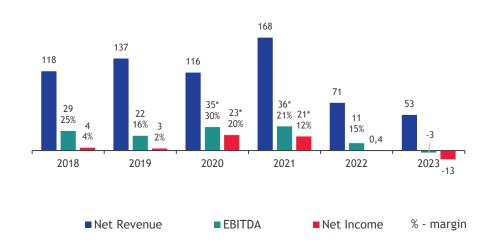
Assets, 31.12.2023, \$ m

| Non-current Assets | \$32 |
|----------------------|-------|
| Inventories | \$29 |
| Accounts receivables | \$6 |
| Cash | \$0 |
| Other current assets | \$35 |
| Current Assets | \$70 |
| Total | \$103 |

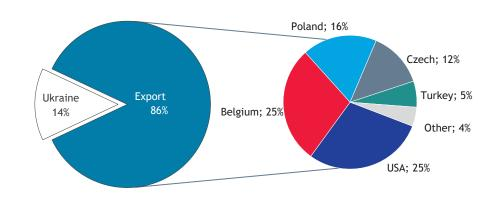
Equity & Liabilities, 31.12.2023, \$ m

| Equity | \$59 |
|---|-------|
| Deferred LT liabilities (recultivation) | \$18 |
| Other non-current liabilities | \$0 |
| Non-current liabilities | \$18 |
| ST bank loans | \$8 |
| Other current liabilities | \$18 |
| Current Liabilities | \$26 |
| Total | \$103 |

Key financial indicators, \$ m



Net Revenue structure by geography, 2023



Source: UMCC

Note: *Adjusted EBITDA, adjusted Net Income

