



## HELLENIC REPUBLIC MINISTRY OF FOREIGN AFFAIRS HELLENIC INTERNATIONAL DEVELOPMENT CO-OPERATION DEPARTMENT Y.D.A.S



ANNUAL REPORT
OF THE GREEK BILATERAL AND MULTILATERAL
OFFICIAL DEVELOPMENT CO-OPERATION
AND ASSISTANCE

**YEAR 2009** 



Athens, GREECE October 2010



\_\_\_\_\_\_



## HELLENIC REPUBLIC MINISTRY OF FOREIGN AFFAIRS HELLENIC INTERNATIONAL DEVELOPMENT CO-OPERATION DEPARTMENT Y.D.A.S



11 Vassilissis Sophias Ave. GR-106 71 Athens GREECE

tel.: +30-210-368-3570 fax: +30-210-368-3794 E-mail: hellenicaid@mfa.gr

Websites: http://www.mfa.gr, http://www.hellenicaid.gr

# ANNUAL REPORT OF THE GREEK BILATERAL AND MULTILATERAL OFFICIAL DEVELOPMENT CO-OPERATION AND ASSISTANCE

### **YEAR 2009**







FOREWORD by the Deputy Minister of Foreign Affairs

Since late 1999 Greece became officially a donor country by participating as a full member at the Development Assistance Committee (DAC) of the OECD, thus contributing to the global alliance against poverty. A share of GNP is yearly granted for supporting such programmes and raise deadlocks of local communities living in developing countries. Via its development co-operation Greece establishes bonds with civil societies of recipient countries, enhancing in parallel its political, intra state relations. Indeed, Greek efforts have been recognized from time to time by both International Organisations and recipient countries partners.

This ten year structure was influenced by the deep fiscal crisis that Greece is faced with. Total Official Development Assistance granted by Greece in 2009 was reduced to 0.19% of GNI from 0.21% in 2008 and in real terms to 436.08 MEURO from 504.94 MEURO.

Despite the difficult financial circumstances that correspondingly influence Development Assistance Directorates of all developed countries, Greece stands behind its international commitments its remote objective being to provide 0.7% of its GNI for development assistance until 2015. Furthermore, this current situation is considered to be an opportunity for a re-definition of Greek Development Policy in order to raise its effectiveness.

Greece is proceeding to a series of innovations in order for the money of the Greek taxpayer to achieve the best possible results. In this regard, Greece seeks to gradually reduce the number of aid recipient countries, as well as to focus its activities at the Millennium Development Goals that are connected with poverty, health and education.

Moreover, Greece has initiated the procedure for restructuring the *modus operanti* of HELLENIC AID of the Ministry of Foreign Affairs, based on three principles: transparency, effectiveness and viability of activities. Effectiveness and viability of Greek development cooperation policy constitute the bases for Greece's appreciation, while transparency is a duty vis a vis the Greek people. It is for this reason that the Greek government seeks to mobilize all competent Bodies, either belonging to the State, the Local Government and naturally of civil society via Non Governmental Organisations and volunteers.

Development co-operation is a very important tool of our foreign policy to which we ascribe and will continue to ascribe great importance. Development Assistance still is mainly a bridge of co-operation of the developed with the developing world and consequently the Greek Development Policy invests in people, believing in a more just and viable future for humanity and the globe.

Spyros KOUVELIS
Deputy Minister of Foreign Affairs



\_\_\_\_\_



FOREWORD
by the
General Secretary for
International Economic Relations
&
Development Co-operation

In 2009 the total Official Development Assistance that was granted to developing countries by DAC member states rose slightly by 0.7% in constant prices in relation to the previous year and reached 119.6 BUSD, while ODA/GNI ratio was 0.31%. It is important that ODA granted to Africa rose, in relation to 2008, by 3% in constant prises reaching 28 BUSD, whereas 25 BUSD were absorbed in Sub-Saharan Africa, thus raising ODA granted to this geographical region by 5.1% in relation to 2008.

Bilateral and multilateral ODA granted by Greece in 2009 reached 607.27 MUSD or 436.08 MEURO, that is 0.19% of Gross National Income. Multilateral ODA reached 310.33 MUSD or  $\acute{\eta}$  222.85 MEURO, while bilateral ODA amounted to 296.94 MUSD or 213.23 MEURO. In relation to the previous year, total ODA of Greece was reduced by 95.89 MUSD or 68.86 MEURO, while ODA/GNI ratio was respectively reduced by 0.02% (from 0,21% in the year 2008 to 0,19% in 2009).

According to DAC/OECD estimations Greece will not reach the target set in the framework of the EU five years ago (ODA/GNI ratio = 0.56% collectively, ODA/GNI ratio = 0.51% at country level).

According to preliminary statistical data for the year 2009 Greece is ranked 20th among 23 DAC member states, in respect of both ODA volume granted and ODA/GNI ratio. In 2008 Greece was ranked 19th in both categories but among 22 member states.

The circumstances are difficult to achieve the international development assistance targets for the benefit of developing partners. Greece is facing a tremendous crisis and is combating its own war, while in the same time a global economic crisis is raging.

During the difficult days that will follow Greece will seek to strike a balance between reviving its economy and achieving its international commitments as regards its contribution to the process of achieving the millennium development goals.

Constantinos A. PAPADOPOULOS





FOREWORD
by the
Director-General
of HELLENIC AID

Being recently appointed as the Director-General of the Hellenic International Development Co-operation Department - HELLENIC AID, I am pleased to present this Annual Report of Greece's development co-operation efforts implemented during the previous year 2009.

I undertake my competences at a crucial turning point for the world economy and for Greece. Our country passes one of the most critical periods of its modern history. As expected, the global economic crisis struck Greece too and as a matter of fact more fiercely than other countries, since it brought about chronic problems of the Greek economy, such as the huge debt, the high fiscal deficit and decreased competition. It will take a coherent programme of structural reforms to overtake the crisis, that will allow the productive forces of this country to build a competitive, extrovert and creative Greece.

Within this framework my objective will be to constructively contribute and further enhance the achievements of the past at the sector of development co-operation, my target being to dynamically promote Greece's programme of development assistance provision to developing partners.

I would like to take this opportunity and thank all those either in Greece or abroad who are engaged with implementing our programmes. Namely, the executives of HELLENIC AID, of Greek Ministries, of the Hellenic Armed Forces, of NGOs and especially Greek men and women who support us in this difficult yet important task.

Despite the huge challenges that Greece is faced with, our country will continue, according to its capabilities, to join forces at the co-ordinated and collective effort of international donors to enhance aid effectiveness for combating poverty and achieving the Millennium Development Goals.

Athanassios THEODORAKIS



| _  |   |        | _     |               |   |    |    |    |   |
|----|---|--------|-------|---------------|---|----|----|----|---|
| Ta | h | $\sim$ | <br>• | $\overline{}$ | n | te | 'n | •  | 0 |
|    |   | .,     | •     | ·             |   |    |    | 18 |   |

| • For  | reword by the Deputy Minister of Foreign Affairs Mr. Sp. Kouvelis  | p. 3        |
|--------|--|-------------|
|        | reword by the Secretary General for International Economic Relations<br>Development Co-operation Mr. C. Papadopoulos | p. 4        |
|        | reword by the General Director of HELLENIC AID  Ath. Theodorakis   | p. 5        |
| Table  | of Contents  | p. 6        |
| Ackno  | wledgements  | p. 8        |
| Glossa | ary of Acronyms  | p. 9        |
| Excha  | nge Rates  | p. 11       |
| OLLADA |  |             |
|        | <u>TER_ONE</u><br>TEGIC FRAMEWORK OF CO-OPERATION WITH THE DEVELOPING WO   | <u>ORLD</u> |
| 1-1    | Basic Development Policy Framework and New Orientations  | p. 13       |
|        | <u>Basic Bovelopment Folloy Framework and New Ghomations</u>   | pr ve       |
| CHAPT  | TER TWO  |             |
| BASIC  | DEVELOPMENT CO-OPERATION PROGRAMME   |             |
| 2-1    | <u>Distribution of Aid</u>   | p. 18       |
| 2-2    | Emergency Humanitarian and Food Aid  | p. 54       |
| 2-3    | Public Opinion, Information and Development Education  | p. 60       |
|        |  |             |
|        | ER THREE   |             |
| DEVEL  | OPMENT ASSISTANCE STATISTICS   |             |
| 3-1    | Official Development Assistance - International Flows  | p. 67       |
| 3-2    | Official Development Assistance of Greece  | p. 68       |
| 3-3    | Bilateral Official Development Assistance of Greece  | p. 69       |
| 3-4    | Multilateral Official Development Assistance of Greece   | p. 70       |
| 3-5    | Special Account of Article 18 paragraph 6 of Law 2731/1999   | p. 71       |
|        |  |             |



### CHAPTER FOUR TABLES - GRAPHS - ANNEXES

| 4-1 <u>Tables</u>   | p. 73 |
|---|-------|
| TABLE 1   |       |
| Total Development Assistance Resource Flows                               |       |
| [Years 1997-2001]   |       |
| TABLE 2   |       |
| Total Development Assistance Resource Flows                               |       |
| [Years 2002-2006]   |       |
| TABLE 3   |       |
| Total Development Assistance Resource Flows                               |       |
| [Year 2007-2009]  |       |
| TABLE 4   |       |
| Bilateral Official Development Assistance (ODA) Granted by Country        |       |
| [Year 2009]   |       |
| TABLE 5   |       |
| Distribution of Bilateral Official Development Assistance (ODA) by Sector |       |
| and Kind of Aid   |       |
| [Year 2009]   |       |
|   |       |

### 4-2 Graphs p. 83 GRAPH A Total net disbursements of Bilateral Official Development Assistance (ODA) as percentage of GNP [years 1995-2000] and GNI [years 2001-2009] [Years 1995-2009] GRAPH B Total net disbursements of Bilateral and Multilateral Official Development Assistance (ODA) as percentage of GNP [years 1995-2000] and GNI [years 2001-2009] [Years 1995-2009] GRAPH C Bilateral Official Development Assistance Granted by Geographical Region [Year 2009] GRAPH D Percentage allocation of Bilateral Official Development Assistance (ODA) by Kind of Aid [Year 2009] **GRAPH E** Percentage allocation of Bilateral Official Development Assistance (ODA) by Sector of Aid [Year 2009]

| 4-3 <u>Annexes</u>   | p. 89 |
|--|-------|
| ANNEX I  |       |
| Administrative Organigramme of the Greek Development Co-operation      |       |
| ANNEX II   |       |
| HELLENIC AID Personnel (Dec. 2009)                                     |       |
| ANNEX III  |       |
| ODA Recipient Countries  |       |
| ANNEX IV   |       |
| Classification of DAC Members according to ODA flows and ODA/GNI ratio |       |
| (Year 2009)  |       |



### **Acknowledgements**

The Annual Report of the Greek Bilateral and Multilateral Official Development Co-operation and Assistance for the year 2009, was edited by YDAS-3 Directorate for "Geographical Policy and Strategic Planning", of the "Hellenic International Development Co-operation Department" (YDAS - HELLENIC AID) of the Ministry of Foreign Affairs.

### Warmest thanks are expressed to:

- a series of colleagues who serve at the six Directorates of HELLENIC AID and each one contributed according to his/hers competence (see ANNEX [II]),
- the staff of B2, B6, D1, D4, E1, Directorates of the Ministry of Foreign Affairs,
- the staff of the Permanent Greek Delegation to the OECD,
- the staff of various Agencies implementing development assistance programmes, such as, Ministries, Legal Bodies, Universities, and Non Governmental Organisations for their constructive co-operation.

### Furthermore, special acknowledgements are due to:

- the General Directors of HELLENIC AID,
  - Mr. Merkourios Karafotias, Minister Plenipotentiary A' (Sep. 2008 Sep. 2010) and
  - Mr. Athanassios Theodorakis, (Sep. 2010 present)
- the Alternate General Director,
  - Mrs. Eleni Zorbala, Minister Plenipotentiary A'

#### and to the Directors of.

- YDAS-1 Directorate Mr. Thomas Matsoukas (acting)
   First Secretary of Embassy
- YDAS-2 Directorate Mr. Stamatis Milingos, Minister Counsellor A',
- YDAS-3 Directorate Mrs. Maria Diamantopoulou First Counsellor of Embassy
- YDAS-4 Directorate Mrs. Alexandra Tova
- YDAS-5 Directorate Mrs. Dorothea Tsimboukli Douvou, Minister Counsellor A´ and
- YDAS-6 Directorate Ms. Anna Korka, First Counsellor of Embassy

for their comments and remarks on the text of the Report, as well as for their valuable contribution during the drawing up this Report, in order for the final outcome to be as complete and representative as possible, of the implementation of the Greek development co-operation policy.

Publication of this Report is a common task of all Agencies involved in the provision of development assistance to developing partners.

Periklis R. Sigalas Expert Counsellor A' Athens, October 2010



### **Glossary of Acronyms**

AAA Accra Agenda for Action

ACBF African Capacity Building Foundation

AEI/TEI\* Greek University

AEN\* Merchant Marine Academy
AOSIS Alliance of Small Island States

AU African Union

**CARICOM** Caribbean Community

CERF Central Emergency Response Fund

CIHEAM International Centre for Advanced Mediterranean Agronomic

**Studies** 

DAC Development Assistance Committee (of the OECD)

DEP\* Teaching & Research Staff

EADRCC Euro-Atlantic Disaster Response Coordination Center
EC European Commission – Budget: Development

ECHO European Community Humanitarian Office

ECB European Development Fund ECB European Central Bank

**EUMM** European Union Monitoring Mission

EU European Union

FAO Food and Agricultural Organization of the UN FYROM Former Yugoslav Republic of Macedonia GGPP\* General Secretariat for Civil Protection

GNI Gross National Income
GNP Gross National Product

GRD Greek Drachmas

HIV/AIDS Hellenic Plan for the Economic Reconstruction of the Balkans
HIV/AIDS Human Immune Deficiency Virus / Auto Immune Deficiency

Syndrome

ICBL International Campaign to Ban Landmines
IFAD International Fund for Agricultural Development

IGAD International Authority on Development

IMF International Monetary Fund

INSTRAW International Research and Training Institute for the Advancement of

Women

IOM International Organisation for Migration ISAF International Security Assistance Force

IUCN International Union for Conservation of Nature and Natural

Resources

LB\* Legal Body

LOFTA Law and Order Trust Fund for Afghanistan

LDCs Least Developed Countries

MDGs Millennium Development Goals

MEURO Millions of EURO



MDRI Multilateral Debt Relief Initiative

MED EUWI Mediterranean Component of the EU Water Initiative
MEDIES Mediterranean Education Initiative for the Environment

MEDWET Mediterranean Wetlands Initiative
MIC Monitoring Information Center
NATO North Atlantic Treaty Organisation
NGO Non Governmental Organisation

OA Official Aid

OCHA Office for Co-ordination of Humanitarian Affairs in UN

ODA Official Development Assistance

OECD Organization for Economic Co-operation and Development
OSCE Organization for Security and Co-operation in Europe

PRTs Provincial Reconstruction Teams

TACT Transnational Action against Child Trafficking

THB Trafficking in Human Beings

TME\* Small Projects Fund UN United Nations

UNAIDS United Nations Programme on HIV/AIDS
UNDP United Nations Development Programme
UNEP United Nations Environment Programme

UNESCO United Nations Educational, Scientific and Cultural Organisation UNFCCC United Nations Framework Convention on Climate Change

UNFPA United Nations Population Fund

UNHCR United Nations Office of the High Commissioner for Refugees

UNICEF United Nations Children's Fund

UNICRI United Nations Interregional Crime and Justice Research Institute

UNIDO United Nations Industrial Development Organization
UNIFEM United Nations Development Fund for Women

UNOCHA United Nations Office of Co-ordination of Humanitarian Affairs

UNODC United Nations Office on Drugs and Crime
UNPKO United Nations Peacekeeping Operations
UNRWA United Nations Relief and Works Agency
UNTFHS United Nations Trust Fund for Human Security
UNVFD United Nations Voluntary Fund of Disability

USA United States of America
USD United States Dollars
WFP World Food Programme
WHO World Health Organization

WMO World Meteorological Organization

WTO World Trade Organization

YDAS\* Hellenic International Development Co-operation Department

YPEUA\* Ministry of National Defence
YPEJ\* Ministry of Foreign Affairs
YPES\* Ministry of the Interior

YPYGKA\* Ministry of Health and Social Solidarity

<sup>\*</sup> Denotes acronym in original language



### **Exchange Rates**

Year 1996: 1 US Dollar = 240,712 Greek Drachmas (GRD) Year 1997: 1 US Dollar = 273,058 GRD 295,529 GRD 1 US Dollar = Year 1998: Year 1999: 1 US Dollar = 305,6926 GRD Year 2000: 365,4544 GRD 1 US Dollar = Year 2001: 1 US Dollar = 380,492 GRD Year 2002: 1 US Dollar = 1,0611 EURO Year 2003: 1 US Dollar = 0,8851 EURO Year 2004: 1 US Dollar = 0,8049 EURO Year 2005: 1 US Dollar = 0,8046 EURO Year 2006: 1 US Dollar = 0,7967 EURO Year 2007: 1 US Dollar = 0,7305 EURO Year 2008: 1 US Dollar = 0,6933 EURO Year 2009: 1 US Dollar = 0,7181 EURO





# - 1 -

## CHAPTER O N E

# STRATEGIC FRAMEWORK OF CO-OPERATION WITH THE DEVELOPING WORLD





### 1-1 Basic Development Policy Framework and New Orientations

#### 1.1.1. The new facts

In recent decades Greece was not merely interested for its own growth. On the contrary, when the necessary economic preconditions matured (1990s) Greece decided to participate at the global effort to promote economic prosperity of developing countries and countries with economies in transition. At a first stage Greece acted prudently and was engaged primarily via multilateral assistance programmes. Gradually, since 1997, having gained experience and significant available funds, it begun to implement far reaching bilateral assistance projects. This effort led in 1999 to the admission of Greece to the Development Assistance Committee (DAC) of the Organisation for economic Co-operation and Development (OECD).

After becoming a member of the DAC, Greece committed itself to contribute to the achievement of the Millennium Development Goals that were adopted in 2000 (see: <a href="http://milleniumgoals/">http://milleniumgoals/</a>) and fulfill the quantitative and qualitative targets that have arisen from the Monterrey Consensus (2002), the Paris Declaration on Aid Effectiveness (2005), the European Consensus on Development (2005) - that sets the framework of EU development co-operation - and the Accra Agenda for Action (2008).

In this context the Greek targets were:

- provision of 0.33% of GNI for development assistance, in the form of ODA, to developing countries partners until the year 2007,
- provision of 0.51% of GNI until the year 2010, at a later stage deferred to 2012,
- the final objective being, provision of 0.70% of GNI until the year 2015.

Greece undertook its international commitments under the basic presupposition that fiscal circumstances would be favourable and would allow for the anticipated significant increase in ODA. In this regard Greece spared no effort to achieve the above mentioned targets. However, despite the relevant efforts, the expected increase of ODA to 0.33% of GNI in 2008 proved not to be feasible, due to fiscal restraints as well as very important unforeseen natural disasters that brought about a direct negative impact on the Greek budget. Consistent to the achievement of its international commitments, Greece deferred by two years the intermediate target for provision of 0.51% of GNI, i.e. by the year 2012.

In 2009 Greece was still a long way from achieving its commitments. Total ODA granted during this year reached the amount of 607.27 MUSD or 436.08 MEURO, that is just 0.19% of GNI. In fact, in relation to the year 2008, total ODA fell due to the difficult fiscal circumstances by 95.89 MUSD or 68.86 MEURO (approximately by 15.7%) while ODA/GNI ratio fell respectively by 0.02% (from 0.21% in 2008 to 0.19% in 2009). According to DAC/OECD estimations (April 2010) Greece will not reach in 2010 the target set in the framework of the EU in 2005 (a collective total of 0.56% of GNI in net ODA, with a minimum country target of 0.51%).

Today thirteen years after the official engagement of Greece in ODA provision, conditions have radically changed, since according to recent International Monetary Fund (IMF) reports the Greek economy suffers the most severe crisis of recent decades which will persist during the following years. Greece is thus facing unprecedented challenges. Indeed, in early 2010 Greece reached the verge of bankruptcy [year 2009: a) debt 115% of GNP tending to rise in the following years possibly to 148% in 2013, b) deficit more than 15% of GNP].



In this context the Greek government has introduced a three year reform programme supported by the European Commission, the European Central Bank and the International Monetary Fund (IMF), in order to combat the fundamental causes of its fiscal imbalances and structural weaknesses and ensure viability of public finances and improvement of its international competitiveness.

Furthermore, radical reforms have been introduced by the Greek government to restore fiscal balance and international competitiveness (reorganization of the tax and social security systems, radical reduction of public expenditure, reduction of salaries and pensions, privatizations, liberalization of markets – strengthening competition, combat bureaucracy and others).

Up to 2013 Greece will be under strict EU and IMF supervision via the eurozone member states and IMF's support mechanism. By now EU proposals as regards the future of financial administration include measures such as drawing up of member states' budgets under the supervision of the European commission, rigorous reviewing and supervision over implementation procedures and probably more rigid penalties for disobedient states.

Consequently, in recent years the Ministry of Finance radically reduces year after year available funds for ODA provision, the tendency being to be reduced even further due to the difficult fiscal circumstances.

### 1.1.2. Basic Development Policy Framework and New Orientations

Despite the above evolutions, Greece via the Hellenic International Development Co-operation Department - HELLENIC AID (see organigramme & personnel in ANNEXES [I] and [II]) will continue to work towards the achievement of the Millennium Development Goals (MDGs) that compose the policy framework for achieving economic prosperity and welfare for all peoples of the world.

Furthermore, Greece remains strongly dedicated to the achievement of quality parameters of its development assistance for which it has committed itself during the years 2002-2008 in the framework of the "Monterrey Consensus on Financing for Development" (Mexico 2002), the "Paris Declaration on Aid Effectiveness" (Paris 2005), the "European Consensus on Development" (2005) and the "Accra Agenda for Action" (Accra 2008). Moreover, Greece's development policy will continue to directly link the basic target of poverty reduction with the fundamental principles of promoting good governance, respect of international law and human rights, as well as the active participation of civil society in the development process. Emphasis will also be given to health and education and to other horizontal issues such as gender equality and the environment.

Policy Coherence between Greek development co-operation policy and other sectoral policies is the most important perquisite for achieving the above mentioned targets. By following EU prospects as regards Policy Coherence for Development in various sectors (trade, environment, climate change, security, agriculture, fisheries, social dimension of globalization and employment, immigration, research and innovation, information society, transport, energy), Greece seeks to improve official procedures, while it focuses its efforts to improve policy coherence for development at immigration policy, climate change, transport and trade.

Aid effectiveness is a precondition for the attainment of the MDGs. Therefore, from a very early stage (2004) Greece adopted an "Action Plan for Co-ordination and Harmonization" which entails specific commitments with regard to the five principles of the "Paris Declaration on Aid Effectiveness".



Furthermore, "alignment" of development co-operation with the systems of developing countries (policies, priorities, structures), "harmonization" of donors, "results centered" – "managing for development results" and aid "predictability", are all considered as significant parameters for the achievement of the MDGs. In the framework of the effectiveness and harmonization of aid, Greece seeks co-operation with other donors, as this is determined by the DAC/OECD and the EU.

An illustrating example of advance in implementing the Paris Declaration commitments is the Hellenic Plan for the Economic Reconstruction of the Balkans (HiPERB) which has become instrumental by Law, thus reflecting a high political commitment. This is a single, comprehensive plan which implements an integrated development policy for the region. It is a multi-year programme which applies to Albania, Bosnia-Herzegovina, Bulgaria, FYROM, Romania, Serbia, and Montenegro. It covers three areas:

- Public Investments/Large scale projects officially proposed by governments of partner countries (79% of the budget),
- Private productive Investments (20%) and
- Small Projects (1%).

The success of the Plan is based on the fact that programmes are totally demand-driven, thus ensuring "ownership", and follow the local and national systems of aid delivery, thus guaranteeing "alignment".

On a smaller scale and with a different outlook, Greece is implementing a relief and rehabilitation programme in Sri Lanka which methodologically epitomises efforts to advance the "Paris Declaration" commitments.

It is also pointed out that planning as such, follows basic choices such as concentration of aid to a small number of countries and sectors in order to avoid dispersal of aid and thus manage better for development results.

In order to enhance harmonization through a more rational division of labour, Greece can report various examples, mainly through co-financing initiated at country level which has become a tool of choice. Indicatively, co-financing of numerous development projects by HELLENIC AID and many other bilateral donors (USA, Hungary, Lithuania, Estonia, the Czech Republic, Spain) in Afghanistan, as well as co-financing with International Organisations via Trust Funds as well as with UN Organisations with expected promising results.

In addition to the above, capacity building plays a decisive role for the attainment of the MDGs and this is reflected in Greece's "Action Plan". Development assistance in the form of technical co-operation that is granted by Greece includes establishment of organizational and institutional structures which strive to ensure that skills and technology (or know how) transferred to recipient countries will have a substantial impact and will allow partners to implement relevant programmes/projects without external assistance by the time Greek activities will have reached an end.

Greece is specializing in providing technical co-operation in the sector of "Social Infrastructure and Services", namely in activities that enhance social development, such as promotion of medical care, enhancement of primary and secondary education for populations, provision of drinkable water and sanitation, vocational training for young people and women for job creation, establishment of institutions, strengthening of democratization and promotion of equal access for women in the development process.



As regards NGOs' request for further engagement at the ODA provision procedures, the Ministry of Foreign Affairs initiated closer co-operation with them. In May 2009 a working meeting took place for the first time ever between the Deputy Minister for Foreign Affairs and the General Director of HELLENIC AID with representatives of implementing agencies of development assistance projects. The subject of this meeting was to present the draft Annual Call for Proposals for submission of development assistance projects in the year 2009. Addressing NGO representatives the Deputy Minister stressed that the Ministry of Foreign Affairs opens a new ground for dialogue and co-operation with civil society, since for the first time it makes public the draft of the Call for Proposals in order for the involved agencies to submit their comments, remarks as well as their proposals.





\_\_\_\_\_

# - 2 -

## CHAPTER T W O

**BASIC DEVELOPMENT** 

**CO-OPERATION PROGRAMME** 





### 2-1 Distribution of Aid

All development co-operation and assistance programmes are part of the Greek economic diplomacy and consequently an important tool of Greek foreign policy. In the framework of development co-operation strategic planning for the year 2009, a process that sought to enhance effectiveness of aid management, Greek development policy focused at a limited number of recipient countries and far-reaching priority sectors (countries—targets and sectors-targets), in order to achieve a higher degree of efficiency of its financing initiatives.

(see all ODA eligible countries in ANNEX [III] - source DAC/OECD).

Projects that are not included in the following sectors—targets and countries — targets, were not financed, with the exception of cases where international humanitarian and developmental needs were imminent or in cases that national interest imposed action. However, a number of projects were also eligible that sought to protect from or combat natural disasters. These were either independent projects or special activities of humanitarian aid projects, especially in African or Asian countries.

Moreover, eligible for financing was a number of projects implemented in Greece that aimed at:

- Promoting development education and awareness raising of Greek public opinion and its familiarization with the notion of humanitarian/developmental aid that is granted by Greece and the EU.
- Enhancing volunteerism and preparing development co-operation executives, as well as
- Combating human trafficking.

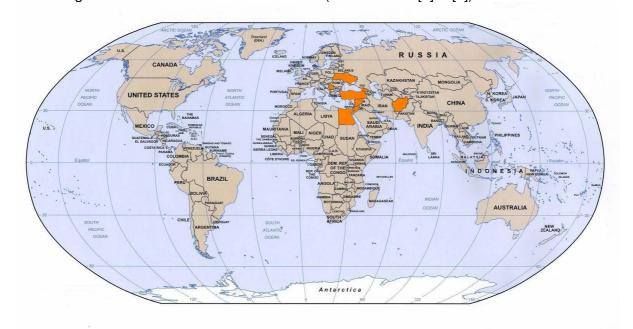
In the year 2009 the call for tender issued by HELLENIC AID included activities in seven sectors, as follows:

- Social and economic investments (e.g. construction of natural substructures such as ports and roads, transportation, schools, hospitals, telecommunications, new technologies etc.)
- Agricultural development, focusing at agricultural produce.
- Human security, focusing at activities for combating human trafficking.
- Environment, focusing at climate change, renewable sources of energy and energy saving methods.
- Promotion and development of local cultural heritage.
- Activation of immigrants, participation of immigrants staying in Greece in projects referring
  to their home countries, that is to develop immigrants into a form of bridges between the
  countries of origin and destination.
- · Good governance.

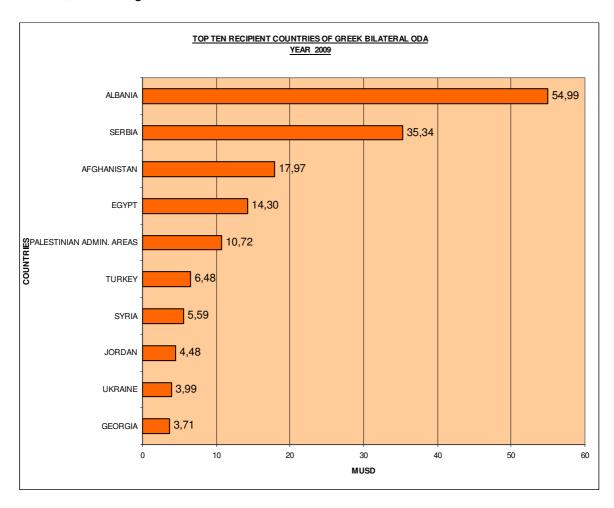
The notion of activity includes implementation of a uniform project in one or more countries or geographical regions. The activity is focused at target countries, yet it may include other eligible countries in wider regions of Greek interest, provided there is adequate reasoning of the relevant proposal.



In 2009 Greece provided bilateral official development assistance (ODA) in the form of grants amounting to 296.94 MUSD or 213.23 MEURO (see TABLES [3] & [4]).



The first ten recipient countries of Greek bilateral ODA in 2009 were: Albania, Serbia (Kosovo), Afghanistan, Egypt, the Palestinian Administered Areas, Turkey, Syria, Jordan, Ukraine, and Georgia.











|     | Development co-operation grants by kind in 2009  |       |       |
|-----|--|-------|-------|
| No. | Kind of Aid  | MEURO | MUSD  |
| 1.  | INVESTMENTS (construction and rehabilitation of various works and infrastructure etc.) | 5,99  | 8,34  |
| 2.  | PROGRAMME AID (wide-ranging development plans etc.)                                    | 1,40  | 1,95  |
| 3.  | TECHNICAL CO-OPERATION (experts, equipment, studies, training, scholarships, etc.)     | 31,98 | 44,53 |
| 4.  | OTHER AID (distress relief, emergency humanitarian aid, etc.)                          | 0,12  | 0,17  |
|     | TOTAL  | 39,49 | 54,99 |

| Development co-operation grants by sector in 2009 |  |               |               |  |  |  |
|---|--|---------------|---------------|--|--|--|
|   | Code & Sector of Aid                                   | €             | \$            |  |  |  |
| 11120   | Education facilities and training                      | 507.332,00    | 706.492,13    |  |  |  |
| 11220   | Primary education                                      | 377.431,00    | 525.596,71    |  |  |  |
| 11320   | Secondary education                                    | 317.431,00    | 442.042,89    |  |  |  |
| 11425   | Imputed student costs                                  | 29.203.320,00 | 40.667.483,64 |  |  |  |
| 12181   | Medical education/training                             | 25.766,68     | 35.881,74     |  |  |  |
| 12191   | Medical services                                       | 200.000,00    | 278.512,74    |  |  |  |
| 12230   | Basic health infrastructure                            | 415.000,00    | 577.913,94    |  |  |  |
| 14010   | Water resources policy and administrative management   | 5.625,00      | 7.833,17      |  |  |  |
| 14020   | Water supply and sanitation - large systems            | 164.750,00    | 229.424,87    |  |  |  |
| 14040   | River development                                      | 59.998,00     | 83.551,04     |  |  |  |
| 15110   | Public sector policy and administrative management     | 184.760,00    | 257.290,07    |  |  |  |
| 15130   | Legal and judicial development                         | 188.700,00    | 262.776,78    |  |  |  |
| 15230   | Participation in international peacekeeping operations | 27.760,00     | 38.657,57     |  |  |  |
| 16010   | Social/ welfare services                               | 284.247,15    | 395.832,27    |  |  |  |
| 21020   | Road transport   | 4.779.197,31  | 6.655.336,74  |  |  |  |
| 21050   | Air transport  | 65.000,00     | 90.516,64     |  |  |  |
| 23010   | Energy policy and administrative management            | 8.500,00      | 11.836,79     |  |  |  |
| 23030   | Power generation / renewable sources                   | 100.000,00    | 139.256,37    |  |  |  |
| 24081   | Education / training in banking and financial services | 208.334,00    | 290.118,37    |  |  |  |
| 25010   | Business support services and institutions             | 60.910,00     | 84.821,06     |  |  |  |
| 31110   | Agricultural policy and administrative management      | 482.000,00    | 671.215,71    |  |  |  |
| 31140   | Agricultural water resources                           | 59.878,00     | 83.383,93     |  |  |  |
| 31182   | Agricultural research                                  | 56.100,00     | 78.122,82     |  |  |  |
| 33210   | Tourism policy and administrative management           | 72.925,28     | 101.553,10    |  |  |  |
| 41030   | Bio-diversity  | 25.929,41     | 36.108,36     |  |  |  |
| 43010   | Multisector aid  | 15.000,00     | 20.888,46     |  |  |  |
| 43030   | Urban development and management                       | 597.670,00    | 832.293,55    |  |  |  |
| 43081   | Multisector education / training (scholarships)        | 871.954,32    | 1.214.251,94  |  |  |  |
| 43082   | Research / scientific institutions                     | 2.573,30      | 3.583,48      |  |  |  |
| 74010   | Disaster prevention and preparedness                   | 54.173,72     | 75.440,36     |  |  |  |
| 93010   | Refugees in donor countries                            | 67.195,50     | 93.574,01     |  |  |  |
| 99810   | Sectors not specified                                  | 3.500,00      | 4.873,97      |  |  |  |
|   | TOTAL  | 39.492.961,67 | 54.996.465,22 |  |  |  |



### Significant projects implemented in 2009

- SUPPORT TO PRIMARY EDUCATION
- SUPPORT TO PRIMARY & SECONDARY SCHOOLS OPERATION
- INFRASTRUCTURE RENOVATION FOR SEVEN (7) SCHOOL BUILDINGS
- EXCHANGE OF UNIVERSITY TEACHING STAFF
- IMPUTED COSTS OF TUITION FOR STUDENTS STUDYING IN GREEK UNIVERSITIES
- PROVISION OF TERTIARY SCHOLARSHIPS FOR STUDIES IN GREEK UNIVERSITIES
- PERIODIC AND SPECIAL FLIGHT INSPECTION OF AERONAUTICAL FACILITIES IN THE ALBANIAN (TIRANA) FIR
- SUPPORTING THE ACTIVITIES OF THE MEDWET SECRETARIAT
- REHABILITATION AND UPGRADING OF THE EXISTING ROAD AXIS BETWEEN SAGIADA KONISPOLI SARANDE
- REPAIR-CONSTRUCTION OF THE PEDESTRIAN WAYS OF THE LOCAL MARKET IN THE CITY OF KORCE
- FOUNDATION OF AGRARIAN TOURISM'S OFFICE
- INSTALLATION OF A COMPUTERIZED TOMOGRAPHER
- ELPIDA "WOMEN VICTIMS OF SEXUAL EXPLOITATION"
- TRAINING ON DRAWING UP INVENTORIES OF WETLANDS
- CONSTRUCTION OF A WATER SUPPLY NETWORK
- CONSTRUCTION OF A SCHOOL BUILDING WITH NINE (9) CLASSES
- ESTABLISHMENT OF A UNIT FOR CONFRONTING SITUATIONS OF ENCLAVED PEOPLE AT THE AFTERMATH OF NATURAL DISASTERS, TECHNOLOGICAL & CAR ACCIDENTS
- ESTABLISHMENT OF ENTREPRENEURSHIP IN S. ALBANIA (KORCE) THROUGH ASSISTANCE PROVISION TO SMES
  AND MEDIA PROMOTION
- TRANSBORDER CO-OPERATION TO MANAGE SURFACE WATERS OF JOSA RIVER
- RESTORATION OF IRRIGATION CHANNEL "THOMAS FILIPPAIOS"
- FINANCIAL ASSISTANCE FOR THE RENOVATION OF A STREET AT CHIMARA TOWN, AS WELL AS FOR THE INSTALLATION OF STREET LIGHTING AT THE VILLAGE OF DRYMADES
- FINANCIAL SUPPORT TO DEVELOPMENT PLANS IN THE PREFECTURE OF PREMETI, SARANDE, DELVINO, KORCE.
- FINANCIAL SUPPORT FOR THE RENOVATION OF A MEDICAL CARE CENTRE AND AN AQUEDUCT LINE
- FINANCIAL SUPPORT TO DEVELOPMENT PLANS IN THE PREFECTURE OF GJIROKASTRA
- MULTISECTOR AID
- COVERING THE EXPENSES OF THE RECONSTRUCTION OF A SCHOOL IN ALYKOS REGION SARANDE PREFECTURE
- COVERING THE EXPENSES FOR THE PURCHASE OF A PUMP TO COMBAT THE PROBLEM OF WATER SUPPLY IN GJIROKASTRA
- SUPPORTING THE AGRICULTURAL SECTOR OF FOINIKI AND MESOPOTAMIE
- EQUIPPING OF THE OPHTHALMOLOGICAL DEPARTMENT OF THE DIAGNOSTIC CENTRE "EVAGGELISMOS"
- FINANCING OF LANGUAGE COURSES IN SOUTH ALBANIA
- PROMOTING RENEWABLE ENERGY SOURCES & ENERGY SAVING
- DISPOSAL OF SMALL ARMS & EXPLOSIVES
- ADMINISTRATIVE SUPPORT PROVISION FOR HARMONISING INTERNAL WITH INTERNATIONAL LAW ON MARITIME ISSUES
- MODEL MECHANISM TO LINK COUNTRIES OF ORIGIN & REFUGEES ACTIVITIES TO COMBAT INTRA-STATE HUMAN TRAFFICKING & FAMILY VIOLENCE (SHKODRA, KUKES, PESHKOPIA, DURRES, VLORA, SARANDE, GJIROKASTRA, KORCE)
- SPONSORING THE ANNUAL ENERGY EDITION WITH THE TITLE "ENERGY VIEW OF BSEC COUNTRIES 2008"
- NETWORK FOR STOCK EXCHANGES PROVISION OF SERVICES VIA INFORMATION TECHNOLOGIES
- EXPERTS MEETING OF THE COUNTRIES PARTICIPATING IN THE ILAEIRA TRANS-BORDER POLICE CO-OPERATION INITIATIVE ON ANTI-TRAFFICKING
- COMBATING CHILD PORNOGRAPHY IN THE INTERNET, INTERNET FRAUDS, FINANCIAL CRIMES, HACKING, CYBER TERRORISM, COLLECTION OF DIGITAL EVIDENCE, SOFTWARE PIRACY, INDUSTRIALIZED ESPIONAGE
- AWARD OF MEDICAL SCHOLARSHIPS
- TRAIN THE TRAINERS SEMINAR FOR INTERNATIONAL ORGANISATION FOR MIGRATION (IOM) STAFF
- MED EUWI WATER SUPPLY AND SANITATION, WITH EMPHASIS ON THE POOREST PART OF SOCIETIES INTEGRATED WATER RESOURCES MANAGEMENT, WITH EMPHASIS ON MANAGEMENT OF SHARED WATERS WATER, FOOD AND ENVIRONMENT INTERACTION, WITH EMPHASIS ON FRAGILE ECOSYSTEMS NONCONVENTIONAL WATER RESOURCES
- TRAINING OF ALBANIAN ADMINISTRATION, TRANSFER OF KNOW-HOW ON READMISSION, RETURN AND ECONOMIC REINTEGRATION, PROVISION OF TECHNICAL AND ELECTRONIC EQUIPMENT, PROMOTION OF BILATERAL CO-OPERATION ON THE MANAGEMENT OF MIGRATION FLOWS
- POST GRADUATE STUDIES AT THE MEDITERRANEAN AGRONOMIC INSTITUTE OF CHANIA (CIHEAM)
- SECTORS NOT SPECIFIED

| ODA granted in the years 2005-2009 |       |        |       |       |       |        |       |        |       |        |        |
|------------------------------------|-------|--------|-------|-------|-------|--------|-------|--------|-------|--------|--------|
| year :                             | 2005  | year : | 2006  | year  | 2007  | year : | 2008  | year 2 | 2009  | TOT    | AL     |
| MEURO                              | MUSD  | MEURO  | MUSD  | MEURO | MUSD  | MEURO  | MUSD  | MEURO  | MUSD  | MEURO  | MUSD   |
| 19.55                              | 24.30 | 14.60  | 18.32 | 22.37 | 30.62 | 48.85  | 70.46 | 39.49  | 54.99 | 144.86 | 198.69 |



| Construction of a School Building at the Bujan District - Tropoje |   |  |  |  |  |  |
|---|---|--|--|--|--|--|
| Sponsoring NGO  | Social Solidarity & Economic Development Initiative - PKAOA   |  |  |  |  |  |
| Implementation venue  | Bujan - Tropoje, Northern Albania   |  |  |  |  |  |
| Total budget  | 206,667 EURO  |  |  |  |  |  |
| HELLENIC AID contribution   | 155,000 EURO (75% of total budget)  |  |  |  |  |  |
| Local partner   | District of Bujan, Tropoje  |  |  |  |  |  |
| Project   | Construction of a modern three storey primary school, covering an area of 516 m2, with 9 classrooms, in order to accommodate approximately 180 pupils living at the Community of Bujan. The project was completed in June 2009. |  |  |  |  |  |





| Restoration of Irrig      | Restoration of Irrigation Channel "Thomas Filippaios" (continued)   |  |  |  |  |  |  |
|---------------------------|---|--|--|--|--|--|--|
| Sponsoring NGO            | Social Solidarity & Economic Development Initiative - PKAOA   |  |  |  |  |  |  |
| Implementation venue      | Sarande, Albania  |  |  |  |  |  |  |
| Total budget              | 506,670 EURO  |  |  |  |  |  |  |
| HELLENIC AID contribution | 380,000 EURO (75% of total budget)  |  |  |  |  |  |  |
| Local partner             | Water Management Association - Bistritsa  |  |  |  |  |  |  |
| Project                   | Project Restoration of Irrigation Channel "Thomas Filippaios" from the 11 <sup>th</sup> to the 19 <sup>th</sup> kilometer.  |  |  |  |  |  |  |
|                           | Irrigation Channel "Thomas Filippaios" covers direct irrigation needs of four rural Provinces – 22 villages – of Southern Albania while it is a reviving source of local agriculture and livestock in the wider region that passes through. |  |  |  |  |  |  |
|                           | The first 11 kilometers of the Irrigation Channel were restored in the framework of a previous HELLENIC AID project (2005).   |  |  |  |  |  |  |





### Construction of a Water Supply Network **Sponsoring NGO** Network for Democracy in South Eastern Europe - DIDINE Implementation venue Sarande, Municipalities of Finiq and Mesopotamo, Southern Albania (Phase A') Total budget 667,000 EURO **HELLENIC AID contribution** 500,000 EURO (74,96% of total budget) Local partner **Project** Construction and operation of a drinkable water supply network from Mullirit Krongje spring to the villages of the Municipalities of Finiq and Mesopotamo and the industrial zone of Sarande.





| Construction of a Secondary School in Korce - Aristotelis 3 – Phase B' |  |  |  |  |  |
|--|--|--|--|--|--|
| Sponsoring NGO   | Hellenic Development Action  |  |  |  |  |
| Implementation venue   | Korce, Albania   |  |  |  |  |
| Total budget   | 734,000 EURO   |  |  |  |  |
| HELLENIC AID contribution  | 550,000 EURO (74,93% of total budget)  |  |  |  |  |
| Local partner  | "Omonia" Korce   |  |  |  |  |
| Project  | Completion of construction works of the Secondary School "Aristotelis" covering an area of 1,925 m2 on a piece of land owned by the General Consulate of Korce. The Primary School Building "Aristotelis 1 & 2" has been constructed nearby. |  |  |  |  |









|     | Development co-operation grants by kind in 2009  |       |      |
|-----|--|-------|------|
| No. | Kind of Aid  | MEURO | MUSD |
| 1.  | INVESTMENTS (construction and rehabilitation of various works and infrastructure etc.) | 0,10  | 0,14 |
| 2.  | PROGRAMME AID (wide-ranging development plans etc.)                                    | 0,01  | 0,01 |
| 3.  | TECHNICAL CO-OPERATION (experts, equipment, studies, training, scholarships, etc.)     | 1,74  | 2,43 |
| 4.  | OTHER AID (distress relief, emergency humanitarian aid, etc.)                          | 0,00  | 0,00 |
|     | TOTAL  | 1,85  | 2,58 |

|       | Development co-operation grants by sector in 2009      |              |              |  |  |  |
|-------|--|--------------|--------------|--|--|--|
|       | Code & Sector of Aid                                   | €            | \$           |  |  |  |
| 11120 | Education facilities and training                      | 47.938,20    | 66.757,00    |  |  |  |
| 11220 | Primary education                                      | 66.623,00    | 92.776,77    |  |  |  |
| 11320 | Secondary education                                    | 66.623,00    | 92.776,77    |  |  |  |
| 11425 | Imputed student costs                                  | 796.900,00   | 1.109.734,02 |  |  |  |
| 12181 | Medical education/training                             | 25.779,48    | 35.899,57    |  |  |  |
| 14010 | Water resources policy and administrative management   | 5.625,00     | 7.833,17     |  |  |  |
| 15130 | Legal and judicial development                         | 2.700,00     | 3.759,93     |  |  |  |
| 15150 | Democratic participation and civil society             | 15.000,00    | 20.888,46    |  |  |  |
| 16010 | Social/welfare services                                | 2.298,20     | 3.200,39     |  |  |  |
| 16061 | Culture and recreation                                 | 50.000,00    | 69.628,19    |  |  |  |
| 23010 | Energy policy and administrative management            | 8.500,00     | 11.836,79    |  |  |  |
| 23030 | Power generation / renewable sources                   | 100.000,00   | 139.256,37   |  |  |  |
| 24081 | Education / training in banking and financial services | 208.334,00   | 290.118,37   |  |  |  |
| 31182 | Agricultural research                                  | 19.800,00    | 27.572,76    |  |  |  |
| 41030 | Bio-diversity  | 25.929,41    | 36.108,36    |  |  |  |
| 41040 | Site preservation                                      | 100.000,00   | 139.256,37   |  |  |  |
| 43081 | Multisector education / training (scholarships)        | 256.779,92   | 357.582,40   |  |  |  |
| 43082 | Research / scientific institutions                     | 49.546,12    | 68.996,13    |  |  |  |
|       | TOTAL  | 1.848.376,33 | 2.573.981,82 |  |  |  |

#### Significant projects implemented in 2009

- SUPPORT TO PRIMARY SECONDARY SCHOOLS OPERATION
- ROOF REPAIR OF THE ELEMENTARY SCHOOL "AKADEMIK D. LUKIC" IN BELGRADE
- UPGRADING OF AIR-CONDITIONING SYSTEM OF SERBIAN ACADEMY OF SCIENCES
- PROVISION OF HIGHER EDUCATION SCHOLARSHIPS FOR STUDIES IN GREEK EDUCATIONAL INSTITUTIONS
- IMPUTED COSTS OF TUITION FOR STUDENTS STUDYING IN GREEK UNIVERSITIES
- EXCHANGE OF UNIVERSITY TEACHING STAFF
- SITE PRESERVATION RENOVATION OF NEBOJSA TOWER LOCATED AT THE OLD TOWN OF BELGRADE
- SUPPORTING OF THE ACTIVITIES OF THE MEDWET SECRETARIAT
- TRAINING ON DRAWING UP INVENTORIES OF WETLANDS
- SUPPORT TO CIVIL SOCIETY ORGANIZATIONS
- PROMOTING RENEWABLE ENERGY SOURCES & ENERGY SAVING
- SUPPORTING CULTURAL HERITAGE VIA STUDYING BUILDINGS OF THE 13TH 14TH CENTURY
- SPONSORING THE ANNUAL ENERGY EDITION WITH THE TITLE "ENERGY VIEW OF BSEC COUNTRIES 2008"
- ESTABLISHMENT OF A NETWORK FOR STOCK EXCHANGES FOR THE PROVISION OF SERVICES THROUGH



- INFORMATION TECHNOLOGIES
- EXPERTS MEETING OF THE COUNTRIES PARTICIPATING IN THE ILAEIRA TRANS-BORDER POLICE CO-OPERATION INITIATIVE ON ANTI-TRAFFICKING
- COMBATING CHILD PORNOGRAPHY IN THE INTERNET, INTERNET FRAUDS, FINANCIAL CRIMES, HACKING, CYBER TERRORISM, COLLECTION OF DIGITAL EVIDENCE, SOFTWARE PIRACY, INDUSTRIALIZED ESPIONAGE
- AWARD OF MEDICAL SCHOLARSHIPS
- MED EUWI WATER SUPPLY AND SANITATION, WITH EMPHASIS ON THE POOREST PART OF SOCIETIES INTEGRATED WATER RESOURCES MANAGEMENT, WITH EMPHASIS ON MANAGEMENT OF SHARED WATERS WATER, FOOD AND ENVIRONMENT INTERACTION, WITH EMPHASIS ON FRAGILE ECOSYSTEMS NON-CONVENTIONAL WATER RESOURCES
- POST GRADUATE STUDIES AT THE PROGRAMME SUSTAINABLE AGRICULTURE OF THE MEDITERRANEAN AGRONOMIC INSTITUTE OF CHANIA (CIHEAM)

| ODA granted in the years 2005-2009 |       |        |       |        |       |        |       |        |      |        |        |
|------------------------------------|-------|--------|-------|--------|-------|--------|-------|--------|------|--------|--------|
| year 2                             | 2005  | year : | 2006  | year : | 2007  | year 2 | 2008  | year 2 | 2009 | TOT    | TAL    |
| MEURO                              | MUSD  | MEURO  | MUSD  | MEURO  | MUSD  | MEURO  | MUSD  | MEURO  | MUSD | MEURO  | MUSD   |
| 39.34                              | 48.90 | 28.34  | 35.58 | 26.21  | 35.88 | 25.26  | 36.44 | 1.85   | 2.58 | 121.00 | 159.38 |

Note: Flows recorded for the year 2005 refers to Official Development Assistance (ODA) granted by Greece to Serbia – Montenegro. As from 2009 disbursements for the Kosovo region are reported at separated Tables (see below) after a relevant decision of the DAC/OECD, without implying any legal position regarding Kosovo's status.





| Provision of Viable Solutions at the Refugee Population of Serbia |   |  |  |  |  |
|---|---|--|--|--|--|
| Sponsoring NGO  | European Perspective  |  |  |  |  |
| Implementation venue  | Municipality of Sabac, Serbia   |  |  |  |  |
| Total budget  | 200,000 EURO  |  |  |  |  |
| HELLENIC AID contribution   | 150,000 EURO (75% of total budget)  |  |  |  |  |
| Local partner   | Part of the project was financed by the European Agency for Reconstruction (EAR), the total budget being 772,000 EURO.  |  |  |  |  |
| Project   | Provision of accommodation and financial aid to refugee population of Serbia: construction of a social welfare block of 15 flats, provision of construction materials, purchase of old houses, provision of grants-subsidies to families for income generation and reconstruction of houses. The project was completed in May 2009. |  |  |  |  |





### **KOSOVO**

| Development co-operation grants by kind in 2009 |  |       |       |  |  |  |  |  |
|---|--|-------|-------|--|--|--|--|--|
| No.   | Kind of Aid  | MEURO | MUSD  |  |  |  |  |  |
| 1.  | INVESTMENTS (construction and rehabilitation of various works and infrastructure etc.) | 0,01  | 0,01  |  |  |  |  |  |
| 2.  | PROGRAMME AID (wide-ranging development plans etc.)                                    | 0,00  | 0,00  |  |  |  |  |  |
| 3.  | TECHNICAL CO-OPERATION (experts, equipment, studies, training, scholarships, etc.)     | 22,04 | 30,69 |  |  |  |  |  |
| 4.  | OTHER AID (distress relief, emergency humanitarian aid, etc.)                          | 1,48  | 2,06  |  |  |  |  |  |
|   | TOTAL  | 23,53 | 32,76 |  |  |  |  |  |

|       | Development co-operation grants by sector in 2009      |               |               |  |  |  |  |  |
|-------|--|---------------|---------------|--|--|--|--|--|
|       | Code & Sector of Aid                                   | €             | \$            |  |  |  |  |  |
| 15160 | Human rights   | 148.663,00    | 207.022,70    |  |  |  |  |  |
| 15230 | Participation in international peacekeeping operations | 21.866.688,00 | 30.450.756,16 |  |  |  |  |  |
| 16010 | Social/welfare services                                | 18.465,50     | 25.714,38     |  |  |  |  |  |
| 43081 | Multisector education / training (scholarships)        | 13.584,00     | 18.916,59     |  |  |  |  |  |
| 72010 | Material relief assistance and services                | 1.479.365,00  | 2.060.110,01  |  |  |  |  |  |
|       | TOTAL  | 23.526.765,5  | 32.762.519,84 |  |  |  |  |  |

### Significant projects implemented in 2009

- PROVISION OF TERTIARY SCHOLARSHIPS FOR STUDIES IN GREEK UNIVERSITIES
- ESTABLISHMENT OF A COMMUNITY CENTRE IN VELIKA HOCA-KOSOVO
- MULTI-SECTOR ASSISTANCE FOR THE RETURN OF THE DISPLACED PEOPLE CONTRIBUTION TO THE HUMANITARIAN REPATRIATION OF DISPLACED PEOPLE FROM KOSOVO
- POST-CONFLICT PEACE BUILDING (UN)
  TRAIN THE TRAINERS SEMINAR FOR INTERNATIONAL ORGANISATION FOR MIGRATION (IOM) STAFF
- PROVISION OF HUMANITARIAN AID









|     | Development co-operation grants by kind in 2009  |       |       |
|-----|--|-------|-------|
| No. | Kind of Aid  | MEURO | MUSD  |
| 1.  | INVESTMENTS (construction and rehabilitation of various works and infrastructure etc.) | 0,00  | 0,00  |
| 2.  | PROGRAMME AID (wide-ranging development plans etc.)                                    | 4,20  | 5,85  |
| 3.  | TECHNICAL CO-OPERATION (experts, equipment, studies, training, scholarships, etc.)     | 8,30  | 11,56 |
| 4.  | OTHER AID (distress relief, emergency humanitarian aid, etc.)                          | 0,40  | 0,56  |
|     | TOTAL  | 12,90 | 17,97 |

|       | Development co-operation grants by sector in 2009      |               |               |  |  |  |  |
|-------|--|---------------|---------------|--|--|--|--|
|       | Code & Sector of Aid                                   | €             | \$            |  |  |  |  |
| 11110 | Education policy and administrative management         | 350.000,00    | 487.397,30    |  |  |  |  |
| 11120 | Education facilities and training                      | 350.000,00    | 487.397,30    |  |  |  |  |
| 11320 | Secondary education                                    | 1.000.000,00  | 1.392.563,71  |  |  |  |  |
| 11425 | Imputed student costs                                  | 61.300,00     | 85.364,16     |  |  |  |  |
| 12110 | Health policy and administrative management            | 350.000,00    | 487.397,30    |  |  |  |  |
| 12191 | Medical services                                       | 1.882.410,00  | 2.621.375,85  |  |  |  |  |
| 12230 | Basic health infrastructure                            | 315.000,00    | 438.657,57    |  |  |  |  |
| 12250 | Infectious disease control                             | 250.000,00    | 348.140,93    |  |  |  |  |
| 12281 | Health personnel development                           | 65.000,00     | 90.516,64     |  |  |  |  |
| 14020 | Water supply and sanitation - large systems            | 1.000.000,00  | 1.392.563,71  |  |  |  |  |
| 15151 | Elections  | 100.000,00    | 139.256,37    |  |  |  |  |
| 15170 | Women's equality organisations and institutions        | 120.000,00    | 167.107,65    |  |  |  |  |
| 15230 | Participation in international peacekeeping operations | 6.314.094,00  | 8.792.778,16  |  |  |  |  |
| 31120 | Agricultural development                               | 150.000,00    | 208.884,56    |  |  |  |  |
| 31181 | Agricultural education / training                      | 150.000,00    | 208.884,56    |  |  |  |  |
| 43081 | Multisector education / training (scholarships)        | 43.594,00     | 60.707,42     |  |  |  |  |
| 72040 | Emergency food aid                                     | 400.000,00    | 557.025,48    |  |  |  |  |
|       | TOTAL  | 12.901.398,00 | 17.966.018,67 |  |  |  |  |

#### Significant projects implemented in 2009

- PROVISION OF HIGHER EDUCATION SCHOLARSHIPS FOR STUDIES IN GREEK EDUCATIONAL INSTITUTIONS
- GREEK-USA CO-OPERATION IN AFGHANISTAN PROVISION OF SECONDARY EDUCATION FOR GIRLS
- GREEK-USA CO-OPERATION IN AFGHANISTAN WATER SUPPLY FOR THE CITY OF KABUL
- GREEK-LITHUANIAN CO-OPERATION IN AFGHANISTAN PROVINCIAL RECONSTRUCTION TEAM (PRT) -VACCINATION OF CHILDREN RESIDENT AT THE GHOR PROVINCE TO COMBAT CONTAGIOUS DISEASES, SUCH AS POLIO, TUBERCULOSIS AND OTHERS
- GREEK-LITHUANIAN CO-OPERATION IN AFGHANISTAN PROVINCIAL RECONSTRUCTION TEAM (PRT) SCHOOL BUILDINGS' CONSTRUCTION IN VARIOUS REGIONS OF THE GHOR PROVINCE
- GREEK-ESTONIAN CO-OPERATION IN AFGHANISTAN PROVINCIAL RECONSTRUCTION TEAM (PRT) -CONSTRUCTION OF THE OBSTETRICS HOSPITAL IN THE REGION OF HELMAND PROVINCE GERESHK
- GREEK-ESTONIAN CO-OPERATION IN AFGHANISTAN PROVINCIAL RECONSTRUCTION TEAM (PRT) TRAINING OF A GROUP OF MIDWIVES (10 PERSONS FOR 18 MONTHS)
- GREEK-CZECH CO-OPERATION IN AFGHANISTAN -PROVINCIAL RECONSTRUCTION TEAM (PRT) -RECONSTRUCTION OF TWO MILK COLLECTION CENTERS - LOGAR PROVINCE
- GREEK-CZECH CO-OPERATION IN AFGHANISTAN PROVINCIAL RECONSTRUCTION TEAM (PRT) CONSTRUCTION



- OF AGRICULTURAL AND MECHANICAL HIGH SCHOOL IN POL-E ALAM LOGAR PROVINCE
- GREEK-SPANISH CO-OPERATION IN AFGHANISTAN-PROVINCIAL RECONSTRUCTION TEAM (PRT) HEALTH SECTOR - BADGHIS PROVINCE
- GREEK-SPANISH CO-OPERATION IN AFGHANISTAN PROVINCIAL RECONSTRUCTION TEAM (PRT) EDUCATION SECTOR - BADGHIS PROVINCE
- CONTRIBUTION IN THE FORM OF CO-FUNDING TO PROGRAMMES CARRIED OUT BY HUNGARIAN PROVINCE RECONSTRUCTION TEAMS (PRT'S) - IMPROVING CONDITIONS FOR FEMALE WORK FORCE AND OF THE PRECONDITIONS FOR ENTERING THE LABOUR MARKET
- CONTRIBUTION IN THE FORM OF CO-FUNDING TO PROGRAMMES CARRIED OUT BY HUNGARIAN PROVINCE RECONSTRUCTION TEAMS (PRT'S) - CONSTRUCTION & EQUIPPING OF A MEDICAL CENTER IN POL-E KHOMRI
- CONTRIBUTION IN THE FORM OF CO-FUNDING TO PROGRAMMES CARRIED OUT BY HUNGARIAN PROVINCE RECONSTRUCTION TEAMS (PRT'S) - CONSTRUCTION, REHABILITATION, EQUIPPING, WATER SUPPLY & SANITATION OF SCHOOL BUILDINGS IN THE BAGHLAN REGION
- FINANCIAL SUPPORT TO THE ELECTION SUPPORT TEAM (EST) OF ODIHR IN AFGHANISTAN
- IMPUTED COSTS OF TUITION FOR STUDENTS STUDYING IN GREEK UNIVERSITIES
- POST-CONFLICT PEACE BUILDING (UN)
- PROVISION OF HEALTH CARE SERVICES SUPPLY OF MEDICINES AND PERSONNEL FOR SUPPORTING THE MOBILE SURGERY FIELD HOSPITAL (KIHNE) IN KABUL
- EMERGENCY FOOD AID VIA THE WFP

| ODA granted in the years 2005-2009 |       |        |       |       |       |        |       |        |       |       |       |
|------------------------------------|-------|--------|-------|-------|-------|--------|-------|--------|-------|-------|-------|
| year :                             | 2005  | year : | 2006  | year  | 2007  | year : | 2008  | year 2 | 2009  | TOT   | AL    |
| MEURO                              | MUSD  | MEURO  | MUSD  | MEURO | MUSD  | MEURO  | MUSD  | MEURO  | MUSD  | MEURO | MUSD  |
| 13.90                              | 17.28 | 8.69   | 10.91 | 12.60 | 17.25 | 7.02   | 10.13 | 12.90  | 17.97 | 55.11 | 73.54 |

Greece provides its support to Afghanistan via initiatives that aim at: ending all disputes and hostilities, avoiding of negative consequences resulting from international or regional economic crises and natural disasters, democratization via institutional changes, combating illegal cultivation and trading of narcotics and enhancing gender equality.

In this framework and by following international initiatives that promote progress, reconstruction and stability in countries that need emergency aid, Greece considers Afghanistan as a priority country as regards its development co-operation policy, while it continues to promptly respond to the needs and problems of this country through:

- financial commitments
- participation at peacekeeping and security projects
- implementation of relief assistance projects for the population facing emergency situations.

In particular Greek development co-operation priorities in Afghanistan focus at the sectors of health, training on sanitation issues, women and children protection and culture. Furthermore, other multisector issues are considered such as gender equality, local government, institution building and good governance.

Beyond the activities that are financed through the annual call for proposals, Greece participates at activities of the international community to combat cultivation and dissemination of narcotics in Afghanistan, a problem that constitutes a drawback to the developmental effort of this country. During the informal Ministerial Conference of NATO (Bruxelles 26-1-2007) Greece announced a commitment to contribute the amount of 0.30 MUSD to the UN Counter Narcotics Trust Fund (CNTF). The amount was later disbursed.

The total development assistance granted by Greece to Afghanistan during the period 2002-2008 amounted to 67.08 MEURO. This amount includes financial commitments that Greece undertook during International Conferences for Afghanistan (Tokyo 2002, Berlin 2004, London 2006, Paris 2008) which in total reached 13.00 MEURO.

HELLENIC AID disbursed the following amounts during 2009:

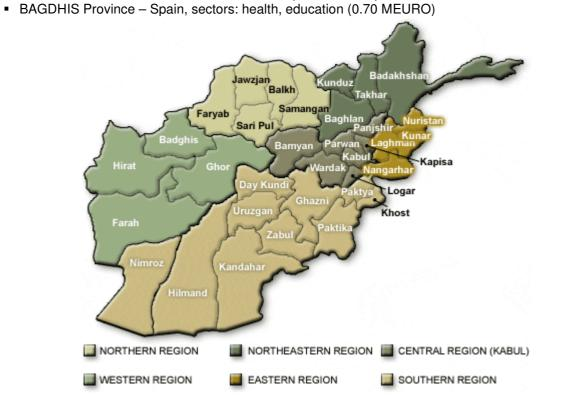


- a) in the framework of co-operation with the Provincial Reconstruction Teams (PRTs) of Afghanistan:
- PRT under Hungarian command of Baghlan province 0.30 MEURO, for the sectors of women capacity building, health and education, in addition to the amount of 0.50 MEURO that had been disbursed in 2008 for activities in the sectors of agriculture, education, water administration and health
- PRT under Lithuanian command of Ghor province 0.50 MEURO for the sectors of health (children vaccination) and education
- PRT under Estonian command of Helmand province 0.30 MEURO for the sector of health
- PRT under Czech command of Lowgar province 0.30 MEURO for the sector of agriculture and agricultural training
- PRT under Spanish command of Badghis province 0.70 MEURO for the sectors of health and education

The following map presents the above mentined activities:

### CO-OPERATION OF GREECE WITH NATO MEMBER STATES IN THE FRAMEWORK OF PRTs IN AFGHANISTAN

- BAGHLAN Province Hungary, sectors: agriculture, water management, women's capacity building, health, education (0.80 MEURO)
- GHOR Province Lithuania, sectors: health, education (0.50 MEURO)
- LOGAR Province Czech Rep., sectors: agriculture, education (0.30 MEURO)
- HELMAND Province Estonia, sector: health (0.30 MEURO)



b) in the framework of co-operation with the World Food Programme (WFP), 0.40 MEURO



c) in the framework of co-operation with the Organisation for Security and Co-operation in Europe (OSCE), for supporting the electoral procedures in August 2009, the amount of 0.10 MEURO.

According to the above, total ODA granted by HELLENIC AID to Afghanistan in 2009 reached 4.60 MEURO.

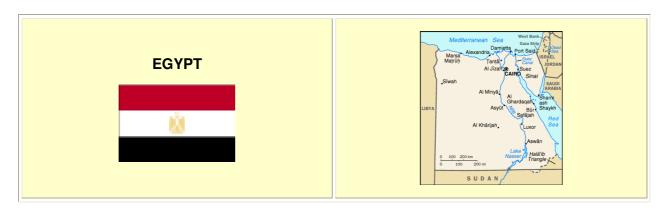
Furthermore, in the framework of HELLENIC AID co-operation with the USA, the former will promptly disburse the amount of 2.00 MEURO as follows:

- secondary level women education, 1.00 MEURO.
- KfW/World Bank project for widening access to drinkable water in Kabul, 1.00 MEURO.
- Provision of a number of scholarships to Afghani students of the American College in Afghanistan to study in Greek Universities.

Co-operation has been anticipated with Germany for the project "Law and Order Trust Fund for Afghanistan" (LOFTA), under the auspices of the UNDP. The grant will reach 0.70 MEURO.







|     | Development co-operation grants by kind in 2009  |       |       |
|-----|--|-------|-------|
| No. | Kind of Aid  | MEURO | MUSD  |
| 1.  | INVESTMENTS (construction and rehabilitation of various works and infrastructure etc.) | 0,00  | 0,00  |
| 2.  | PROGRAMME AID (wide-ranging development plans etc.)                                    | 0,33  | 0,46  |
| 3.  | TECHNICAL CO-OPERATION (experts, equipment, studies, training, scholarships, etc.)     | 9,77  | 13,61 |
| 4.  | OTHER AID (distress relief, emergency humanitarian aid, etc.)                          | 0,16  | 0,23  |
|     | TOTAL  | 10,26 | 14,30 |

|       | Development co-operation grants by sector in 2009      |              |              |  |  |  |  |
|-------|--|--------------|--------------|--|--|--|--|
|       | Code & Sector of Aid                                   | €            | \$           |  |  |  |  |
| 11120 | Education facilities and training                      | 25.000,00    | 34.814,09    |  |  |  |  |
| 11220 | Primary education                                      | 790.814,00   | 1.101.258,88 |  |  |  |  |
| 11320 | Secondary education                                    | 790.814,00   | 1.101.258,88 |  |  |  |  |
| 11425 | Imputed student costs                                  | 1.581.540,00 | 2.202.395,21 |  |  |  |  |
| 14010 | Water resources policy and administrative management   | 5.625,00     | 7.833,17     |  |  |  |  |
| 15130 | Legal and judicial development                         | 100.000,00   | 139.256,37   |  |  |  |  |
| 16010 | Social/welfare services                                | 4.668.658,40 | 6.501.404,26 |  |  |  |  |
| 23030 | Power generation / renewable sources                   | 628.270,50   | 874.906,70   |  |  |  |  |
| 24081 | Education / training in banking and financial services | 278.334,00   | 387.597,83   |  |  |  |  |
| 25010 | Business support services and institutions             | 100.000,00   | 139.256,37   |  |  |  |  |
| 31181 | Agricultural education / training                      | 400.000,00   | 557.025,48   |  |  |  |  |
| 31182 | Agricultural research                                  | 95.700,00    | 133.268,35   |  |  |  |  |
| 41030 | Bio-diversity  | 10.847,50    | 15.105,83    |  |  |  |  |
| 41040 | Site preservation                                      | 200.000,00   | 278.512,74   |  |  |  |  |
| 41081 | Environmental education / training                     | 3.333,33     | 4.641,87     |  |  |  |  |
| 43081 | Multisector education / training (scholarships)        | 382.672,05   | 532.895,21   |  |  |  |  |
| 43081 | Multisector education / training                       | 40.057,00    | 55.781,92    |  |  |  |  |
| 99810 | Sectors not specified                                  | 164.000,00   | 228.380,45   |  |  |  |  |
|       | TOTAL 10.265.665,78 14.295.593,61                      |              |              |  |  |  |  |

### Significant projects implemented in 2009

- SUPPORT TO PRIMARY & SECONDARY SCHOOLS' OPERATION
- PROVISION OF TERTIARY SCHOLARSHIPS FOR STUDIES IN GREEK UNIVERSITIES
- IMPUTED COSTS OF TUITION FOR STUDENTS STUDYING IN GREEK UNIVERSITIES
- ESTABLISHMENT OF A NETWORK FOR STOCK EXCHANGES FOR THE PROVISION OF SERVICES THROUGH INFORMATION TECHNOLOGIES
- SOCIAL WELFARE SERVICES
- MEDIES: A WSSD TYPE II INITIATIVE ON EDUCATION FOR SUSTAINABLE DEVELOPMENT
- SUPPORTING THE ACTIVITIES OF THE MEDWET SECRETARIAT
- ESTABLISHMENT OF A CENTRE OF TECHNOLOGY & SUSTAINABLE DEVELOPMENT IN THE EAST MEDITERRANEAN & THE MIDDLE EAST
- RENOVATION OF A HIGH SCHOOL BUILDING IN ALEXANDRIA
- RECONSTRUCTION OF A BUILDING AND ITS SURROUNDING AREA IN CAIRO
- CONTRIBUTION TO THE PROGRAMME FOR ENHANCING AND FURTHER IMPROVING THE PENAL AND INSTITUTIONAL FRAMEWORK OF LOCAL PARTNERS AND THE EGYPTIAN FOREIGN AND JUSTICE MINISTRIES IN



#### THE FIELD OF COMBATING HUMAN TRAFFICKING

- SPECIALIZATION OF THE BANKING SYSTEM TRAINING OF EMPLOYEES ON ISSUES RELATED TO THE EFFECTIVE MANAGEMENT OF CREDIT CO-OPERATION BETWEEN BANKS AND ENTERPRISES, INTERNAL AUDITING, ITS METHODOLOGY AND IMPLEMENTATION
- TRANSFER OF KNOWLEDGE AND EXPERIENCE TO MEMBERS OF THE CHAMBER OF ALEXANDRIA AND THE EGYPTIAN MARKET IN ORDER TO ESTABLISH PILOT IMPLEMENTATION STANDARDS TRAINING ACTIVITY: "TRANSFER OF KNOW-HOW TO THE COMMERCIAL CHAMBER OF ALEXANDRIA AIMING TO THE INTERNATIONAL DEVELOPMENT OF ITS ENTERPRISES"
- MED EUWI WATER SUPPLY AND SANITATION, WITH EMPHASIS ON THE POOREST PART OF SOCIETIES -INTEGRATED WATER RESOURCES MANAGEMENT, WITH EMPHASIS ON MANAGEMENT OF SHARED WATERS -WATER, FOOD AND ENVIRONMENT INTERACTION, WITH EMPHASIS ON FRAGILE ECOSYSTEMS - NON-CONVENTIONAL WATER RESOURCES
- POST GRADUATE STUDIES AT THE PROGRAMME BUSINESS ECONOMICS AND MANAGEMENT ENVIRONMENTAL MANAGEMENT FOOD QUALITY AND CHEMISTRY OF NATURAL PRODUCTS - SUSTAINABLE AGRICULTURE, OF THE MEDITERRANEAN AGRONOMIC INSTITUTE OF CHANIA (CIHEAM)
- ELECTRONIC ORGANISATION OF AGRICULTURAL SCHOOLS WITH GEO-INFORMATION TECHNOLOGIES IN THE SOUTH - EASTERN MEDITERRANEAN. THE PROJECT GI@MED SEEKS TO ENHANCE MANAGEMENT CAPACITIES OF COMMON RURAL AND ENVIRONMENTAL PROBLEMS THAT ARE DUE TO SIMILAR CLIMATIC FACTORS AND GEOGRAPHIC LOCATION
- SECTORS NOT SPECIFIED

|       | ODA granted in the years 2005-2009 |        |      |       |      |        |       |        |       |       |       |
|-------|------------------------------------|--------|------|-------|------|--------|-------|--------|-------|-------|-------|
| year  | 2005                               | year 2 | 2006 | year  | 2007 | year : | 2008  | year 2 | 2009  | TOT   | AL    |
| MEURO | MUSD                               | MEURO  | MUSD | MEURO | MUSD | MEURO  | MUSD  | MEURO  | MUSD  | MEURO | MUSD  |
| 3.01  | 3.74                               | 2.61   | 3.27 | 5.07  | 6.94 | 8.84   | 12.76 | 10.26  | 14.30 | 29.79 | 41.01 |





| Construction              | Construction & Equipping of a Nursery School in Siwa   |  |  |  |  |  |  |
|---------------------------|--|--|--|--|--|--|--|
| Sponsoring NGO            | HEDA – Humanitarian & Eurocultural Development<br>Association  |  |  |  |  |  |  |
| Implementation venue      | Siwa, Matruh Governorate, Egypt  |  |  |  |  |  |  |
| Total budget              | 70,820 EURO  |  |  |  |  |  |  |
| HELLENIC AID contribution | 53,115 EURO (75% of total budget)  |  |  |  |  |  |  |
| Local partner             | Governorate of Matruh  |  |  |  |  |  |  |
| Project                   | Construction and equipping of a modern ground floor<br>nursery school covering an area of 130m2. It was<br>inaugurated in October 2009 and named "Alexander the<br>Great". It daily accommodates 80 infants living in the<br>surrounding region. |  |  |  |  |  |  |





#### Description of an implemented project

| Construction & Equipping of a Nursery School in Saint Catherine of Sinai |   |  |  |  |  |  |  |
|--|---|--|--|--|--|--|--|
| Sponsoring NGO   | HEDA – Humanitarian & Eurocultural Development<br>Association   |  |  |  |  |  |  |
| Implementation venue   | Saint Catherine region, Sinai Peninsula, Egypt  |  |  |  |  |  |  |
| Total budget   | 70,820 EURO   |  |  |  |  |  |  |
| HELLENIC AID contribution  | 53,115 EURO (75% of total budget)   |  |  |  |  |  |  |
| Local partner  | Holy Convent of Sinai   |  |  |  |  |  |  |
| Project  | Construction and equipping of a modern ground floor nursery school covering an area of 130m2. It was inaugurated in December 2009 and named "Prophet Moses". It daily accommodates 80 infants living in the surrounding region. |  |  |  |  |  |  |





#### PALESTINIAN ADMINISTERED AREAS





|     | Development co-operation grants by kind in 2009  |       |       |
|-----|--|-------|-------|
| No. | Kind of Aid  | MEURO | MUSD  |
| 1.  | INVESTMENTS (construction and rehabilitation of various works and infrastructure etc.) | 0,00  | 0,00  |
| 2.  | PROGRAMME AID (wide-ranging development plans etc.)                                    | 5,12  | 7,13  |
| 3.  | TECHNICAL CO-OPERATION (experts, equipment, studies, training, scholarships, etc.)     | 1,97  | 2,74  |
| 4.  | OTHER AID (distress relief, emergency humanitarian aid, etc.)                          | 0,60  | 0,84  |
| _   | TOTAL  | 7,69  | 10,71 |

|       | Development co-operation grants by sector in 2009         |              |               |  |  |  |  |  |  |
|-------|---|--------------|---------------|--|--|--|--|--|--|
|       | Code & Sector of Aid                                      | €            | \$            |  |  |  |  |  |  |
| 11120 | Education facilities and training                         | 1.436.000,00 | 1.999.721,49  |  |  |  |  |  |  |
| 11425 | Imputed student costs                                     | 1.121.790,00 | 1.562.164,04  |  |  |  |  |  |  |
| 12181 | Medical education/training                                | 25.619,97    | 35.677,44     |  |  |  |  |  |  |
| 12191 | Medical services  | 50.000,00    | 69.628,19     |  |  |  |  |  |  |
| 12230 | Basic health infrastructure                               | 1.426.000,00 | 1.985.795,85  |  |  |  |  |  |  |
| 14010 | Water resources policy and administrative management      | 5.625,00     | 7.833,17      |  |  |  |  |  |  |
| 15130 | Legal and judicial development                            | 150.000,00   | 208.884,56    |  |  |  |  |  |  |
| 15220 | Civilian peace-building, conflict prevention & resolution | 35.000,00    | 48.739,73     |  |  |  |  |  |  |
| 16010 | Social/welfare services                                   | 18.000,00    | 25.066,15     |  |  |  |  |  |  |
| 22040 | Information and communication technology (ICT)            | 10.000,00    | 13.925,64     |  |  |  |  |  |  |
| 31181 | Agricultural education / training                         | 320.000,00   | 445.620,39    |  |  |  |  |  |  |
| 31182 | Agricultural research                                     | 69.300,00    | 96.504,67     |  |  |  |  |  |  |
| 41030 | Bio-diversity   | 10.847,50    | 15.105,83     |  |  |  |  |  |  |
| 41081 | Environmental education / training                        | 3.333,33     | 4.641,87      |  |  |  |  |  |  |
| 43081 | Multisector education / training (scholarships)           | 367.847,51   | 512.251,09    |  |  |  |  |  |  |
| 43081 | Multisector education / training                          | 630,00       | 877,32        |  |  |  |  |  |  |
| 43082 | Research / scientific institutions                        | 43.000,00    | 59.880,24     |  |  |  |  |  |  |
| 51010 | General budget support                                    | 2.000.000,00 | 2.785.127,42  |  |  |  |  |  |  |
| 72010 | Material relief assistance and services                   | 582.989,00   | 811.849,32    |  |  |  |  |  |  |
| 99820 | Promotion of development awareness                        | 20.000,00    | 27.851,27     |  |  |  |  |  |  |
|       | TOTAL   | 7.695.982,31 | 10.717.145,68 |  |  |  |  |  |  |

#### Significant projects implemented in 2009

- PROMOTION OF DEVELOPMENT AWARENESS TO SUPPORT THE PALESTINIAN PEOPLE
- MEDIES IS A WSSD TYPE II INITIATIVE ON EDUCATION FOR SUSTAINABLE DEVELOPMENT
- SUPPORTING THE ACTIVITIES OF THE MEDWET SECRETARIAT
- PROVISION OF A MOBILE UNIT FOR FIRST AID MEDICAL CARE IN THE GAZA STRIP (NORTH) PROVISION OF A MOBILE UNIT FOR FIRST AID MEDICAL CARE IN THE GAZA STRIP (SOUTH)
- FINANCIAL ASSISTANCE FOR HUMANITARIAN ACTIVITIES IN THE GAZA STRIP
- FINANCIAL ASSISTANCE TO RESEARCH/SCIENTIFIC INSTITUTIONS
- FINANCIAL SUPPORT TO DISTRESSED FAMILIES IN THE GAZA STRIP
- SUPPLY OF 15 PERSONAL COMPUTERS TO A SCHOOL IN GAZA
- SUPPLY OF A POWER GENERATOR TO A SCHOOL IN GAZA
- SUPPORTING THE RULE OF LAW
- GENERAL BUDGET SUPPORT



- ENHANCEMENT OF FRIENDSHIP & CO-OPERATION
- FINANCIAL SUPPORT FOR ESTABLISHING TRUST BETWEEN ISRAELIS & PALESTINIANS THROUGH THE "PERES CENTRE FOR PEACE"
- IMPUTED COSTS OF TUITION FOR STUDENTS STUDYING IN GREEK UNIVERSITIES
- PROVISION OF HIGHER EDUCATION SCHOLARSHIPS FOR STUDIES IN GREEK EDUCATIONAL INSTITUTIONS
- PROVISION OF HUMANITARIAN AID
- UPGRADING CAPACITY BUILDING INFRASTRUCTURE TRAINING OF EXPERTS ON OLIVE CULTURE -APPLICATION OF PLANT PROTECTION PROGRAMMES ON OLIVES ADDRESSING OLIVE OIL PRODUCERS IN THE PALESTINIAN ADMINISTERED AREAS
- MED EUWI WATER SUPPLY AND SANITATION, WITH EMPHASIS ON THE POOREST PART OF SOCIETIES -INTEGRATED WATER RESOURCES MANAGEMENT, WITH EMPHASIS ON MANAGEMENT OF SHARED WATERS -WATER, FOOD AND ENVIRONMENT INTERACTION, WITH EMPHASIS ON FRAGILE ECOSYSTEMS - NON-CONVENTIONAL WATER RESOURCES
- PROVISION OF HUMANITARIAN AID TO THE GAZA STRIP VIA THE WFP, AS A RELIEF TO PEOPLE AFFECTED FROM RECENT HOSTILITIES
- FINANCIAL SUPPORT TO UNRWA FOR THE CONSTRUCTION OF A SCHOOL IN BEIT HANOUN GAZA STRIP
- HELLENIC FINANCIAL SUPPORT TO UNRWA FOR THE CONSTRUCTION OF A MEDICAL CARE CENTRE IN RAFAH -GAZA STRIP
- POST GRADUATE STUDIES AT THE PROGRAM BUSINESS ECONOMICS AND MANAGEMENT ENVIRONMENTAL MANAGEMENT - FOOD QUALITY AND CHEMISTRY OF NATURAL PRODUCTS - SUSTAINABLE AGRICULTURE, OF THE MEDITERRANEAN AGRONOMIC INSTITUTE OF CHANIA (CIHEAM)

|                     | ODA granted in the years 2005-2009 |       |           |       |           |       |           |       |       |       |       |
|---------------------|------------------------------------|-------|-----------|-------|-----------|-------|-----------|-------|-------|-------|-------|
| year 2005 year 2006 |                                    | 2006  | year 2007 |       | year 2008 |       | year 2009 |       | TOTAL |       |       |
| MEURO               | MUSD                               | MEURO | MUSD      | MEURO | MUSD      | MEURO | MUSD      | MEURO | MUSD  | MEURO | MUSD  |
| 1.46                | 1.81                               | 4.60  | 5.77      | 2.32  | 3.17      | 4.94  | 7.13      | 7.69  | 10.71 | 21.01 | 28.59 |

#### Description of an implemented project

In the aftermath of the hostilities outbreak, (December 2008) in the Gaza Strip, Greece swiftly responded to international community's appeals by providing emergency humanitarian aid to the affected population of the region.

Initially, two humanitarian missions were organised on the 1<sup>st</sup> of January 2009 and on the 8<sup>th</sup> of January 2009 respectively, transferring more than 41 tons of humanitarian assistance (mainly consisting of blood bottles, blood plasma, serums and medicines) by three C–130 aircrafts. The overall economic value of the above – mentioned aid amounted to 1,10 MEURO.

Another humanitarian mission succeeded on the 20<sup>th</sup> of January 2009 by cargo ship and carried medicines and food aid, that weighted more than 40 tons, in 2 containers.

The final mission was launched on the 1<sup>st</sup> of February 2009 and transferred a total of 145 tons of humanitarian aid, consisting of medicines and food, by cargo ship.

Additionally, Greece conveyed its eagerness to transfer 20 seriously wounded children from the Gaza Strip to Greek hospitals and to also cover the expenses for a respective number of individuals who would escort these Palestinian children.

In this humanitarian spirit, Greece decided to grant in February 2009 the amount of 0,40 MEURO for the Gaza Strip's devastated residents through an emergency food project run by the World Food Programme (WFP).

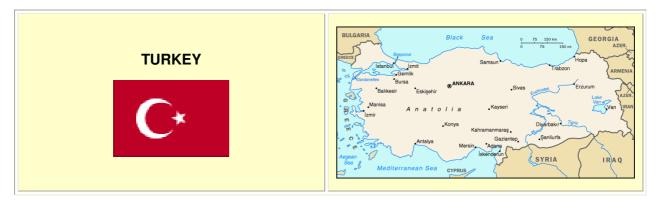




The general Director of HELLENIC AID Ambassador Merkourios B. Karafotias (center), Mrs. Nike-Ekaterini Koutrakou, Director of YDAS-1 Directorate and Mr. Demetrios Dohtsis, Secretary of Embassy B' at the General Director's Office, stand beside containers full of the Greek humanitarian assistance for the Gaza Strip

Finally, given the substantial damages that occurred in the Gaza Strip's social infrastructure (health and education) during the hostilities, Greece set the region as a priority geographical area of Greek development policy in 2009 (see the 2009 call for proposals for the submission of development co-operation projects on behalf of Ministries, NGOs and other agencies).





|     | Development co-operation grants by kind in 2009  |       |      |
|-----|--|-------|------|
| No. | Kind of Aid  | MEURO | MUSD |
| 1.  | INVESTMENTS (construction and rehabilitation of various works and infrastructure etc.) | 0,14  | 0,19 |
| 2.  | PROGRAMME AID (wide-ranging development plans etc.)                                    | 0,56  | 0,79 |
| 3.  | TECHNICAL CO-OPERATION (experts, equipment, studies, training, scholarships, etc.)     | 3,82  | 5,31 |
| 4.  | OTHER AID (distress relief, emergency humanitarian aid, etc.)                          | 0,13  | 0,18 |
|     | TOTAL  | 4,65  | 6,47 |

|       | Development co-operation grants by se                | ctor in 2009 |              |
|-------|--|--------------|--------------|
|       | Code & Sector of Aid                                 | €            | \$           |
| 11120 | Education facilities and training                    | 68.805,67    | 95.816,28    |
| 11220 | Primary education                                    | 971.375,00   | 1.352.701,57 |
| 11320 | Secondary education                                  | 971.375,00   | 1.352.701,57 |
| 11425 | Imputed student costs                                | 864.330,00   | 1.203.634,59 |
| 12181 | Medical education/training                           | 23.534,82    | 32.773,74    |
| 12191 | Medical services                                     | 12.868,50    | 17.920,21    |
| 12220 | Basic health care                                    | 30.000,00    | 41.776,91    |
| 14010 | Water resources policy and administrative management | 5.625,00     | 7.833,17     |
| 16010 | Social/welfare services                              | 1.149,10     | 1.600,19     |
| 16061 | Culture and recreation                               | 472.930,00   | 658.585,16   |
| 22040 | Information and communication technology (ICT)       | 86.192,00    | 120.027,85   |
| 23010 | Energy policy and administrative management          | 8.500,00     | 11.836,79    |
| 23030 | Power generation / renewable sources                 | 95.000,00    | 132.293,55   |
| 25010 | Business support services and institutions           | 200.000,00   | 278.512,74   |
| 31310 | Fishing policy and administrative management         | 2.200,00     | 3.063,64     |
| 33210 | Tourism policy and administrative management         | 50.000,00    | 69.628,19    |
| 41030 | Bio-diversity  | 10.847,50    | 15.105,83    |
| 41040 | Site preservation                                    | 380.000,00   | 529.174,21   |
| 43030 | Urban development and management                     | 28.000,00    | 38.991,78    |
| 43081 | Multisector education / training (scholarships)      | 175.706,21   | 244.682,09   |
| 43081 | Multisector education / training                     | 59.188,00    | 82.423,06    |
| 43082 | Research / scientific institutions                   | 601,64       | 837,82       |
| 99810 | Sectors not specified                                | 117.000,00   | 162.929,95   |
| 99820 | Promotion of development awareness                   | 15.000,00    | 20.888,46    |
|       | TOTAL  | 4.650.228,44 | 6.475.739,35 |

#### Significant projects implemented in 2009

- PROVISION OF TERTIARY SCHOLARSHIPS FOR STUDIES IN GREEK UNIVERSITIES
- IMPUTED COSTS OF TUITION FOR STUDENTS STUDYING IN GREEK UNIVERSITIES
- SUPPORT TO PRIMARY & SECONDARY SCHOOLS' OPERATION
- OCCUPATIONAL PROFICIENCY IN THE DETECTION OF BREAST CANCER ESTABLISHMENT OF AN INTERNATIONAL TRAINING CULTURAL CENTRE FOR SEMINARS & PRODUCTION OF **PUBLICATIONS & RECORDINGS**
- SUPPORTING DEVELOPMENT OF ENDOGENOUS DYNAMICS OF VIABLE TOURIST DEVELOPMENT
- INFORMATION AND COMMUNICATION TECHNOLOGY



- DEVELOPMENT OF AN ACTION PLAN FOR RENEWABLE ENERGY SOURCES
- STUDIES PROGRAMME ON THE MILLENNIUM DEVELOPMENT GOALS
- SCHOOL REPAIRS
- PROVISION OF BASIC HEALTH CARE BY A DOCTOR ON THE ISLAND OF IMROZ
- FINANCIAL SUPPORT TO SMALL MEDIUM BUSINESSMEN FROM IMROZ ISLAND (PHASE A')
- RENOVATION OF A HISTORICAL BUILDING ON THE ISLAND "BUYUK ADA"
- FUNDING OF INFRASTRUCTURE WORKS ON IMROZ ISLAND
- ENHANCEMENT OF CULTURE
- MAPPING AND PLANNING OF RESTORING MOSAICS IN AGIA SOPHIA AND A COMPLETE PROPOSAL FOR PRESERVING AND REPAIRING ITS DOME
- SPONSORING THE ANNUAL ENERGY EDITION WITH THE TITLE "ENERGY VIEW OF BSEC COUNTRIES 2008"
- SUPPORTING THE ACTIVITIES OF THE MEDWET SECRETARIAT
- PROCEEDINGS OF THE 3RD AGRICULTURAL STEERING COMMITTEE & THE GROUP ON FISHERIES AND AQUACULTURE
- 3rd EXPERTS MEETING OF THE COUNTRIES PARTICIPATING IN THE ILAEIRA TRANS-BORDER POLICE COOPERATION INITIATIVE ON ANTI-TRAFFICKING
- AWARD OF MEDICAL SCHOLARSHIPS
- MED EUWI WATER SUPPLY AND SANITATION, WITH EMPHASIS ON THE POOREST PART OF SOCIETIES -INTEGRATED WATER RESOURCES MANAGEMENT, WITH EMPHASIS ON MANAGEMENT OF SHARED WATERS -WATER, FOOD AND ENVIRONMENT INTERACTION, WITH EMPHASIS ON FRAGILE ECOSYSTEMS - NON-CONVENTIONAL WATER RESOURCES
- SECTORS NOT SPECIFIED

| ODA granted in the years 2005-2009 |      |       |           |       |           |       |           |       |       |       |       |
|------------------------------------|------|-------|-----------|-------|-----------|-------|-----------|-------|-------|-------|-------|
| year 2005 year 2006                |      | 2006  | year 2007 |       | year 2008 |       | year 2009 |       | TOTAL |       |       |
| MEURO                              | MUSD | MEURO | MUSD      | MEURO | MUSD      | MEURO | MUSD      | MEURO | MUSD  | MEURO | MUSD  |
| 2.36                               | 2.93 | 2.28  | 2.87      | 2.92  | 3.99      | 3.44  | 4.96      | 4.65  | 6.47  | 15.65 | 21.22 |



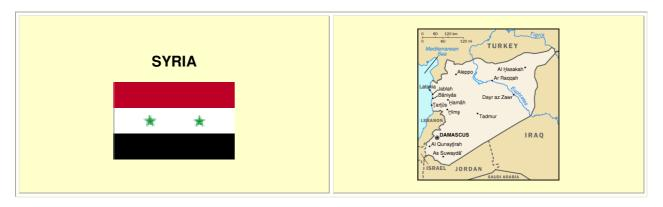


#### Description of an implemented project

#### Renovation of the Heybeliada International Sound Center - Phase A **Sponsoring NGO** Bosporus - Cultural Alliance Implementation venue Heybeliada, Turkey **Total budget** 404,000 EURO **HELLENIC AID contribution** 279,770 EURO (69% of total budget) Local partner NGO "Heybeliada İlmi-i Musiki Derneği" **Project** Renovation and equipping of the two storey building of the Municipal Urban School of Heybeliada Pringiponisa. The renovated building will accommodate the Heybeliada International Training - Cultural Center that will house seminars and produce publications and recordings of Greek and Turkish music. The Center has been included in the agenda of the institution "Istabul 2010 - European Capital of Culture" and will host a series of seminars and activities in December 2010. The project is under way, being implemented in two phases.







|     | Development co-operation grants by kind in 2009  |       |      |
|-----|--|-------|------|
| No. | Kind of Aid  | MEURO | MUSD |
| 1.  | INVESTMENTS (construction and rehabilitation of various works and infrastructure etc.) | 0,00  | 0,00 |
| 2.  | PROGRAMME AID (wide-ranging development plans etc.)                                    | 0,46  | 0,63 |
| 3.  | TECHNICAL CO-OPERATION (experts, equipment, studies, training, scholarships, etc.)     | 3,09  | 4,31 |
| 4.  | OTHER AID (distress relief, emergency humanitarian aid, etc.)                          | 0,46  | 0,65 |
|     | TOTAL  | 4,01  | 5,59 |

|       | Development co-operation grants by sector in 2009      |              |              |  |  |  |  |  |  |
|-------|--|--------------|--------------|--|--|--|--|--|--|
|       | Code & Sector of Aid                                   | €            | \$           |  |  |  |  |  |  |
| 11120 | Education facilities and training                      | 450.000,00   | 626.653,67   |  |  |  |  |  |  |
| 11220 | Primary education                                      | 40.800,00    | 56.816,60    |  |  |  |  |  |  |
| 11320 | Secondary education                                    | 40.800,00    | 56.816,60    |  |  |  |  |  |  |
| 11425 | Imputed student costs                                  | 2.133.240,00 | 2.970.672,61 |  |  |  |  |  |  |
| 11430 | Advanced technical and managerial training             | 8.720,00     | 12.143,16    |  |  |  |  |  |  |
| 12181 | Medical education/training                             | 7.336,76     | 10.216,91    |  |  |  |  |  |  |
| 14010 | Water resources policy and administrative management   | 5.625,00     | 7.833,17     |  |  |  |  |  |  |
| 16061 | Culture and recreation                                 | 194.458,45   | 270.795,78   |  |  |  |  |  |  |
| 21081 | Education and training in transport and storage        | 52.250,00    | 72.761,45    |  |  |  |  |  |  |
| 24081 | Education / training in banking and financial services | 100.000,00   | 139.256,37   |  |  |  |  |  |  |
| 31182 | Agricultural research                                  | 33.000,00    | 45.954,60    |  |  |  |  |  |  |
| 41030 | Bio-diversity  | 10.847,50    | 15.105,83    |  |  |  |  |  |  |
| 43081 | Multisector education / training (scholarships)        | 341.302,24   | 475.285,11   |  |  |  |  |  |  |
| 43081 | Multisector education / training                       | 128.889,00   | 179.486,14   |  |  |  |  |  |  |
| 99810 | Sectors not specified                                  | 464.000,00   | 646.149,56   |  |  |  |  |  |  |
|       | TOTAL  | 4.011.268,95 | 5.585.947,56 |  |  |  |  |  |  |

#### Significant projects implemented in 2009

- SUPPORT TO PRIMARY & SECONDARY SCHOOLS' OPERATION
- PROVISION OF HIGHER EDUCATION SCHOLARSHIPS FOR STUDIES IN GREEK EDUCATIONAL INSTITUTIONS
- IMPUTED COSTS OF TUITION FOR STUDENTS STUDYING IN GREEK UNIVERSITIES
- AWARD OF MEDICAL SCHOLARSHIPS
- FINANCIAL SUPPORT FOR THE CONSTRUCTION OF A SCHOOL IN DAMASKUS VIA THE UNRWA
- VOCATIONAL EDUCATION AND TRAINING IN THE FIELD OF SEA TRANSPORT WHICH TAKES PLACE AT THE GREEK MERCHANT MARINE ACADEMIES
- DOCUMENTATION, CONSERVATION AND PRESENTATION OF A COLLECTION OF THE ARCHAEOLOGICAL MUSEUM OF HAMA - ESTABLISHMENT OF FACILITY AND TRAINING OF LOCAL PERSONNEL
- SUPPORTING THE ACTIVITIES OF THE MEDWET SECRETARIAT
- CALIBRATION PROCEDURES AND SERVICES FOR RADIATION PROTECTION INSTRUMENTS DIAGNOSTIC RADIOLOGY AND RADIOTHERAPY
- PRINCIPLES AND TRANSFER OF KNOW-HOW ON OPTICAL STIMULATED LUMINESCENCE DATING APPLICATIONS OF OSL ETC.
- SPECIALIZATION OF BANKING SECTOR EMPLOYEES ON FINANCIAL MANAGEMENT OF SMEs
- MED EUWI WATER SUPPLY AND SANITATION, WITH EMPHASIS ON THE POOREST PART OF SOCIETIES -INTEGRATED WATER RESOURCES MANAGEMENT, WITH EMPHASIS ON MANAGEMENT OF SHARED WATERS -WATER, FOOD AND ENVIRONMENT INTERACTION, WITH EMPHASIS ON FRAGILE ECOSYSTEMS - NON-



- CONVENTIONAL WATER RESOURCES
  POST GRADUATE STUDIES AT THE PROGRAMME ENVIRONMENTAL MANAGEMENT SUSTAINABLE AGRICULTURE,
  OF THE MEDITERRANEAN AGRONOMIC INSTITUTE OF CHANIA (CIHEAM)
  SECTORS NOT SPECIFIED

| ODA granted in the years 2005-2009 |      |       |           |       |           |       |           |       |       |       |       |
|------------------------------------|------|-------|-----------|-------|-----------|-------|-----------|-------|-------|-------|-------|
| year 2005 year 2006                |      | 2006  | year 2007 |       | year 2008 |       | year 2009 |       | TOTAL |       |       |
| MEURO                              | MUSD | MEURO | MUSD      | MEURO | MUSD      | MEURO | MUSD      | MEURO | MUSD  | MEURO | MUSD  |
| 2.36                               | 2.93 | 2.28  | 2.87      | 2.92  | 3.99      | 3.44  | 4.96      | 4.01  | 5.59  | 15.01 | 20.34 |



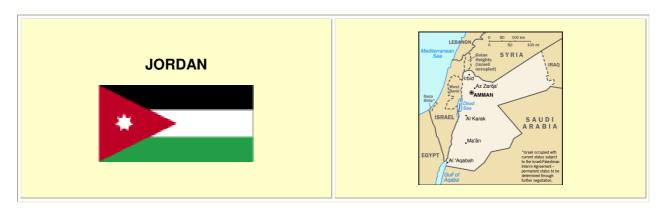


#### Description of an implemented project

| "The Three Hierarchs" – Construction of a School Complex in Aleppo |  |  |  |  |  |  |
|--|--|--|--|--|--|--|
| Sponsoring NGO   | Solidarity - Development Co-operation & Solidarity   |  |  |  |  |  |
| Implementation venue   | Aleppo, Syria  |  |  |  |  |  |
| Total budget   | 1,216,216.22 EURO  |  |  |  |  |  |
| HELLENIC AID contribution  | 900,000 EURO (75% of total budget)   |  |  |  |  |  |
| Local partner  | Holy Metropolis of Aleppo  |  |  |  |  |  |
| Project  | Construction of a school complex composed of two buildings, covering a total area of 2,779.62 m2, accommodating 226 pupils and students of the wider region (kindergarten, primary and secondary schools). |  |  |  |  |  |







|     | Development co-operation grants by kind in 2009  |       |      |
|-----|--|-------|------|
| No. | Kind of Aid  | MEURO | MUSD |
| 1.  | INVESTMENTS (construction and rehabilitation of various works and infrastructure etc.) | 0,70  | 0,97 |
| 2.  | PROGRAMME AID (wide-ranging development plans etc.)                                    | 0,01  | 0,02 |
| 3.  | TECHNICAL CO-OPERATION (experts, equipment, studies, training, scholarships, etc.)     | 2,50  | 3,48 |
| 4.  | OTHER AID (distress relief, emergency humanitarian aid, etc.)                          | 0,00  | 0,00 |
|     | TOTAL  | 3,21  | 4,47 |

| Development co-operation grants by sector in 2009 |  |              |              |  |  |  |  |  |  |
|---|--|--------------|--------------|--|--|--|--|--|--|
|   | Code & Sector of Aid                                   | €            | \$           |  |  |  |  |  |  |
| 11220   | Primary education                                      | 33.230,00    | 46.274,89    |  |  |  |  |  |  |
| 11320   | Secondary education                                    | 33.230,00    | 46.274,89    |  |  |  |  |  |  |
| 11425   | Imputed student costs                                  | 1.507.980,00 | 2.099.958,22 |  |  |  |  |  |  |
| 12181   | Medical education/training                             | 15.231,09    | 21.210,26    |  |  |  |  |  |  |
| 14010   | Water resources policy and administrative management   | 5.625,00     | 7.833,17     |  |  |  |  |  |  |
| 14020   | Water supply and sanitation - large systems            | 700.000,00   | 974.794,60   |  |  |  |  |  |  |
| 15170   | Women's equality organisations and institutions        | 90.000,00    | 125.330,73   |  |  |  |  |  |  |
| 16061   | Culture and recreation                                 | 10.000,00    | 13.925,64    |  |  |  |  |  |  |
| 24081   | Education / training in banking and financial services | 208.334,00   | 290.118,37   |  |  |  |  |  |  |
| 31110   | Agricultural policy and administrative management      | 100.000,00   | 139.256,37   |  |  |  |  |  |  |
| 31182   | Agricultural research                                  | 16.500,00    | 22.977,30    |  |  |  |  |  |  |
| 41030   | Bio-diversity  | 10.847,50    | 15.105,83    |  |  |  |  |  |  |
| 41081   | Environmental education / training                     | 3.333,33     | 4.641,87     |  |  |  |  |  |  |
| 43081   | Multisector education / training (scholarships)        | 362.273,10   | 504.488,37   |  |  |  |  |  |  |
| 43081   | Multisector education / training                       | 115.160,00   | 160.367,64   |  |  |  |  |  |  |
| 43082   | Research/scientific institutions                       | 1.976,70     | 2.752,68     |  |  |  |  |  |  |
|   | TOTAL  | 3.213.720,72 | 4.475.310,83 |  |  |  |  |  |  |

#### Significant projects implemented in 2009

- SUPPORT TO PRIMARY & SECONDARY SCHOOLS' OPERATION
- EXCHANGE OF UNIVERSITY TEACHING STAFF
- PROVISION OF TERTIARY SCHOLARSHIPS FOR STUDIES IN GREEK UNIVERSITIES
- IMPUTED COSTS OF TUITION FOR STUDENTS STUDYING IN GREEK UNIVERSITIES
- AWARD OF MEDICAL SCHOLARSHIPS
- ESTABLISHMENT OF A NETWORK FOR STOCK EXCHANGES FOR THE PROVISION OF SERVICES THROUGH INFORMATION TECHNOLOGIES, LOCALLY AND INTERNATIONALLY - FINANCIAL INFORMATION THROUGH PRESS AGENCIES, REAL TIME INFORMATION ON STOCK EXCHANGE TRANSACTIONS, IMPLEMENTATION OF THE PROTOCOL FIX, ELECTRONIC TRANSACTIONS THROUGH STOCK EXCHANGES
- MEDIES IS A WSSD TYPE II INITIATIVE ON EDUCATION FOR SUSTAINABLE DEVELOPMENT
- SUPPORTING THE ACTIVITIES OF THE MEDWET SECRETARIAT
- HELLENIC FINANCIAL CONTRIBUTION TO THE CONSTRUCTION OF PELLA'S LIBRARY IN N. JORDAN
- INCLUSION OF THE GENDER DIMENSION IN THE JORDANIAN SOCIETY
- DEVELOPMENT AND IMPLEMENTATION OF A MODEL SYSTEM FOR WATER DESALINATION AND PRODUCTION OF DRINKABLE WATER IN JORDANIAN MUNICIPALITIES
- ECONOMIC DEVELOPMENT OF THE AGRICULTURAL SECTOR THROUGH SPECIALIZATION OF EXECUTIVES OF THE



- STATE AGRICULTURAL CREDIT CORPORATION ON PLANNING AND PROGRAMME MANAGEMENT

  MED EUWI WATER SUPPLY AND SANITATION, WITH EMPHASIS ON THE POOREST PART OF SOCIETIES INTEGRATED WATER RESOURCES MANAGEMENT, WITH EMPHASIS ON MANAGEMENT OF SHARED WATERS
- INTEGRATED WATER RESOURCES MANAGEMENT, WITH EMPHASIS ON MANAGEMENT OF SHARED WATERS WATER, FOOD AND ENVIRONMENT INTERACTION, WITH EMPHASIS ON FRAGILE ECOSYSTEMS NON-CONVENTIONAL WATER RESOURCES

| • | POST GRADUATE STUDIES AT THE PROGRAMME BUSINESS ECONOMICS AND MANAGEMENT - SUSTAINABLE |
|---|--|
|   | AGRICULTURE, OF THE MEDITERRANEAN AGRONOMIC INSTITUTE OF CHANIA (CIHEAM)               |

| ODA granted in the years 2005-2009 |      |       |      |       |      |             |      |           |      |       |       |
|------------------------------------|------|-------|------|-------|------|-------------|------|-----------|------|-------|-------|
| year 2005 year 2006                |      |       | 2006 | year  | 2007 | 7 year 2008 |      | year 2009 |      | TOTAL |       |
| MEURO                              | MUSD | MEURO | MUSD | MEURO | MUSD | MEURO       | MUSD | MEURO     | MUSD | MEURO | MUSD  |
| 1.12                               | 1.39 | 1.10  | 1.38 | 3.56  | 4.87 | 2.15        | 3.10 | 3.21      | 4.47 | 11.14 | 15.21 |





#### Description of an implemented project

| Supporting multi Clinic "St. Luke" in Amman |   |  |  |  |  |  |  |
|---|---|--|--|--|--|--|--|
| Sponsoring NGO                              | Doctors of the World  |  |  |  |  |  |  |
| Implementation venue                        | Swifieh region, Amman, Jordan   |  |  |  |  |  |  |
| Total budget                                | 226,666 EURO  |  |  |  |  |  |  |
| HELLENIC AID contribution                   | 170,000 EURO (75% of total budget)  |  |  |  |  |  |  |
| Local partner                               | Medical Association "Saint Loukas", Jordanian Ministry of Health  |  |  |  |  |  |  |
| Project                                     | Provision of equipment and installation of a lift at the "St. Luke" multi Clinic located in Amman. Implementation of the project brought the Clinic into full operation, since until recently it provided its services to minor medical cases only. |  |  |  |  |  |  |







| Development co-operation grants by kind in 2009 |  |       |      |  |  |  |  |  |  |
|---|--|-------|------|--|--|--|--|--|--|
| No.   | Kind of Aid  | MEURO | MUSD |  |  |  |  |  |  |
| 1.  | INVESTMENTS (construction and rehabilitation of various works and infrastructure etc.) | 0,10  | 0,14 |  |  |  |  |  |  |
| 2.  | PROGRAMME AID (wide-ranging development plans etc.)                                    | 0,01  | 0,02 |  |  |  |  |  |  |
| 3.  | TECHNICAL CO-OPERATION (experts, equipment, studies, training, scholarships, etc.)     | 2,72  | 3,79 |  |  |  |  |  |  |
| 4.  | OTHER AID (distress relief, emergency humanitarian aid, etc.)                          | 0,03  | 0,04 |  |  |  |  |  |  |
|   | TOTAL  | 2,86  | 3,99 |  |  |  |  |  |  |

| Development co-operation grants by sector in 2009 |   |              |              |  |  |  |  |  |  |
|---|---|--------------|--------------|--|--|--|--|--|--|
|   | Code & Sector of Aid                            | €            | \$           |  |  |  |  |  |  |
| 11220   | Primary education                               | 292.181,50   | 406.881,35   |  |  |  |  |  |  |
| 11320   | Secondary education                             | 278.581,50   | 387.942,49   |  |  |  |  |  |  |
| 11425   | Imputed student costs                           | 1.538.630,00 | 2.142.640,30 |  |  |  |  |  |  |
| 12181   | Medical education/training                      | 73,35        | 102,14       |  |  |  |  |  |  |
| 16010   | Social/ welfare services                        | 1.723,65     | 2.400,29     |  |  |  |  |  |  |
| 16061   | Culture and recreation                          | 103.591,00   | 144.257,07   |  |  |  |  |  |  |
| 23010   | Energy policy and administrative management     | 8.500,00     | 11.836,79    |  |  |  |  |  |  |
| 23030   | Power generation / renewable sources            | 100.000,00   | 139.256,37   |  |  |  |  |  |  |
| 25010   | Business support services and institutions      | 107.875,00   | 150.222,81   |  |  |  |  |  |  |
| 32130   | SMEs development                                | 70.000,00    | 97.479,46    |  |  |  |  |  |  |
| 33210   | Tourism policy and administrative management    | 41.197,50    | 57.370,14    |  |  |  |  |  |  |
| 43081   | Multisector education / training (scholarships) | 275.863,09   | 384.156,93   |  |  |  |  |  |  |
| 43081   | Multisector education / training                | 18.373,00    | 25.585,57    |  |  |  |  |  |  |
| 43082   | Research / scientific institutions              | 2.247,94     | 3.130,40     |  |  |  |  |  |  |
| 72010   | Material relief assistance and services         | 700,00       | 974,79       |  |  |  |  |  |  |
| 99810   | Sectors not specified                           | 26.000,00    | 36.206,66    |  |  |  |  |  |  |
|   | TOTAL   | 2.865.537,53 | 3.990.443,56 |  |  |  |  |  |  |

#### Significant projects implemented in 2009

- SUPPORT TO PRIMARY & SECONDARY SCHOOLS' OPERATION
- COVERING OVERHEAD EXPENSES OF SCHOOLS
- EXCHANGE OF UNIVERSITY TEACHING STAFF
- PROVISION OF TERTIARY SCHOLARSHIPS FOR STUDIES IN GREEK UNIVERSITIES
- IMPUTED COSTS OF TUITION FOR STUDENTS STUDYING IN GREEK UNIVERSITIES
- AWARD OF MEDICAL SCHOLARSHIPS
- CULTURE & RECRIATION
- DEVELOPMENT OF OCCUPATIONAL QUALIFICATIONS FOR VIABLE TOURISM ENHANCEMENT OF BUSINESS CAPABILITIES OF LOCAL SOCIETIES
- PROMOTING RENEWABLE ENERGY SOURCES & ENERGY SAVING
- ENHANCEMENT OF ENTREPRENEURSHIP, INNOVATION & VOCATIONAL TRAINING
- SPONSORING THE ANNUAL ENERGY EDITION WITH THE TITLE "ENERGY VIEW OF BSEC COUNTRIES 2008"
- DONATION OF PHARMACEUTICAL SUPPLIES
- TRANSFER OF KNOW-HOW RELATED TO THE BEST PRACTICES FOLLOWED IN THE WAY THAT CREDIT GUARANTEE SYSTEMS ARE ORGANISED AND IMPLEMENTED FOR THE EASIER APPROVAL OF LOANS TO SMES SPECIALIZATION ON ISSUES RELATED TO FINANCING PROGRAMMES/PRODUCTS AIMING TO ENHANCE



\_\_\_\_\_

- ENTREPRENEURSHIP TRAINING ACTIVITY: "FINANCING ENTREPRENEURSHIP THE CASE OF CREDIT GUARANTEE SYSTEMS"
- 3rd EXPERTS MEETING OF THE COUNTRIES PARTICIPATING IN THE ILAEIRA TRANS-BORDER POLICE COOPERATION INITIATIVE ON ANTI-TRAFFICKING
- SECTORS NOT SPECIFIED

| ODA granted in the years 2005-2009 |                     |       |      |                     |      |           |      |       |      |       |       |
|------------------------------------|---------------------|-------|------|---------------------|------|-----------|------|-------|------|-------|-------|
| year :                             | year 2005 year 2006 |       |      | year 2007 year 2008 |      | year 2009 |      | TOTAL |      |       |       |
| MEURO                              | MUSD                | MEURO | MUSD | MEURO               | MUSD | MEURO     | MUSD | MEURO | MUSD | MEURO | MUSD  |
| 1.67                               | 2.07                | 1.78  | 2.23 | 1.83                | 2.50 | 2.54      | 3.66 | 2.86  | 3.99 | 10.68 | 14.45 |

#### Description of an implemented project

Until the 2<sup>nd</sup> of November 2009, health services in Ukraine recorded 250,000 cases of patients, who probably fell ill with the new influenza A (H1 N1), while 70 cases of patients were reported as fatal according to the WHO. Indeed, the highest rates of the disease were reported in the western regions of Ukraine. Under the weight of the rapid increase in the number of influenza A (H1 N1) suspected cases, the Ukrainian president (Victor Yushchenko) appealed for international assistance in order to address the spread of the new influenza in his country.

In response to the Ukrainian request for emergency aid, Greece decided to promptly send antibiotic vaccines and medical material to the Ukraine.

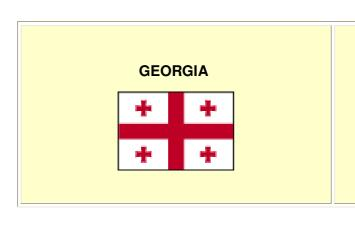
In particular, on the 15<sup>th</sup> of December 2009 medicines and medical material collected by the Greek Ministry of Health and Social Solidarity, were transported by road from Athens to Kiev. Supplies consisted of:

- 150 boxes of Maxidex.
- 1,000 boxes of Tamiflu,
- 20,000 pairs of medical gloves and
- 6,000 pieces of surgical masks,

The total cost of this mission amounted to 0.03 MEURO whereas the above described humanitarian load was delivered to the Ukrainian Ministry of Health through the Greek Embassy in Kiev.

It is worth mentioning that Greece allocated the amount of 0.04 MEURO to Ukraine for the purchase of special protective uniforms for the Ukrainian staff working in emergency response units. This donation came as a response to the torrential floods that struck Ukraine in August 2008.







|     | Development co-operation grants by kind in 2009  |       |      |  |  |  |  |  |  |  |
|-----|--|-------|------|--|--|--|--|--|--|--|
| No. | Kind of Aid  | MEURO | MUSD |  |  |  |  |  |  |  |
| 1.  | INVESTMENTS (construction and rehabilitation of various works and infrastructure etc.) | 0,15  | 0,22 |  |  |  |  |  |  |  |
| 2.  | PROGRAMME AID (wide-ranging development plans etc.)                                    | 0,00  | 0,00 |  |  |  |  |  |  |  |
| 3.  | TECHNICAL CO-OPERATION (experts, equipment, studies, training, scholarships, etc.)     | 2,38  | 3,31 |  |  |  |  |  |  |  |
| 4.  | OTHER AID (distress relief, emergency humanitarian aid, etc.)                          | 0,13  | 0,18 |  |  |  |  |  |  |  |
|     | TOTAL  | 2,66  | 3,71 |  |  |  |  |  |  |  |

| Development co-operation grants by sector in 2009 |  |              |              |  |  |  |  |  |  |
|---|--|--------------|--------------|--|--|--|--|--|--|
|   | Code & Sector of Aid                                   | €            | \$           |  |  |  |  |  |  |
| 11120   | Education facilities and training                      | 55.000,00    | 76591,01     |  |  |  |  |  |  |
| 11220   | Primary education                                      | 40.425,00    | 56.294,39    |  |  |  |  |  |  |
| 11320   | Secondary education                                    | 40.425,00    | 56.294,39    |  |  |  |  |  |  |
| 11425   | Imputed student costs                                  | 1.213.740,00 | 1.690.210,28 |  |  |  |  |  |  |
| 12110   | Health policy and administrative management            | 89.840,00    | 125.107,92   |  |  |  |  |  |  |
| 12230   | Basic health infrastructure                            | 12.000,00    | 16.710,76    |  |  |  |  |  |  |
| 12250   | Infectious disease control                             | 250.000,00   | 348.140,93   |  |  |  |  |  |  |
| 15230   | Participation in international peacekeeping operations | 220.944,00   | 307.678,60   |  |  |  |  |  |  |
| 16061   | Culture and recreation                                 | 91.260,00    | 127.085,36   |  |  |  |  |  |  |
| 23010   | Energy policy and administrative management            | 8.500,00     | 11.836,79    |  |  |  |  |  |  |
| 23030   | Power generation / renewable sources                   | 100.000,00   | 139.256,37   |  |  |  |  |  |  |
| 24081   | Education / training in banking and financial services | 79.827,22    | 111.164,49   |  |  |  |  |  |  |
| 31182   | Agricultural research                                  | 19.800,00    | 27.572,76    |  |  |  |  |  |  |
| 32130   | SMEs development                                       | 80.000,00    | 111.405,10   |  |  |  |  |  |  |
| 43081   | Multisector education / training (scholarships)        | 218.866,88   | 304.786,07   |  |  |  |  |  |  |
| 43081   | Multisector education / training                       | 15.119,00    | 21.054,17    |  |  |  |  |  |  |
| 43082   | Research / scientific institutions                     | 290,47       | 404,50       |  |  |  |  |  |  |
| 72040   | Emergency food aid                                     | 50.000,00    | 69.628,19    |  |  |  |  |  |  |
| 93010   | Refugees in donor countries                            | 67.195,50    | 93.574,01    |  |  |  |  |  |  |
| 99810   | Sectors not specified                                  | 10.000,00    | 13.925,64    |  |  |  |  |  |  |
|   | TOTAL  | 2.663.233,07 | 3.708.721,73 |  |  |  |  |  |  |

#### Significant projects implemented in 2009

- SUPPORT TO PRIMARY & SECONDARY SCHOOLS' OPERATION
- CREATION OF A HEALTHY AND SAFE ENVIRONMENT IN THREE SCHOOLS BY RECONSTRUCTING **INFRASTRUCTURE**
- PROVISION OF TERTIARY SCHOLARSHIPS FOR STUDIES IN GREEK UNIVERSITIES
- IMPUTED COSTS OF TUITION FOR STUDENTS STUDYING IN GREEK UNIVERSITIES
- EXCHANGE OF UNIVERSITY TEACHING STAFF
- PRINTING OF A DICTIONARY LEXICON
- **CULTURE & RECREATION**
- ENHANCEMENT OF THE TECHNICAL INFRASTRUCTURE OF THE MEDICAL CENTRE "HIPPOCRATES" PROMOTING RENEWABLE ENERGY SOURCES & ENERGY SAVING
- MODEL MECHANISM TO LINK COUNTRIES OF ORIGIN & REFUGEES
- **ENHANCEMENT OF CULTURE**



- TRAINING TRAINERS OF THE BANK SECTOR
- SPONSORING THE ANNUAL ENERGY EDITION WITH THE TITLE "ENERGY VIEW OF BSEC COUNTRIES 2008"
- PROVISION OF PERSONNEL FOR MONITORING SERVICES ON BEHALF OF THE UN AND THE EUMM TRAINING OF HEALTH SECTOR EXECUTIVES ON THE ECONOMIC EVALUATION OF HEALTH PROGRAMMES
- TRANSFER OF KNOW-HOW RELATED TO THE BEST PRACTICES FOLLOWED IN THE WAY THAT CREDIT GUARANTEE SYSTEMS ARE ORGANIZED AND IMPLEMENTED FOR THE EASIER APPROVAL OF LOANS TO SMEs
- CONTROL OF HIV/AIDS AND HEPATITIS A-B-C
- EMERGENCY FOOD AID VIA THE WFP
- POST GRADUATE STUDIES AT THE PROGRAMME BUSINESS ECONOMICS MANAGEMENT, FOOD QUALITY AND CHEMISTRY OF NATURAL PRODUCTS OF THE MEDITERRANEAN AGRONOMIC INSTITUTE OF CHANIA (CIHEAM)
- SECTORS NOT SPECIFIED

| ODA granted in the years 2005-2009 |      |       |      |                     |      |       |           |       |       |       |       |
|------------------------------------|------|-------|------|---------------------|------|-------|-----------|-------|-------|-------|-------|
| year 2005 year 2006                |      |       | 2006 | year 2007 year 2008 |      | 2008  | year 2009 |       | TOTAL |       |       |
| MEURO                              | MUSD | MEURO | MUSD | MEURO               | MUSD | MEURO | MUSD      | MEURO | MUSD  | MEURO | MUSD  |
| 1.71                               | 2.31 | 1.76  | 2.20 | 2.51                | 3.43 | 3.10  | 4.47      | 2.66  | 3.71  | 11.74 | 16.12 |





### 2-2 Emergency Humanitarian and Food Aid

#### 2.2.1. Introduction

The ability of a nation to establish a coherent state based on the principles of democracy and good governance in order to respond to the needs of its population is minimized or overwhelmed by natural or humanly caused disasters. Armed conflicts, violation of human rights violent natural disasters, threaten human health, displace populations, split families and destabilize societies, undermine established living standards and in the end eradicate human lives. All countries in the world are potentially candidates to encounter emergency humanitarian situations. It is under these circumstances that humanitarian aid is called upon to respond to the initial urgent needs of the stricken populations and in addition to restore the capability of further development and stability.

#### 2.2.2. Institutional issues

During 2009 the international community repeatedly responded to appeals for emergency humanitarian aid by developing countries, which were caught in severe humanitarian crises, caused by natural disasters or armed conflicts.

Under the International Organisations' co-ordination and guidelines, in particular under those of the United Nations and the European Union, and via co-ordination of its Public Agencies, Greece was yet again among the European countries that sent emergency humanitarian aid for reliving stricken populations.

Following consecutive meetings that took place in 2009 with the competent Agencies such as the Greek Ministry of National Defence (YPEUA), the Greek Ministry of the Interior – General Secretariat of Civil Protection (YPES/GGPP), the Greek Ministry of Health & Social Solidarity (YPYGKA) and the Greek Red Cross, the final version of the Standing Order 5-4/2009 was issued on the "Procedures of Humanitarian Aid Provision Abroad", which describes the competences of each Agency and the procedure of aid provision to developing countries that face humanitarian crises.

Within this framework Greek Authorities follow closely and continuously the operations of the two international Co-ordinating Centres, one under the auspices of NATO (Euro-Atlantic Disaster Response Coordination Center – EADRCC) and the second in the framework of the EU (Monitoring Information Center – MIC). These centres disseminate information on the situation in stricken areas, send experts in the field to undertake disaster evaluation, collect information from their local Offices – if there are any at the vicinity – and record the needs of the affected population. They also record humanitarian aid offered by various donor countries and co-ordinate efforts for the transportation of aid.

On the basis of the above mentioned true time electronically disseminated information and further assessments of the Greek Authorities located at the stricken areas that also follow progress of events and participate at on the spot Co-ordinating Bodies and Committees, the Greek internal mechanism for the provision of humanitarian aid to third countries is set in motion, according to Standing Order No. 5-4/2009 on "Procedures of Humanitarian Aid Provision Abroad". Furthermore, at an internal level, the information provision and co-operation with humanitarian NGOs and Authorities mechanism is set in motion on a 24 hour basis. All are informed in respect of appeals and responses to the crises, in order to achieve the best possible co-ordination of aid.



According to the above, following a Ministerial Decree of the Minister of Foreign Affairs, in co-operation with the competent Ministries for the occasion YPES/GGPP, YPEUA and YPYGKA, Greece sends humanitarian aid in kind considering the nature of appeals and always in the framework of the "Good Humanitarian Donorship Principles".

Moreover, in 2009 Law 3741/6-2-2009 was issued that refers to the ratification of the framework agreement between Greece and the Food and Agricultural Organisation (FAO). This framework agreement anticipates close co-operation between FAO and Greece at the sector of food security via the implementation of relevant projects by FAO in the following countries: Egypt, Ethiopia, Albania, Armenia, Georgia, Congo Dem. Rep., Moldova and the Ukraine. Lastly, it leaves open the possibility of extending this co-operation to other geographical regions that may be proposwd by Greece to FAO, since it is Greece that takes up the responsibility of supporting implemented projects, either financially or in kind.

#### 2.2.3. An outline of Greek humanitarian aid in 2009

Greek humanitarian aid is divided into four categories of financial flows, namely (i) the emergency humanitarian aid which takes the form of humanitarian and food missions to countries and regions in need, (ii) and (iii) the multilateral and multi-bilateral aid which is channeled to developing countries through International Organisations and (iv) bilateral aid which reaches directly developing countries.

The difference between multilateral and multi – bilateral aid lays in the fact that the latter is allocated to specialised international agencies for assisting specific developing countries or sectors, defined in advance by the donor country and taking into account international appeals. On the contrary, in the case of multilateral aid, the international agency is fully entitled by the donor country to decide on the purpose of financial contribution as well as on the means of channeling aid.

#### 2.2.3.1. An outline of the main Greek humanitarian and food aid missions in 2009

#### Humanitarian crisis in the Gaza Strip

(see activities above – Chapter 2.1)

#### Humanitarian crisis in Zimbabwe

Over the period 2008–2009, Zimbabwe was found in a precarious position due to the cholera epidemic that struck its population. It is indicative that the World Health Organisation (WHO) reported that 79,613 individuals fell ill, probably with cholera and estimated that 3,731 out of them died of cholera complications within the period from August 2008 to February 2009. This latest cholera epidemic (two severe cholera outbreaks preceded in 1999 and 2002) came to deteriorate the food crisis that has hit Zimbabwe since 2002.

Given the urgent need for combating the cholera epidemic in Zimbabwe, Greece sent humanitarian aid in kind by cargo ship, which departed from Piraeus on the 6<sup>th</sup> of February 2009. In particular, the Ministry of National Defence in co-operation with the Ministry of Foreign Affairs forwarded 45 tons of food aid (rice, wheat, food) as well as water purification tablets in two containers. The total cost of this humanitarian mission, including transport costs, amounted to 0.10 MEURO. A second humanitarian mission followed by cargo ship and transferred 24 tons of food aid (consisting of rice, olive oil, sugar, tea and high energy biscuits) and water purification tablets in two containers. The cost of the second mission amounted to 0.10 MEURO.

Greece's contribution was not only expressed in the form of humanitarian aid in kind. It also included the donation of 0.25 MEURO for funding the WHO's health and safe drinking water



projects in Zimbabwe. Furthermore, the amount of 0.65 MEURO was donated to the WFP for assisting the most vulnerable population groups that had been directly affected by the cholera epidemic and the long lasting food crisis.

Overall, Greece allocated the amount of 1.11 MEURO to Zimbabwe in 2009.

#### Humanitarian crisis in Ukraine

(see activities above – Chapter 2.1)

#### Humanitarian mission for Somali refugees living in Djibouti

On the 5<sup>th</sup> of March 2009 the Hellenic Air Force, in response to a request submitted by the Patriarchate of Alexandria to the Greek Ministry of Foreign Affairs, sent to Djibouti a C-130 aircraft that transferred medicines (antibiotics, pain relief pills, anti-inflammatory, anti-tuberculosis and immune adjuvants) as well as medical equipment (stethoscopes, blood pressure monitors, a portable cardiograph and an ophthalmoscope) having a total cost of 0.02 MEURO. This humanitarian aid targeted Somali refugees who have swarmed to Djibouti due to the long lasting civil war that has plagued Somalia since 1991. Moreover, in the context of this long term humanitarian crisis that affects Djibouti, Greece granted the amount of 0,10 MEURO for financially reinforcing the WFP's food interventions in this country.

#### 2.2.3.2. Multilateral and multi-bilateral humanitarian aid

During 2009 Greece channelled multilateral and multi – bilateral humanitarian aid to developing countries through the following International Organisations and United Nations' specialised Agencies and Funds:

- United Nations High Commissioner for Refugees (UNHCR),
- Organisation Internationale de la Francophonie (OIF),
- World Food Programme (WFP),
- Central Emergency Response Fund (CERF),
- United Nations Children Fund (UNICEF),
- Office for the Coordination of Humanitarian Affairs (OCHA),
- International Organisation of Migration (IOM),
- World Health Organisation (WHO),
- United Nations Office on Drugs and Crime (UNODC).
- World Meteorological Organisation (WMO),
- Intergovernmental Authority on Development (IGAD).
- International Campaign to Ban Landmines (ICBL),
- United Nations Trust Fund for Human Security (UNTFHS) and
- International Fund for Agricultural Development (IFAD).

As regards the distribution of Greek multilateral and multi – bilateral humanitarian aid to developing countries, the following amounts are indicative of Greece's commitment to international cooperation:

- 3.00 MEURO were granted to the WFP (recipients: Afghanistan, Pakistan, Kyrgyz Republic, Armenia, Georgia, Ethiopia, Somalia, Djibouti, Senegal, Kenya, Congo Dem. Rep., Zimbabwe and Sudan),
- 0.78 MEURO were granted to UNCHR for funding activities for the protection of refugees,
- 0.44 MEURO were granted to the OIF for assisting activities on good governance and gender equality taking place in Greece's priority countries in Africa,
- 0.40 MEURO were granted to the WFP as relief aid to the population affected by recent hostilities in the Gaza Strip.
- 0.35 MEURO were granted to CERF,



- 0.20 MEURO were granted to UNICEF for aid provision to countries at the Horn of Africa.
- 0.18 MEURO were granted to the Greek branch of IOM for funding activities against human trafficking,
- 0.10 MEURO were granted to UNODC for further assisting improvements in Egypt's institutional framework on combating human trafficking and
- 0.10 MEURO were granted to OCHA for providing emergency aid to Yemen.

#### 2.2.3.3. Bilateral humanitarian aid

Greek bilateral humanitarian aid in 2009 included interventions in the following countries:

- 0.04 MEURO were provided to the Palestinian Administered Areas for assisting humanitarian interventions in the Gaza Strip,
- 0.14 MEURO were donated to Vietnam for assisting a livestock improvement project, for purchasing and distributing wheelchairs to disabled persons and for supporting dioxin victims.
- 0.03 MEURO were granted to Kenya for the financial assistance of the local Bama community,
- 0.10 MEURO were granted to Pakistan as financial assistance for the displaced populations of the Swat valley,
- 0.002 MEURO were granted to Peru for purchasing blankets and food for residents of Southern mountainous areas that were affected by freezing temperatures,
- 0.01 MEURO were granted to Malawi for funding humanitarian interventions through a charity, namely "Sunrise Elderly and Orphan Care Trust" and
- 0,10 MEURO were granted to Philippines for humanitarian activities.

It must be noted that the above mentioned activities were selected in order to be funded on the basis of the following criteria:

- In accordance with the principles of humanity, impartiality, neutrality and independence, as defined by the "Principles and Good Practice of Humanitarian Donorship".
- Following international appeals (flash appeals) for combating humanitarian crises or natural disasters.
- In accordance with the annual call for proposals, for the submission of development co-operation projects on behalf of Ministries, NGOs and other agencies that sets specific priority geographical areas and sectors of the Greek development policy.

#### 2.2.4. Human rights

A major area of activity of Greek humanitarian aid is human rights protection and especially human security protection, as is formally expressed in the annual call for proposals for the submission of development co-operation projects on behalf of Ministries, NGOs and other Agencies. It is significant that "human security with an emphasis upon activities to combat human trafficking" is included in the seven (7) priority sectors, which were set by the annual call for proposals.

In particular, Greek contributions to International Organisations for funding activities aiming at combating human trafficking amounted to 0.51 EURO in 2009, whereas the respective amount to Greek NGOs amounted to 0.45 EURO. Greek contributions to International Organisations financed the following activities:

- 0.10 MEURO were donated to UNODC for assisting further improvement of Egypt's institutional and penal framework of local partners and the Ministries of the Interior and Justice on combating human trafficking.
- 0.11 MEURO were offered to UNICEF Greece for funding public awareness campaigns on combating human trafficking. Specifically, UNICEF's National Committee in Greece in co-operation with the Ministry of Foreign Affairs launched a campaign




entitled "International crisis, children trade and trafficking in the world" that was presented to the public in the Greek Ministry of Foreign Affairs' "Yannos Kranidiotis" conference hall on the 16th of July 2009.

- 0.12 MEURO were granted to the Greek branch of IOM for the conduct of a training seminar in Chalkidiki (10-12/4/2009) as well as conference in Kallithea Kassandra of Chalkidiki (10/12/2009) in collaboration with the Greek Association of Judges and Prosecutors. Some three hundred judges and prosecutors took part at this seminar and received information by experts on combating of human trafficking issues (human trafficking in human beings). Similarly, judges and experts in the field of combating human trafficking participated at a conference entitled "Illegal human trafficking, trade in human beings and electronic crime".
- 0.18 MEURO were offered to the Greek branch of IOM for enhancing its efforts of combating human trafficking during 2009.

Contributions to NGOs for funding activities related to combating human trafficking, were disbursed as follows:

• 0.14 MEURO were approved for funding the project "NATHALIE III – Protection of children of Albanian origin which are subject to neglect or exploitation" implemented by NGO "ARSIS – Social Organisation for Youth Support". This project constitutes a follow – up activity to earlier cross – border activities undertaken for the protection of women and children, facing the risk of exploitation. In particular, this project anticipates for the operation of a shelter in Thessaloniki, a day centre in Tirana that will offer psychological counseling to children, as well as the launch of a public awareness campaign on human trafficking.



The entrance of the Day Center in Tirana of NGO "ARSIS – Organisation for Supporting the Youth" – project for combating trafficking and protecting children in Albania "NATHALIE III" co-financed by HELLENIC AID

■ 0.09 MEURO were approved for funding the project, "ARIADNI Network — Development of a website and exchange of good practices and public awareness on



combating human trafficking in South - Eastern Europe" implemented by NGO "Human Rights Defence Centre" (KEPAD). This project aims at further developing the already functional website of "ARIADNI Network", the issuing of a good practices manual on combating human trafficking and conducting of a series of awareness raising campaigns on informing vulnerable population groups about human trafficking.

• 0.15 MEURO were approved for funding the project "Legal, psychological and social counseling to foreign victims of trafficking, stateless foreigners arriving in Greece and foreigners suffering from HIV/AIDS", implemented by NGO "Greek Council for Refugees". The project anticipates for the provision of legal counseling and assistance before the competent administrative authorities or courts, as well as psychological and social counseling to stateless foreigners or trafficking victims.

At this point, it must be mentioned that apart from funding activities for combating human trafficking, the Greek Ministry of Foreign Affairs showed interest for a series of issues that are closely linked with human trafficking by participating, along with national or international agencies, in relevant meetings.

In Chania of Crete (17-18/09/2009) the third international meeting of experts in the context of "ILAEIRA" Plan (Inter – service action plan on combating women and children trafficking – an initiative undertaken by the former Ministry of Public Order and the Hellenic Police). In particular, representatives from

- all competent ministries
  - Justice
  - Foreign Affairs
  - Health and Social Solidarity
  - Finance
  - Education
  - Employment and Social Protection
  - Mercantile Marine
  - Aegean and Island Policy
- Embassies of the United Kingdom and the United States of America
- prosecuting authorities
- police services and
- Greek local Authorities

took part in this meeting.

Moreover, experts were present at this international meeting from:

- twenty (20) European countries (Portugal, Turkey, Italy, Albania, Cyprus, Bosnia Herzegovina, Hungary, Moldova, FYROM, Austria, Serbia, Slovenia, Russia, Ukraine, France, Croatia, Montenegro, Finland, Bulgaria and Romania) and
- five (5) international agencies (Europol, Interpol, Eurojust, Frontex and Seci)

Lastly, on the 2<sup>nd</sup> of December 2009 a workshop entitled "Preventing and combating trafficking of Nigerian girls and women in Greece" was hosted by the Greek Ministry of Foreign Affairs and organised by the United Nations Interregional Crime and Justice Research Institute (UNICRI).



### 2-3 Public Opinion, Information and Development Education

Within the framework of the Greek International Development Co-operation policy, YDAS-4 Directorate of HELLENIC AID undertook, *inter alia*, the following activities in 2009, regarding the mobilization of civil society, awareness raising and promotion of volunteerism:

#### 2.3.1. Organization of and participation in national and international events

#### **European Development Days 2009 (Stockholm, 22-24 October 2009)**

Hellenic Aid co-ordinated the Greek participation in the «European Development Days 2009», organised by the European Commission in Stockholm.

The general topic was "Citizens and Development" with emphasis on democratic society and climate change.



The Greek stand presented the main geographical and sectoral priorities of the Greek international development assistance policy, with emphasis on selected activities initiated by the Ministry of Foreign Affairs, related to:

- the environment.
- climate change and
- renewable energy sources.


A special video highlighted the most important humanitarian and developmental activities of Greece in the world.

Visitors were handed out informative booklets on Greek development assistance policy as regards environmental sustainability and a DVD presenting the documentary "Qadir: An



\_\_\_\_\_

Afghan Ulysses". The later was a development education project, co-financed by HELLENIC AID, seeking to raise awareness on immigration issues.






Hellenic Aid stand, 74th Thessaloniki International Exhibition, September 2009



During the Thessaloniki International Exhibition, HELLENIC AID organized a special promotion stand in the aforesaid exhibition area.

### Special Album edition: "Greece: Power of Humanity and Solidarity in the Developing World", September 2009

HELLENIC AID undertook the publication of a bilingual special album edition entitled "Greece: Power of Humanity and Solidarity in the Developing World". The Album includes a presentation of the basic parameters of the Greek policy for development co-operation and assistance. It illustrates briefly the major development and humanitarian programmes and development education activities, as well as the initiatives on environment and climate change.



The album presents also relevant photographic material and was widely distributed during the 74th Thessaloniki International Exhibition.

### 2.3.2. Other activities aiming at development education, awareness raising and volunteerism promotion

#### **Development Education Material "Against the Stream", November 2009**

The production of Development Education Material "Against the Stream" was part of a development education project, entitled "Against the stream. Access in food. Nonnegotiable human right/Planet in crisis - Students of World in action! ", co-financed by HELLENIC AID and implemented by NGO "Action Aid".

It is an innovative educational material that includes a book of activities, an educational film in DVD form and an interactive map - poster for the primary education pupils. The educational material seeks to raise awareness among students and high school teaching staff on the issues of climate change and the consequences upon people's lives in developing countries, in relation to access to food and water.






The educational material was distributed since November 2009 to all Greek Elementary Schools (5,526 Public and Private), to the Directorates of Environmental Education of First Degree Education Offices (213 parcels) and to the Centers of Environmental Education (41 parcels). It was also uploaded in electronic form at the NGOs official site.






#### **Development Youth Prize 2009, October 2009**

HELLENIC AID undertook to plan promotional activities for the Competition entitled "Development Youth Price 2008-2009" targeting the Greek student and educational communities. This is an art competition (multimedia presentation, poster or photograph) among students from EU Member States' schools with emphasis on sustainable development in Africa and specifically on the issues of climate change, water and energy and sustainable tourism.





The competition was organised for third consecutive year from the European Commission, in co-operation with the European Schoolnet (EUN), aiming at promoting the idea of international development co-operation to young people. The selection of national winners took place in September 2009, while the awarding ceremony took place in Stockholm, in October 2009, in the framework of the European Development Days.





### Memorandum of Understanding between the Ministry of Foreign Affairs and the Local Union of Municipalities and Communities of Attica (T.E.D.K.N.A.) February 2009

The Ministry of Foreign Affairs has consciously enhanced its co-operation relations with Local Authorities, aiming at improving long term effective management and responsiveness to international humanitarian crises. Considering the ever rising interest of individuals as well as that of many Greek Municipalities to collect donations in kind, at various points in time, the Ministry of Foreign Affairs and the Local Union of Municipalities and Communities of Attica (T.E.D.K.N.A.) signed (February 2009) a relevant Memorandum of Understanding.



By this Memorandum the two signatories pledge to take co-ordinated action towards humanitarian crises. Moreover, in this framework, HELLENIC AID has already planned and implemented in Municipalities and Communities of Attica, a public information campaign that aims at raising public awareness - especially of the younger population - and also at promoting the idea of volunteerism in relation with humanitarian assistance. T.E.D.K.N.A. is willing to transfer the necessary information and know-how of HELLENIC AID to the competent Agencies of Local Authorities and Bodies and their citizens, by organising teams of volunteers.



\_\_\_\_\_

# - 3 -

## CHAPTER THREE

# DEVELOPMENT ASSISTANCE STATISTICS





### 3-1 Official Development Assistance – International Flows

Total ODA granted to developing countries in 2009 by member states of the DAC rose slightly by 0.7% (constant prises) in relation to the previous year and reached 119.6 BUSD, while ODA/GNI ratio (Gross National Income) for all member states was 0.31%. It is important to note that ODA granted to Africa rose, in relation to 2008, by 3% (constant prises) reaching 28 BUSD, whereas 25 BUSD were absorbed in Sub-Saharan Africa, thus raising ODA granted to this geographical region by 5.1% in relation to the previous year.

The largest, by volume, ODA donors in 2009 were the United States, France, Germany, the United Kingdom and Japan, while five countries exceeded the UN target of 0.7% of GNI (Denmark, Luxembourg, the Netherlands, Norway and Sweden).

The combined ODA of the DAC members that are also EU members (15 members), decreased slightly, in relation to the previous year, by 0.2% in real terms to 67.1 BUSD (56% of all DAC members' ODA). As a share of GNI, ODA from DAC-EU members rose to 0.44%. Aid rose in: Belgium, France, Denmark, United Kingdom, Luxemburg, Sweeden and Finland, while aid fell in: Austria, Germany, Ireland, Italy, the Netherlands, Portugal, Spain and Greece (-12% that reflects ODA cuts due to fiscal difficulties). Net ODA granted by the European Commission rose by 4.4% in real terms to 15.0 BUSD.

Aid granted in 2009 by other DAC/OECD donors, not EU members, rose as follows: USA (5.4%), Republic of Korea (13.5%), Norway (17.3%) and Switzerland (11.5%), while it fell in Japan (-10,7%), Australia (-1,4%), Canada (-9,5%) and New Zealand (-3,2).

ODA granted by other non member states of the DAC/OECD in 2009 rose as follows: Hungary (21.7%), Poland (13.2%), Turkey (2.1%), while it fell in the Czech Republic (-4,7%), Iceland (-11,7%) and Slovakia (-18,9%).

DAC member states proceded in previous years to various statements – commitments, to increase their development aid from 80 BUSD in 2004 to 130 BUSD in 2010 (at constant 2004 prices). Since then, according to OECD estimations, donors' commitments for 2010 have been reduced to 126 BUSD due to the economic crisis and GNI reductions. While most DAC/OECD member states have maintained their commitments for 2010, others, including some large donors, have reduced or postponed the pledges they made for this year. According to OECD estimations:

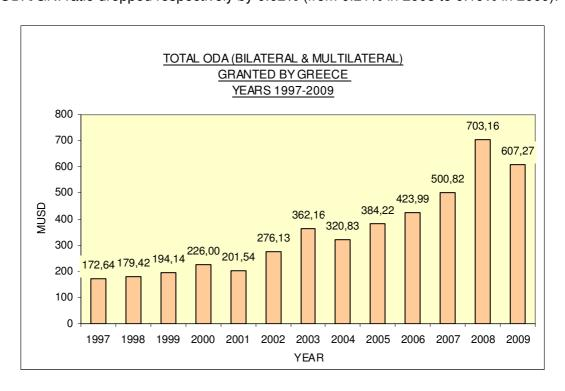
- the overall expected ODA level for 2010 is estimated at 108 BUSD (at constant 2004 prices), with the ODA/GNI ratio rising over the same period to 0.32%. The shortfall is 18 BUSD and will mostly affect Africa
- expressed in 2009 prices, projected 2010 ODA is estimated at 126 BUSD, representing an increase of 6 BUSD over 2009.



### 3-2 Official Development Assistance of Greece

The following is reported as regards Greece (see GRAPH [B1]):

• Total (bilateral and multilateral) ODA granted by Greece in 2009 reached 607.27 MUSD or 436.08 MEURO, that is 0.19% of GNI (GNI 2009 = 321,595.88 MUSD or 230,938.00 MEURO according to data from the Ministry of Finance from 1-6-2010). Multilateral ODA reached 310.33 MUSD or ή 222.85 MEURO, while bilateral ODA amounted to 296.94 MUSD or 213.23 MEURO. In relation to 2008, total Official Development Assistance of Greece was reduced by 95.89 MUSD or 68.86 MEURO (approximately 15.7%), while ODA/GNI ratio dropped respectively by 0.02% (from 0.21% in 2008 to 0.19% in 2009).

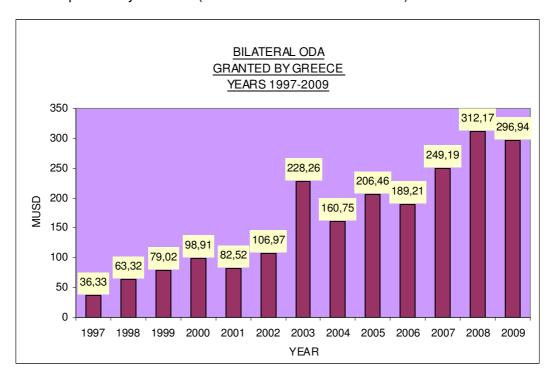


- Specifically, the above mentioned reduced ODA disbursements were due to diminished flows granted to International Organisations, as well as reductions in Technical Cooperation and Emergency Assistance funds.
- According to DAC/OECD estimations some DAC-EU donors will surpass in 2010 the goal they set in 2005 (i.e. to reach a collective total of 0.56% of GNI in net ODA for that year, with a minimum country target of 0.51%), Sweden (1.01%), Luxembourg (1.00%), Denmark (0.83%), the Netherlands (0.8%), Belgium (0.7%), the United Kingdom (now estimated at 0.6%), Finland (0.56%), Ireland (0.52%) and Spain (0.51%), while others will not reach the target: France (0.46%), Germany (0.40%), Austria (0.37%), Portugal (0.34%), Greece (0.21%), and Italy (0.20%).
- According to OECD statistical data for the year 2009 (see ANNEX [IV]), Greece is ranked 20th among 23 DAC member states (on 1-1-2010 the Rep. of Korea became a member of the DAC) in respect of both ODA volume granted (607.27 MUSD) and ODA/GNI ratio (0.19%). In 2008 Greece was ranked 19th in both categories, but among 22 member states.



### 3-3 Bilateral Official Development Assistance of Greece

Total bilateral ODA granted in 2009 by Ministries, Legal Bodies, Universities, NGOs etc. reached 296.94 MUSD or 213.23 MEURO, that is 0.09% of GNI reduced by 15.23 MUSD in relation to the previous year 2008 (312.17 MUSD or 0.09% of GNI).



It is important to note the significant in recent years increase of aid granted by Greece to special categories of countries.

to Least Developed countries (LDCs)

year 2008 = 25.96 MUSD,

year 2009 = 28.97 MUSD, a rise of 11.5%

to African countries

year 2008 = 44.28 MUSD,

year 2009 = 46.40 MUSD, a rise of 4.7%

to Afghanistan

year 2008 = 10.13 MUSD,

year 2009 = 17.97 MUSD, a rise of 77%

to Sub-Saharan Africa (stable flows)

year 2008 = 24.85 MUSD,

year 2009 = 23.87 MUSD

#### Tied and Untied Aid

Excluding technical co-operation and administrative costs:

"untied aid": 41.99 MUSD

"partially untied aid": 0.09 MUSD

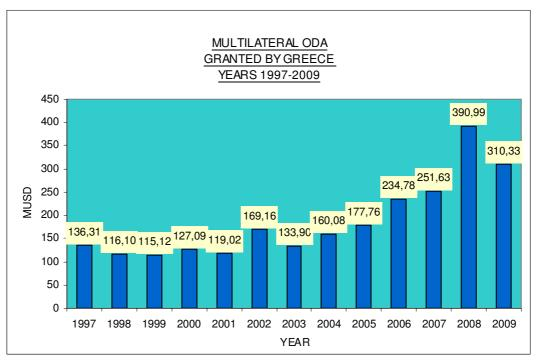
"tied aid": 42.26 MUSD

of which "aid in kind": 42.20 MUSD

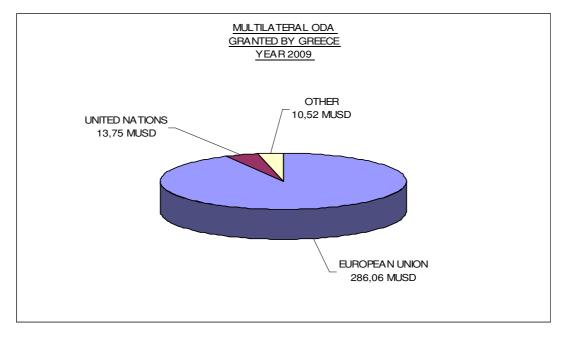


### 3-4 **Multilateral Official Development Assistance of Greece**

Total multilateral ODA subscriptions of Greece to International Organisations in the year 2009 amounted to 310.33 MUSD or 222.85 MEURO (0.10% of GNI, 51% of total bilateral and multilateral ODA), reduced by 80.66 MUSD in relation to the previous year 2008 (390.99 MUSD)



Greek multilateral aid is granted primarily through three sources, namely, the European Union, the United Nations and International Financing Organizations including the World Bank, among which is the World Bank. Specifically, subscriptions were paid to the following International Organisations:





### 3-5 Special Account of Article 18 paragraph 6 of Law 2731/1999

At the beginning of fiscal year 2009 (1-1-2009) the starting balance of the Special Account was 4,286,599.74 EURO. During 2009, the account's two new inflows amounted to 1,150 EURO in total, while there were no disbursements. Consequently, the available balance on 31-12-2009 was 4,287,749.74.



#### Note 1:

- See TABLES [1] & [2] for aid granted by Greece during the years 1997-2006
- See GRAPH [C] for aid granted by Greece by geographical region in 2009
- See GRAPH [D] for aid granted by Greece by kind in 2009
- See GRAPH [E] for aid granted by Greece by sector in 2009
- See TABLE [5] for aid granted by Greece by sector & by kind in 2009

Note 2: Chapters [3-1] to [3-4] were drawn up by YDAS-3 Directorate, while Chapter [3-5] by YDAS-6 Directorate of the Ministry of Foreign Affairs.



\_\_\_\_\_

# - 4 -

# CHAPTER F O U R

TABLES GRAPHS ANNEXES





# 4-1 Tables

# TABLE 1

Total Development Assistance Resource Flows [Years 1997-2001]

# TABLE 2

Total Development Assistance Resource Flows [Years 2002-2006]

## TABLE 3

Total Development Assistance Resource Flows [Years 2007-2009]

## TABLE 4

Bilateral Official Development Assistance (ODA) Granted by Country [Year 2009]

## TABLE 5

Distribution of Bilateral Official Development Assistance (ODA) by Sector and Kind of Aid [Year 2009]



# **TOTAL DEVELOPMENT ASSISTANCE RESOURCE FLOWS** (YEARS 1997-2001)

in MUSD

| Form of Aid   | 19     | 97           | 19     | 98                              | 98 1999 200  |              | 00     | 20           | 01     |              |
|---|--------|--------------|--------|---------------------------------|--------------|--------------|--------|--------------|--------|--------------|
|   |        |              | Reso   | Resources to Part [I] Countries |              |              |        |              |        |              |
| Bilateral<br>(ODA)                                  | 36,33  | 0,03%<br>GNP | 63,32  | 0,05%<br>GNP                    | 79,02        | 0,06%<br>GNP | 98,91  | 0,09%<br>GNP | 82,52  | 0,07%<br>GNI |
| Multilateral<br>(ODA)                               | 136,31 | 0,12%<br>GNP | 116,10 | 0,11%<br>GNP                    | 115,12       | 0,11%<br>GNP | 127,09 | 0,11%<br>GNP | 119,02 | 0,10%<br>GNI |
| TOTAL (a)   | 172,64 | 0,15%<br>GNP | 179,42 | 0,16%<br>GNP                    | 194,14       | 0,17%<br>GNP | 226,00 | 0,20%<br>GNP | 201,54 | 0,17%<br>GNI |
| Other Official Flows                                |        | 12,08        |        | 9,27                            |              | 0,79         |        | 2,52         |        | 0,00         |
| Private Flows                                       |        | 0,00         |        | 0,00                            |              | 0,00         |        | 0,00         |        | 0,00         |
| NGO Grants  |        | 0,00         |        | 0,00                            |              | 0,00         |        | 0,00         |        | 0,00         |
| TOTAL (b)   | 184,72 |              |        | 188,69                          |              |              | 228,52 |              | 201,54 |              |
|   | T      |              | Resc   | ources to F                     | Part [II] Co | untries      |        |              |        |              |
| Bilateral +<br>Multilateral<br>(OA)                 |        | 9,01         |        | 15,37                           |              | 10,82 12,38  |        | 8 8,82       |        |              |
| Other Official<br>Flows Bilateral<br>+ Multilateral |        | 6,35         |        | 1,77                            | 0,22         |              |        | 0,00         |        | 0,00         |
| TOTAL (c)   |        | 15,36        |        | 17,14                           |              | 11,04        |        | 12,38        |        | 8,82         |

#### TOTAL (b+c) 200,08 205,83 205,97 240,90 210,36

### Notes:

- ODA: Official Development Assistance to Part (I) Countries (see ANNEX [III])
   OA: Official Aid to Part (II) Countries



709,35

2.895,54

# TABLE 2

# TOTAL DEVELOPMENT ASSISTANCE RESOURCE FLOWS (YEARS 2002-2006)

in MUSD

|   |        |              |        |              |             |              |        |              |          | IUSD         |
|---|--------|--------------|--------|--------------|-------------|--------------|--------|--------------|----------|--------------|
| Form of Aid   | 2002   |              | 2003   |              | 2004        |              | 2005   |              | 2006     |              |
|   |        |              | Resour | ces to Pa    | rt [I] Cour | ntries       |        |              |          |              |
| Bilateral (ODA)                                     | 106,97 | 0,08%<br>GNI | 228,26 | 0,13%<br>GNI | 160,75      | 0,08%<br>GNI | 206,46 | 0,09%<br>GNI | 189,21   | 0,08%<br>GNI |
| Multilateral (ODA)                                  | 169,16 | 0,13%<br>GNI | 133,90 | 0,08%<br>GNI | 160,08      | 0,08%<br>GNI | 177,76 | 0,08%<br>GNI | 234,78   | 0,09%<br>GNI |
| TOTAL (a)   | 276,13 | 0,21%<br>GNI | 362,16 | 0,21%<br>GNI | 320,83      | 0,16%<br>GNI | 384,22 | 0,17%<br>GNI | 423.99   | 0,17%<br>GNI |
| Other Official<br>Flows                             |        | 0,00         |        | 0,00         |             | 3,55         |        | 0,00         |          | 8,20         |
| Private Flows                                       |        | 40,33        |        | 33,24        |             | -13,71       |        | 324,63       |          | 2453,70      |
| NGO Grants  |        | 5,54         |        | 7,53         |             | 17,13        |        | 0,50         |          | 9,65         |
| TOTAL (b)   |        | 322          |        | 402,93 327,8 |             |              | 709,35 |              | 2.895,54 |              |
|   |        |              | Resour | ces to Par   | t [II] Cour | ntries       |        |              |          |              |
| Bilateral +<br>Multilateral (OA)                    |        | 15,89        |        | 81,18        |             | 103,34       |        | 0,00         |          | 0,00         |
| Other Official<br>Flows Bilateral +<br>Multilateral |        | 0,00         | 0,00   |              | 11,17       |              |        | 0,00         |          | 0,00         |
| Private Flows                                       |        | 216,43       |        | 464,35       |             | 93,41        |        | 0,00         |          | 0,00         |
| NGO Grants  |        | 1,21         |        | 0,00         |             | 1,84         |        | 0,00         |          | 0,00         |
| TOTAL (c)   |        | 233,53       |        | 545,53       |             | 209,76       |        | 0,00         |          | 0,00         |
|   |        |              |        |              |             |              |        |              |          |              |

#### Notes

TOTAL (b+c)

• ODA: Official Development Assistance to Part (I) Countries (see ANNEX [III])

555,53

OA: Official Aid to Part (II) Countries [the countries of this category were considered as developed in 2005 and thus this aid was abolished].

948,46

537,56



# **TOTAL DEVELOPMENT ASSISTANCE RESOURCE FLOWS** (YEARS 2007-2009)

in MUSD

| Form of Aid             | 200      | 07           | 20     | 2008 2009 2010 |          | 2010         |  | 20 | 11 |  |
|-------------------------|----------|--------------|--------|----------------|----------|--------------|--|----|----|--|
|                         |          |              |        |                |          |              |  |    |    |  |
| Bilateral<br>(ODA)      | 249,19   | 0,08%<br>GNI | 312,17 | 0,09%<br>GNI   | 296,94   | 0,09%<br>GNI |  |    |    |  |
| Multilateral<br>(ODA)   | 251,63   | 0,08%<br>GNI | 390,99 | 0,12%<br>GNI   | 310,33   | 0,10%<br>GNI |  |    |    |  |
| TOTAL (a)               | 500,82   | 0,16%<br>GNI | 703,16 | 0,21%<br>GNI   | 607,27   | 0,19%<br>GNI |  |    |    |  |
|                         |          |              |        |                |          |              |  | •  |    |  |
| Other Official<br>Flows |          | 3,54         |        | 1,09           |          | 0,00         |  |    |    |  |
| Private Flows           | 2.880,36 |              | 459,8  |                | 3 241,26 |              |  |    |    |  |
| NGO Grants              |          | 6,71         |        | 1,84           |          | 1,95         |  |    |    |  |
| TOTAL (b)               |          | 2.890,61     |        | 462,76         | 243,21   |              |  |    |    |  |
|                         |          |              |        |                |          |              |  |    |    |  |
| TOTAL (a+b)             |          | 3.391,43     |        | 1.165,92       |          | 850,48       |  |    |    |  |

Notes:

GNI 2007: 308.407,94 MUSD (source: Ministry of Economy & Finance)

GNI 2008: 333.600,17 MUSD (source: Ministry of Economy & Finance)
GNI 2009: 321.595,88 MUSD (source: Ministry of Economy, Competitiveness & Marine)



# BILATERAL OFFICIAL DEVELOPMENT ASSISTANCE (ODA) GRANTED BY COUNTRY

(YEAR 2009)

| GEOGRAPHICAL REGION / COUNTRY     | MUSD   |
|-----------------------------------|--------|
| I. EUROPE, TOTAL                  | 123,24 |
| ALBANIA                           | 54,99  |
| BELARUS                           | 0,14   |
| BOSNIA-HERZEGOVINA                | 3,36   |
| CROATIA                           | 0,34   |
| KOSOVO                            | 32,76  |
| FYROM                             | 1,97   |
| MOLDOVA                           | 1,80   |
| MONTENEGRO                        | 0,60   |
| SERBIA                            | 2,58   |
| TURKEY                            | 6,47   |
| UKRAINE                           | 3,99   |
| STATES OF EX-YUGOSLAVIA UNSPECIF. | 0,00   |
| EUROPE, REGIONAL                  | 14,24  |
|                                   |        |
| II. AFRICA, TOTAL                 | 46,40  |
| II.A. NORTH OF SAHARA, TOTAL      | 19,57  |
| ALGERIA                           | 0,13   |
| EGYPT                             | 14,30  |
| LIBYA                             | 0,66   |
| MOROCCO                           | 0,28   |
| TUNISIA                           | 0,17   |
| NORTH OF SAHARA, REGIONAL         | 4,03   |
| II.B. SOUTH OF SAHARA, TOTAL      | 23,87  |
| ANGOLA                            | 0,02   |
| BENIN                             | 0,00   |
| BOTSWANA                          | 0,00   |
| BURKINA FASO                      | 0,07   |
| BURUNDI                           | 0,07   |
| CAMEROON                          | 0,27   |
| CAPE VERDE                        | 0,00   |
| CENTRAL AFRICAN REP.              | 0,00   |
| CHAD                              | 1,55   |
| COMOROS                           | 0,00   |
| CONGO, DEM. REP.                  | 2,03   |
| CONGO, REP.                       | 0,63   |
| COTE D'IVOIRE                     | 0,15   |
| DJIBOUTI                          | 0,53   |
| EQUATORIAL GUINEA                 | 0,00   |
| ERITREA                           | 0,01   |
| FTHIOPIA                          | 2.23   |

**JAMAICA** 



0,00

**GABON** 0,00 0,02 **GAMBIA GHANA** 0,12 0,01 **GUINEA GUINEA-BISSAU** 0,01 **KENYA** 0,94 0,00 **LESOTHO** 0,03 LIBERIA **MADAGASCAR** 0,11 MALAWI 0,03 0,01 MALI **MAURITANIA** 0,03 **MAURITIUS** 0,00 MAYOTTE 0,00 **MOZAMBIQUE** 0,06 **NAMIBIA** 0,02 NIGER 0,05 **NIGERIA** 1,92 **RWANDA** 0,04 0,00 ST.HELENA SAO TOME & PRINCIPE 0,03 **SENEGAL** 0,18 0,00 **SEYCHELLES** SIERRA LEONE 0,22 **SOMALIA** 0,48 **SOUTH AFRICA** 1,02 SUDAN 2,19 **SWAZILAND** 0,00 0,06 **TANZANIA** 0,01 **TOGO UGANDA** 0,22 **ZAMBIA** 0,10 **ZIMBABWE** 0,46 7,94 SOUTH OF SAHARA, REGIONAL **II.C. AFRICA, REGIONAL** 2,96 **III. AMERICA, TOTAL** 3,72 **III.A. NORTH & CENTRAL, TOTAL** 0,78 **ANGUILLA** 0,00 0,06 **ANTIGUA & BARBUDA** 0,00 BARBADOS **BELIZE** 0,00 0,02 **COSTA RICA CUBA** 0,05 0,00 **DOMINICA DOMINICAN REPUBLIC** 0,02 **EL SALVADOR** 0,01 **GRENADA** 0,00 **GUATEMALA** 0,07 HAITI 0,05 **HONDURAS** 0,01



\_\_\_\_\_\_

| MEXICO  | 0,20  |
|---|---|
| MONTSERRAT  | 0,01  |
| NICARAGUA   | 0,00  |
| PANAMA  | 0,02  |
| ST.KITTS-NEVIS  | 0,00  |
| ST.LUCIA  | 0,00  |
| ST.VINCENT & GRENADINES   | 0,00  |
| TRINIDAD & TOBAGO   | 0,01  |
| WEST INDIES, REGIONAL   | 0,00  |
| N. & C. AMERICA, REGIONAL   | 0,25  |
| III.B. SOUTH, TOTAL   | 2,36  |
| ARGENTINA   | 0,61  |
| BOLIVIA   | 0,01  |
| BRAZIL  | 0,51  |
| CHILE   | 0,17  |
| COLOMBIA  | 0,08  |
| ECUADOR   | 0,00  |
| GUYANA  | 0,00  |
| PARAGUAY  | 0,00  |
| PERU  | 0,13  |
| SURINAME  | 0,00  |
| URUGUAY   | 0,07  |
| VENEZUELA   | 0,15  |
| SOUTH AMERICA, REGIONAL   | 0,63  |
| III.C. AMERICA, REGIONAL  | 0,58  |
| ,   | · ·   |
|   |   |
| IV. ASIA, TOTAL   | 63,31   |
| IV. ASIA, TOTAL IV.A. MIDDLE EAST, TOTAL  | 63,31<br>27,93  |
| ·   |   |
| IV.A. MIDDLE EAST, TOTAL  | 27,93   |
| IV.A. MIDDLE EAST, TOTAL IRAN   | 27,93<br>0,79   |
| IV.A. MIDDLE EAST, TOTAL IRAN IRAQ  | 27,93<br>0,79<br>2,08   |
| IV.A. MIDDLE EAST, TOTAL IRAN IRAQ JORDAN   | 27,93<br>0,79<br>2,08<br>4,47   |
| IV.A. MIDDLE EAST, TOTAL IRAN IRAQ JORDAN LEBANON   | 27,93<br>0,79<br>2,08<br>4,47<br>2,86   |
| IV.A. MIDDLE EAST, TOTAL  IRAN  IRAQ  JORDAN  LEBANON  OMAN   | 27,93<br>0,79<br>2,08<br>4,47<br>2,86<br>0,02   |
| IV.A. MIDDLE EAST, TOTAL  IRAN  IRAQ  JORDAN  LEBANON  OMAN  PALESTINIAN ADMIN. AREAS   | 27,93<br>0,79<br>2,08<br>4,47<br>2,86<br>0,02<br>10,72  |
| IV.A. MIDDLE EAST, TOTAL IRAN IRAQ JORDAN LEBANON OMAN PALESTINIAN ADMIN. AREAS SYRIA   | 27,93<br>0,79<br>2,08<br>4,47<br>2,86<br>0,02<br>10,72<br>5,58  |
| IV.A. MIDDLE EAST, TOTAL IRAN IRAQ JORDAN LEBANON OMAN PALESTINIAN ADMIN. AREAS SYRIA YEMEN   | 27,93<br>0,79<br>2,08<br>4,47<br>2,86<br>0,02<br>10,72<br>5,58<br>0,23  |
| IV.A. MIDDLE EAST, TOTAL  IRAN  IRAQ  JORDAN  LEBANON  OMAN  PALESTINIAN ADMIN. AREAS  SYRIA  YEMEN  MIDDLE EAST, REGIONAL  | 27,93<br>0,79<br>2,08<br>4,47<br>2,86<br>0,02<br>10,72<br>5,58<br>0,23<br>1,18                                    |
| IV.A. MIDDLE EAST, TOTAL IRAN IRAQ JORDAN LEBANON OMAN PALESTINIAN ADMIN. AREAS SYRIA YEMEN MIDDLE EAST, REGIONAL IV.B. SOUTH & CENTR. ASIA, TOTAL  | 27,93 0,79 2,08 4,47 2,86 0,02 10,72 5,58 0,23 1,18 29,06   |
| IV.A. MIDDLE EAST, TOTAL  IRAN  IRAQ  JORDAN  LEBANON  OMAN  PALESTINIAN ADMIN. AREAS  SYRIA  YEMEN  MIDDLE EAST, REGIONAL  IV.B. SOUTH & CENTR. ASIA, TOTAL  AFGHANISTAN   | 27,93 0,79 2,08 4,47 2,86 0,02 10,72 5,58 0,23 1,18 29,06 17,97   |
| IV.A. MIDDLE EAST, TOTAL  IRAN  IRAQ  JORDAN  LEBANON  OMAN  PALESTINIAN ADMIN. AREAS  SYRIA  YEMEN  MIDDLE EAST, REGIONAL  IV.B. SOUTH & CENTR. ASIA, TOTAL  AFGHANISTAN  ARMENIA  | 27,93 0,79 2,08 4,47 2,86 0,02 10,72 5,58 0,23 1,18 29,06 17,97 2,91 0,16 0,21                                    |
| IV.A. MIDDLE EAST, TOTAL IRAN IRAQ JORDAN LEBANON OMAN PALESTINIAN ADMIN. AREAS SYRIA YEMEN MIDDLE EAST, REGIONAL IV.B. SOUTH & CENTR. ASIA, TOTAL AFGHANISTAN ARMENIA AZERBAIJAN   | 27,93 0,79 2,08 4,47 2,86 0,02 10,72 5,58 0,23 1,18 29,06 17,97 2,91 0,16   |
| IV.A. MIDDLE EAST, TOTAL  IRAN  IRAQ  JORDAN  LEBANON  OMAN  PALESTINIAN ADMIN. AREAS  SYRIA  YEMEN  MIDDLE EAST, REGIONAL  IV.B. SOUTH & CENTR. ASIA, TOTAL  AFGHANISTAN  ARMENIA  AZERBAIJAN  BANGLADESH  | 27,93 0,79 2,08 4,47 2,86 0,02 10,72 5,58 0,23 1,18 29,06 17,97 2,91 0,16 0,21 0,00 3,71                          |
| IV.A. MIDDLE EAST, TOTAL  IRAN  IRAQ  JORDAN  LEBANON  OMAN  PALESTINIAN ADMIN. AREAS  SYRIA  YEMEN  MIDDLE EAST, REGIONAL  IV.B. SOUTH & CENTR. ASIA, TOTAL  AFGHANISTAN  ARMENIA  AZERBAIJAN  BANGLADESH  BHUTAN  GEORGIA  INDIA  | 27,93 0,79 2,08 4,47 2,86 0,02 10,72 5,58 0,23 1,18 29,06 17,97 2,91 0,16 0,21 0,00 3,71 0,16                     |
| IV.A. MIDDLE EAST, TOTAL  IRAN  IRAQ  JORDAN  LEBANON  OMAN  PALESTINIAN ADMIN. AREAS  SYRIA  YEMEN  MIDDLE EAST, REGIONAL  IV.B. SOUTH & CENTR. ASIA, TOTAL  AFGHANISTAN  ARMENIA  AZERBAIJAN  BANGLADESH  BHUTAN  GEORGIA  INDIA  KAZAKHSTAN  | 27,93   |
| IV.A. MIDDLE EAST, TOTAL  IRAN  IRAQ  JORDAN  LEBANON  OMAN  PALESTINIAN ADMIN. AREAS  SYRIA  YEMEN  MIDDLE EAST, REGIONAL  IV.B. SOUTH & CENTR. ASIA, TOTAL  AFGHANISTAN  ARMENIA  AZERBAIJAN  BANGLADESH  BHUTAN  GEORGIA  INDIA  | 27,93   |
| IV.A. MIDDLE EAST, TOTAL  IRAN  IRAQ  JORDAN  LEBANON  OMAN  PALESTINIAN ADMIN. AREAS  SYRIA  YEMEN  MIDDLE EAST, REGIONAL  IV.B. SOUTH & CENTR. ASIA, TOTAL  AFGHANISTAN  ARMENIA  AZERBAIJAN  BANGLADESH  BHUTAN  GEORGIA  INDIA  KAZAKHSTAN  | 27,93 0,79 2,08 4,47 2,86 0,02 10,72 5,58 0,23 1,18 29,06 17,97 2,91 0,16 0,21 0,00 3,71 0,16 0,43 0,43 0,14 0,02 |
| IV.A. MIDDLE EAST, TOTAL  IRAN  IRAQ  JORDAN  LEBANON  OMAN  PALESTINIAN ADMIN. AREAS  SYRIA  YEMEN  MIDDLE EAST, REGIONAL  IV.B. SOUTH & CENTR. ASIA, TOTAL  AFGHANISTAN  ARMENIA  AZERBAIJAN  BANGLADESH  BHUTAN  GEORGIA  INDIA  KAZAKHSTAN  KYRGYZ REP.  MALDIVES  MYANMAR (BURMA)        | 27,93   |
| IV.A. MIDDLE EAST, TOTAL  IRAN  IRAQ  JORDAN  LEBANON  OMAN  PALESTINIAN ADMIN. AREAS  SYRIA  YEMEN  MIDDLE EAST, REGIONAL  IV.B. SOUTH & CENTR. ASIA, TOTAL  AFGHANISTAN  ARMENIA  AZERBAIJAN  BANGLADESH  BHUTAN  GEORGIA  INDIA  KAZAKHSTAN  KYRGYZ REP.  MALDIVES  MYANMAR (BURMA)  NEPAL | 27,93   |
| IV.A. MIDDLE EAST, TOTAL  IRAN  IRAQ  JORDAN  LEBANON  OMAN  PALESTINIAN ADMIN. AREAS  SYRIA  YEMEN  MIDDLE EAST, REGIONAL  IV.B. SOUTH & CENTR. ASIA, TOTAL  AFGHANISTAN  ARMENIA  AZERBAIJAN  BANGLADESH  BHUTAN  GEORGIA  INDIA  KAZAKHSTAN  KYRGYZ REP.  MALDIVES  MYANMAR (BURMA)        | 27,93   |



| TAJIKISTAN                     | 0,01   |
|--------------------------------|--------|
| TURKMENISTAN                   | 0,00   |
| UZBEKISTAN                     | 0,39   |
| CENTRAL ASIA, REGIONAL         | 0,17   |
| SOUTH ASIA, REGIONAL           | 1,44   |
| SOUTH & CENTRAL ASIA, REGIONAL | 0,12   |
| IV.C. FAR EAST, TOTAL          | 2,68   |
| CAMBODIA                       | 0,02   |
| CHINA                          | 0,79   |
| INDONESIA                      | 0,08   |
| KOREA, DEM.                    | 0,12   |
| LAOS                           | 0,00   |
| MALAYSIA                       | 0,00   |
| MONGOLIA                       | 0,01   |
| PHILIPPINES                    | 0,20   |
| THAILAND                       | 0,10   |
| TIMOR-LESTE                    | 0,00   |
| VIET NAM                       | 0,27   |
| FAR EAST ASIA, REGIONAL        | 1,09   |
| IV.D. ASIA, REGIONAL           | 3,64   |
|                                |        |
| V. OCEANIA, TOTAL              | 0,63   |
| COOK ISLANDS                   | 0,00   |
| FIJI                           | 0,00   |
| KIRIBATI                       | 0,00   |
| MARSHALL ISLANDS               | 0,00   |
| MICRONESIA, FED. STS.          | 0,00   |
| NAURU                          | 0,00   |
| NIUE                           | 0,00   |
| PALAU                          | 0,00   |
| PAPUA NEW GUINEA               | 0,00   |
| SAMOA                          | 0,00   |
| SOLOMON ISLANDS                | 0,00   |
| TOKELAU                        | 0,00   |
| TONGA                          | 0,00   |
| TUVALU                         | 0,00   |
| VANUATU                        | 0,00   |
| WALLIS & FUTUNA                | 0,00   |
| OCEANIA, REGIONAL              | 0,63   |
| VI. BILAT. UNALLOCATED         | 59,64  |
| VII. BILATERAL, TOTAL          | 296,94 |



# DISTRIBUTION OF BILATERAL OFFICIAL DEVELOPMENT ASSISTANCE (ODA) BY SECTOR AND KIND OF AID

(YEAR 2009)

|  |                | in MUSD             |                  |           |                               |        |
|--|----------------|---------------------|------------------|-----------|-------------------------------|--------|
| SECTOR / KIND of aid   | Sector<br>code | Investment projects | Programme<br>Aid | Other Aid | Technical<br>Co-<br>operation | Total  |
| SOCIAL INFRASTRUCTURE<br>& SERVICES<br>(110+120+130+140+150+160) | 100            | 2,87                | 16,40            |           | 167,27                        | 186,54 |
| EDUCATION  | 110            | 0,76                | 6,49             |           | 88,86                         | 96,11  |
| - Education, level unspecified                                   | 111            | 0,76                | 5,00             |           | 3,08                          | 8,84   |
| - Basic education  | 112            |                     | 0,10             |           | 7,68                          | 7,78   |
| - Secondary education  | 113            |                     | 1,39             |           | 8,01                          | 9,40   |
| - Post-secondary education                                       | 114            |                     |                  |           | 70,09                         | 70,09  |
| HEALTH   | 120            | 0,64                | 4,10             |           | 8,87                          | 13,61  |
| - Health, general  | 121            | 0,03                | 0,84             |           | 5,36                          | 6,23   |
| - Basic health   | 122            | 0,61                | 3,26             |           | 3,51                          | 7,38   |
| POPULATION POLICIES  & REPRODUCTIVE HEALTH                       | 130            |                     |                  |           | 7,85                          | 7,85   |
| WATER SUPPLY<br>& SANITATION                                     | 140            | 1,20                | 1,59             |           | 0,20                          | 2,99   |
| GOVERNMENT<br>& CIVIL SOCIETY                                    | 150            |                     | 2,97             |           | 44,50                         | 47,47  |
| - Government<br>& civil society - general                        | 151            |                     | 2,89             |           | 1,22                          | 4,11   |
| - Conflict, peace & security                                     | 152            |                     | 0,08             |           | 43,28                         | 43,36  |
| OTHER SOCIAL INFRASTRUCTURE & SERVICES                           | 160            | 0,27                | 1,25             |           | 16,99                         | 18,51  |
| ECONOMIC INFRASTRUCTURE<br>& SERVICES (210 έως 250)              | 200            | 7,90                | 0,43             |           | 4,81                          | 13,14  |
| TRANSPORT & STORAGE  | 210            | 6,65                | 0,14             |           | 0,16                          | 6,95   |
| COMMUNICATIONS   | 220            |                     | 0,01             |           | 0,26                          | 0,27   |
| ENERGY   | 230            | 1,25                |                  |           | 1,59                          | 2,84   |
| BANKING<br>& FINANCIAL SERVICES                                  | 240            |                     |                  |           | 2,33                          | 2,33   |
| BUSINESS<br>& OTHER SERVICES                                     | 250            |                     | 0,28             |           | 0,47                          | 0,75   |



| SECTOR / KIND of aid  | Sector code | Investment projects                     | Programme<br>Aid                        | Other Aid | Technical<br>Co-<br>operation           | Total  |
|---|-------------|---|---|-----------|---|--------|
| PRODUCTION SECTORS  |             |   |   |           |   |        |
| (310+320+331+332) AGRICULTURE, FORESTRY                         | 300         | 0,49                                    | 1,92                                    | 0,00      | 2,56                                    | 4,97   |
| & FISHING   | 310         | 0,49                                    | 1,21                                    | 0,00      | 2,12                                    | 3,82   |
| - Agriculture   | 311         | 0,49                                    | 1,21                                    |           | 2,12                                    | 3,82   |
| - Forestry  | 312         |   |   |           |   | 0,00   |
| - Fishing   | 313         |   |   |           | 0,00                                    | 0,00   |
| INDUSTRY, MINING<br>& CONSTRUCTION                              | 320         | 0,00                                    | 0,00                                    | 0,00      | 0,21                                    | 0,21   |
| - Industry  | 321         |   |   |           | 0,21                                    | 0,21   |
| - Mineral resources & mining                                    | 322         |   |   |           |   | 0,00   |
| - Construction  | 323         |   |   |           |   | 0,00   |
| TRADE POLICIES & REGULATIONS                                    | 331         |   | 0,71                                    |           |   | 0,71   |
| TOURISM   | 332         |   | -,                                      |           | 0,23                                    | 0,23   |
| MULTISECTOR / CROSS-CUTTING (410+430)                           | 400         | 0,03                                    | 2,07                                    | 0,00      | 14,59                                   | 16,69  |
| General environmental protection                                | 410         |   | 1,13                                    |           | 3,05                                    | 4,18   |
| Other multisector   | 430         | 0,03                                    | 0,94                                    |           | 11,54                                   | 12,51  |
| TOTAL SECTOR ALLOCABLE (100+200+300+400)                        | 450         | 11,29                                   | 20.82                                   | 0,00      | 189,23                                  | 221,34 |
| COMMODITY AID & GENERAL<br>PROGRAMME ASSISTANCE<br>(510 to 530) | 500         | ,,,,,,,,,,,,,,,,,,,,,,,,,,,,,,,,,,,,,,, | 2,79                                    | 0,00      | ,,,,,,,,,,,,,,,,,,,,,,,,,,,,,,,,,,,,,,, | 2,79   |
| GENERAL BUDGET SUPPORT  | 510         | /////////////////////////////////////// | 2,79                                    | -,        | /////////////////////////////////////// | 2,79   |
| DEVELOPMENTAL FOOD AID/FOOD SECURITY ASSISTANCE                 | 520         | /////////////////////////////////////// | /////////////////////////////////////// | 0,00      | /////////////////////////////////////// | 0,00   |
| OTHER COMMODITY ASSISTANCE                                      | 530         | /////////////////////////////////////// |   |           | /////////////////////////////////////// | 0,00   |
| ACTION RELATING TO DEBT   | 600         | /////////////////////////////////////// | /////////////////////////////////////// |           | /////////////////////////////////////// | 0,00   |
| HUMANITARIAN AID<br>(720+730+740)                               | 700         | /////////////////////////////////////// | /////////////////////////////////////// | 15,24     | /////////////////////////////////////// | 15,24  |
| EMERGENCY RESPONSE  | 720         | /////////////////////////////////////// | /////////////////////////////////////// | 15,16     | /////////////////////////////////////// | 15,16  |
| RECONSTRUCTION RELIEF & REHABILITATION                          | 730         | /////////////////////////////////////// | /////////////////////////////////////// |           | /////////////////////////////////////// | 0,00   |
| DISASTER PREVENTION AND   | 740         |   |   | 0.00      |   |        |
| PREPAREDNESS  ADMINISTRATIVE COSTS                              | 910         | /////////////////////////////////////// | /////////////////////////////////////// | 23,36     | /////////////////////////////////////// | 0,08   |
| SUPPORT TO NGOs   | 920         | /////////////////////////////////////// | /////////////////////////////////////// | 0.07      | /////////////////////////////////////// | 0,07   |
| REFUGEES IN DONOR COUNTRIES                                     | 930         | /////////////////////////////////////// | /////////////////////////////////////// | 24,85     | /////////////////////////////////////// | 24,85  |
| UNALLOCATED/UNSPECIFIED   | 998         | /////////////////////////////////////// | /////////////////////////////////////// | 9,28      | 0,01                                    | 9,29   |
| TOTAL BILATERAL ODA<br>(450+500+600+700+910+920+930+<br>998)    | 1000        | 11,29                                   | 23,61                                   | 72,80     | 189,24                                  | 296,94 |



# 4-2 Graphs

## **GRAPH A**

Total net disbursements of Bilateral Official Development Assistance (ODA) as percentage of GNP [years 1995-2000] and GNI [years 2001-2009] [Years 1995-2009]

## **GRAPH B**

Total net disbursements of Bilateral and Multilateral Official Development Assistance (ODA) as percentage of GNP [years 1995-2000] and GNI [years 2001-2009] [Years 1995-2009]

### GRAPH C

Bilateral Official Development Assistance Granted by Geographical Region [Year 2009]

## **GRAPH D**

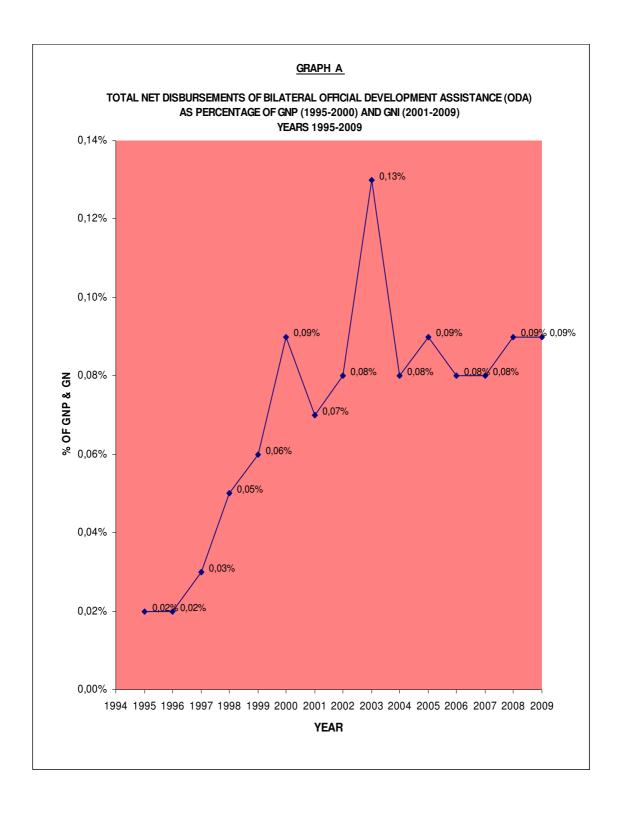
Percentage allocation of Bilateral Official Development Assistance (ODA) by Kind of Aid [Year 2009]

# **GRAPH E**

Percentage allocation of Bilateral Official Development Assistance (ODA) by Sector of Aid [Year 2009]

Note: Chapter [4-2] was drawn up by YDAS-3 Directorate of the Ministry of Foreign Affairs.

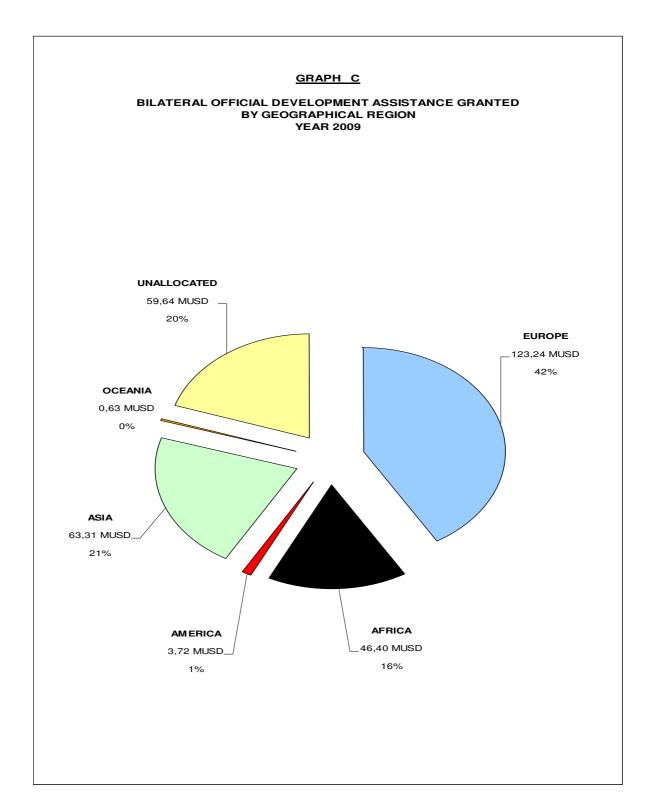




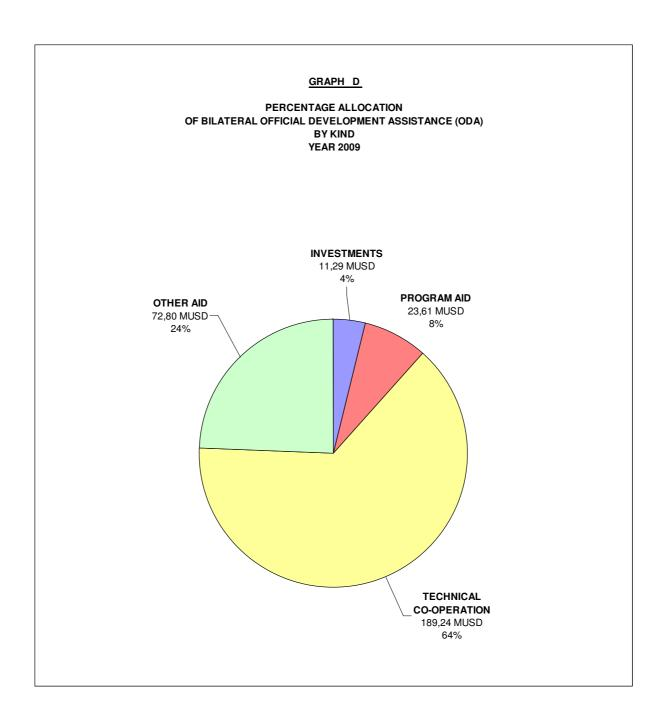


**GRAPH B** TOTAL NET DISBURSEMENTS OF BILATERAL & MULTILATERAL OFFICIAL DEVELOPMENT ASSISTANCE (ODA) AS PERCENTAGE OF GNP (1995-2000) AND GNI (2001-2009) YEARS 1995-2009 0,22% 0,21% 0,21% 0,21% 0,20% 0,20% 0 19% 0,18% OF GNP & GN 0,16% 0,17% 0,17% 0,17% 0,17% 0,16% 0,16% 0,14% 0,13% 0,12% 0,10% 1994 1995 1996 1997 1998 1999 2000 2001 2002 2003 2004 2005 2006 2007 2008 2009 YEAR









#### **TECHNICAL CO-OPERATION**

Provision of resources where the main aim is to augment the stock of human intellectual capital, i.e. the level of knowledge, skills, technical know-how or productive aptitudes of the population of developing countries.

# **PROGRAMME AID**

Contributions to carry out wide-ranging development plans in defined sectors.

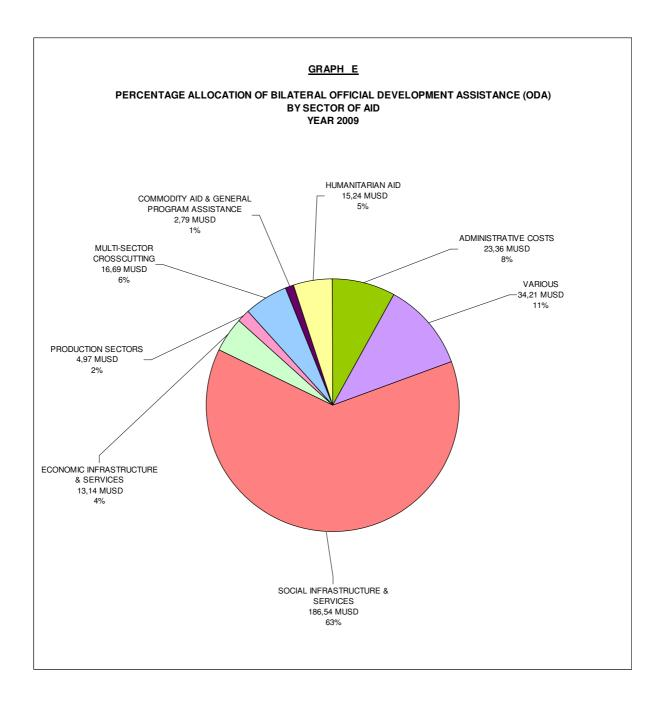
INVESTMENT PROJECTS

a) schemes to increase and/or improve the recipient's stock of physical capital and

b) financing the supply of goods and services in support of such schemes.

OTHER RESOURCE PROVISION
Commodities for direct consumption or use (aid in kind) like food aid, emergency assistance, emergency – humanitarian (food, medical supplies, blankets, etc). Amounts that at the time of reporting, it is impossible to estimate the form of aid.







# 4-3 Annexes

ANNEX I

Administrative Organigramme of the Greek Development Co-operation

<u>ANNEX II</u>

HELLENIC AID Personnel (Dec. 2009)

ANNEX III

**ODA Recipient Countries** 

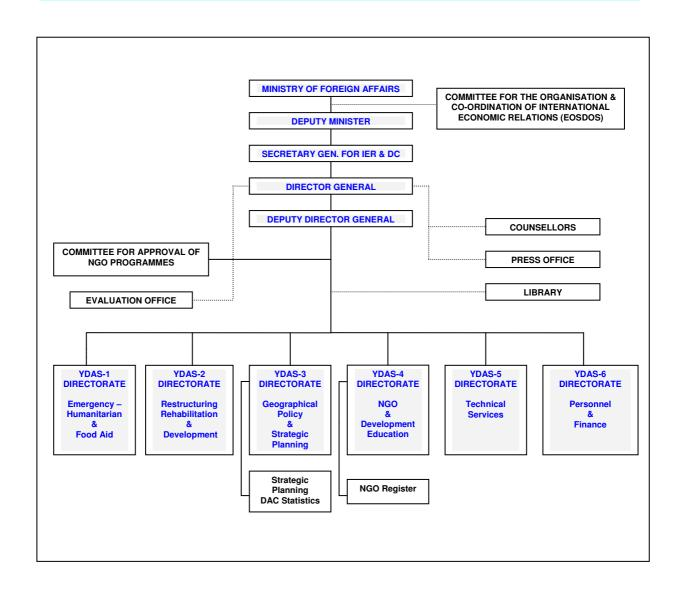
ANNEX IV

Classification of DAC Members according to ODA flows and ODA/GNI ratio (Year 2009)



### Annex I

## ADMINISTRATIVE ORGANIGRAMME OF THE GREEK DEVELOPMENT CO-OPERATION





# Annex II

# **HELLENIC AID Personnel** (Dec. 2009)

### **HELLENIC AID GENERAL DIRECTORS' OFFICE**

| KARAFOTIAS Merkourios  | Minister Plenipotentiary A' | General Director of HELLENIC AID |
|------------------------|-----------------------------|----------------------------------|
| ZORBALA Hellen         | Minister Plenipotentiary B' | Deputy General Director          |
| DOHTSIS Dimitrios      | Second Secretary of Embassy |                                  |
| STAMOU Maria           | Administrative Secretary C' | Secretary                        |
| TRIANTAFILLOU Nikolaos | Prefect                     | Clearing                         |

# YDAS- 1 DIRECTORATE Emergency Humanitarian & Food Aid

| MATSOUKAS Thomas  | First Secretary of Embassy                       | Acting Director  |
|-------------------|--|--|
| DOUMA Dimitra     | Expert Counsellor B'                             | European & international issues,<br>humanitarian & food aid, supervision<br>of development assistance projects |
| KLINT Loukianos   | Secretary for Economic and Commercial Affairs C' | European & international issues,<br>humanitarian & food aid, supervision<br>of development assistance projects |
| MELAHRINOU Athina | Administrative Assistant E'                      | European & international issues,<br>humanitarian & food aid, supervision<br>of development assistance projects |

# YDAS- 2 DIRECTORATE Restructuring, Rehabilitation & Development

| MILINGOS Stamatis    | Minister Counsellor A´                           | Director  |
|----------------------|--|---|
| SIAFLA Ifigenia      | Expert Counsellor A'                             | Evaluation, supervision, co-ordination of development assistance projects |
| CHARMANIDES Hercules | Expert Counsellor A´                             | Evaluation, supervision, co-ordination of development assistance projects |
| POUGOUNIA Sofia      | Secretary for Economic and Commercial Affairs B' | Evaluation, supervision, co-ordination of development assistance projects |
| DIMIZA Eleni         | Attaché for Economic and Commercial Affairs      | Evaluation, supervision, co-ordination of development assistance projects |
| TSOLAKIS Labros      | Special Administrator                            |   |

# YDAS- 3 DIRECTORATE Geographical Policy and Strategic Planning

| DIAMANTOPOULOU Maria   | First Counsellor of Embassy | Director        |
|------------------------|-----------------------------|-----------------|
| TASSIOPOULOS Grigorios | First Secretary of Embassy  | Deputy Director |



| KAKLAMANOU Telesilla | Minister Counsellor A'                        | DAC issues,                        |
|----------------------|---|------------------------------------|
|                      |   | DAC Working parties                |
| SIGALAS Periklis     | Expert Counsellor A'                          | Statistical system, WP-STAT        |
|                      |   | (DAC/OECD), Annual Report of       |
|                      |   | Development Co-op. & Assistance    |
| RETALIS Michael      | Expert Counsellor B'                          | M. East countries, Asia, Maghreb,  |
|                      |   | Latin America, immigration, asylum |
| TSITSANI Rhea        | Secretary for Economic and Commercial Affairs | DAC issues,                        |
|                      | A'  | DAC Working parties                |
| TSOUNAKOU Ekaterini  | Secretary for Economic and Commercial Affairs | W. Balkans, NIS & CEEC,            |
|                      | C'  | environment, health, energy        |
| ZACHARIADIS Ilias    | Administrative Assistant B'                   | ACP countries, Euro-African        |
|                      |   | cooperation, Trade & development   |

# YDAS- 4 DIRECTORATE NGOs, Development Education and Evaluation

| TOGIA Alexandra    |   | Director        |  |
|--------------------|---|-----------------|--|
| DOHTSIS Dimitrios  | Second Secretary of Embassy                       | Deputy Director |  |
| SARRI Aggeliki     | Counsellor for Economic and Commercial Affairs A' | Scholarships    |  |
| PANTAZI Theofani   | Secretary for Economic and Commercial Affairs C'  | Scholarships    |  |
| KOUMOUTSAKOU Maria | Secretary for Economic and Commercial Affairs C'  | Scholarships    |  |

# YDAS- 5 DIRECTORATE Technical Services

| DOUVOU Dorothea                  | Minister Plenipotentiary A' | Director              |
|----------------------------------|-----------------------------|-----------------------|
| ECONOMOU Konstantinos            | Expert Counsellor A'        | Technical supervision |
| KONSTANTINIDOU<br>Loukia - Maria | Administrative Secretary A' | Secretary             |

# YDAS- 6 DIRECTORATE Administrative and Economic Services

| KORKA Anna              | First Counsellor of Embassy                       | Director                |  |
|-------------------------|---|-------------------------|--|
| MERMIGIS Georgios       | Counsellor for Economic and Commercial Affairs A' | Supervision of projects |  |
| MANOUSOU Alexia         | Secretary for Economic and Commercial Affairs B   | Supervision of projects |  |
| MAKRYPIDI Elena         | Secretary for Economic and Commercial Affairs C   | Supervision of projects |  |
| LIAKOPOULOU Andronike   | Secretary for Economic and Commercial Affairs C   | Supervision of projects |  |
| LAPARIDOU Nefeli        | Attaché for Economic and Commercial Affairs       | Supervision of projects |  |
| DIDASKALOU Constantinos | Administrative Secretary A'                       | Supervision of projects |  |



# **HELLENIC AID Archives**

| ZAFEIRI Ekaterini               | Administrative Assistant C' | Archives |
|---------------------------------|-----------------------------|----------|
| KONSTANTINIDI Chrisoula         | Administrative Assistant E' | Archives |
| RAMMOGIANNOPOULOU<br>Kyriakoula | Administrative Secretary D´ | Archives |

# PORTER'S LODGE

| PAPAKONSTANTINOU<br>Maria-Eleni | Prefect | Reception |
|---------------------------------|---------|-----------|
| ARVANITIS Evripidis             | Prefect | Reception |
| LALAGIANNI Eleni                | Prefect | Reception |



# Annex III Source: OECD/DAC

DAC List of ODA Recipients (DAC/OECD Table effective for reporting on 2008, 2009 and 2010 flows)

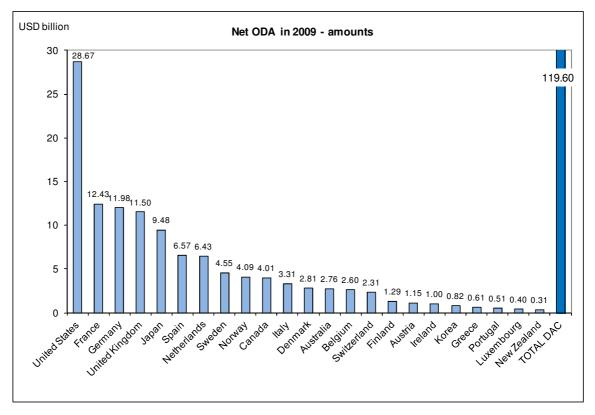
| Least Developed Countries (LDCs)  | Other Low Income Countries  per capita GNI  < \$ 935  in 2007  | Lower Middle Income Countries<br>and territories<br>per capita GNI<br>\$ 936 – \$ 3.705<br>in 2007   | Upper Middle Income Countries<br>and Territories<br>per capita GNI<br>\$ 3.706 – \$ 11.455<br>in 2007   |
|---|--|--|---|
| Afghanistan Angola Bangladesh Benin Bhutan Burkina Faso Burundi Cambodia Central African Rep. Chad Comoros Congo, Dem. Rep. Djibouti Equatorial Guinea Eritrea Ethiopia Gambia Guinea-Bissau Haiti Kiribati Laos Lesotho Liberia Madagascar Malawi Maldives Mali Mauritania Mozambique Myanmar Nepal Niger Rwanda Samoa Sao Tome & Principe Senegal Sierra Leone Solomon Islands Somalia Sudan Tanzania Timor-Leste Togo Tuvalu Uganda Vanuatu Yemen Zambia | Cote d'Ivoire Ghana Kenya Korea, Dem. Rep. Kyrgyz Republic Nigeria Pakistan Papua New Guinea Tajikistan Uzbekistan Viet Nam Zimbabwe | Albania Algeria Armenia Azerbaijan Bolivia Bosnia-Herzegovina Cameroon Cape Verde China Colombia Congo, Rep. Dominican Republic Ecuador Egypt El Salvador Former Yugoslav Republic of Macedonia Georgia Guatemala Guiana Honduras India Indonesia Iran Iraq Jordan Kosovo* Marshal Islands Micronesia, Fed. States Moldova Mongolia Morocco Namibia Nicaragua Niue Palestinian Adm. Areas Paraguay Peru Philippines Sri Lanka Swaziland Syria Thailand Tokelau Toga Tunisia Turkmenistan Ukraine Wallis & Futuna | Anguilla Antigua and Barbuda Argentina Barbados Belarus Belize Botswana Brazil Chile Cook Islands Costa Rica Croatia Cuba Dominica Fiji Gabon Grenada Jamaica Kazakhstan Lebanon Libya Malaysia Mauritius Mayotte Mexico Montenegro Montserrat Nauru Oman Palau Panama Serbia Seychelles South Africa St. Helena St. Kitts-Nevis St. Lucia St. Vincent & Grenadines Suriname Trinidad and Tobago Turkey Uruguay Venezuela |

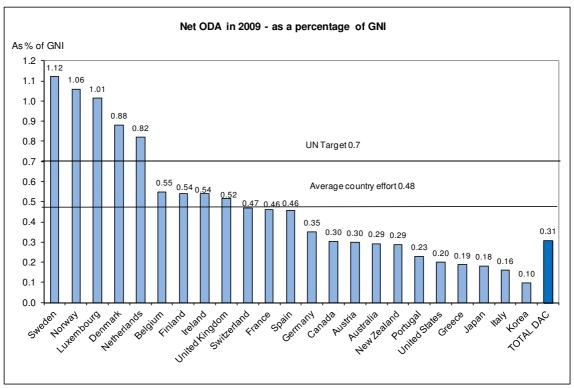
<sup>\*</sup> This does not imply any legal position of the OECD regarding Kosovo's status



### Annex IV Source: OECD/DAC

#### NET OFFICIAL DEVELOPMENT ASSISTANCE IN 2009









HELLENIC REPUBLIC MINISTRY OF FOREIGN AFFAIRS HELLENIC AID



11 Vassilissis Sophias ave. GR-106 71 Athens **GREECE** 

tel.: ++210-368-3570 fax: ++210-368-3794 E-mail: hellenicaid@mfa.gr

Websites: www.mfa.gr, www.hellenicaid.gr

**Annual Report** of the Greek Bilateral and Multilateral Official Development Co-operation and Assistance Year 2009

Editing: HELLENIC AID

YDAS-3 Directorate for Geographical Policy & Strategic Planning

Photographs: Some photographs have been provided courtesy of the respective implementing Agencies,

while others come from the archives of HELLENIC AID

Front cover: A snapshot from the inauguration (October 2009) of a modern fully equipped Nursery School

"Alexander the Great" covering an area of 130 m2 that daily accommodates some 80 infants of the wider region of Siwa, Matruh Prefecture, Egypt. Implementing agencies were the Ministry of Foreign Affairs of Greece and "HEDA - Humanitarian and Eurocultural Development Association"

(NGO)

Translation: Periklis Sigalas (YDAS-3), Maria Koumoutsakou (YDAS-4), Athina Melachroinou (YDAS-1),

Hercules Charmanides (YDAS-2)

Production: Athens, October 2010.